Solar Capital Ltd. Form 497 November 08, 2012 **Table of Contents**

The information in this preliminary prospectus supplement is not complete and may be changed. A registration statement relating to these securities has been filed with and declared effective by the Securities and Exchange Commission. This preliminary prospectus supplement and the accompanying prospectus is not an offer to sell these securities and it is not soliciting an offer to buy these securities in any jurisdiction where the offer or sale is not permitted.

Filed pursuant to Rule 497 Registration No. 333-172968

Subject to Completion

Preliminary Prospectus Supplement dated November 8, 2012

PROSPECTUS SUPPLEMENT

(to Prospectus dated July 10, 2012)

\$

Solar Capital Ltd.

% Senior Notes due 2042

We are offering \$\frac{1}{2}\$ in aggregate principal amount of \$\frac{9}{2}\$ senior notes due 2042, which we refer to as the Notes. The Notes will mature on November 15, 2042. We will pay interest on the Notes on February 15, May 15, August 15, and November 15 of each year, beginning on February 15, 2013. We may redeem the Notes in whole or in part at any time or from time to time on or after November 15, 2017, at the redemption price discussed under the caption Specific Terms of the Notes and the Offering Optional redemption in this prospectus supplement. The Notes will be issued in minimum denominations of \$25 and integral multiples of \$25 in excess thereof.

The Notes will be our direct senior unsecured obligations and rank *pari passu* with all future unsecured unsubordinated indebtedness issued by Solar Capital Ltd.

We intend to apply to list the Notes on The New York Stock Exchange. If the application is approved, we expect trading in the Notes on The New York Stock Exchange to begin within 30 days of the original issue date. The Notes are expected to trade flat. This means that purchasers will not pay, and sellers will not receive, any accrued and unpaid interest on the Notes that is not included in the trading price. Currently, there is no public market for the Notes.

We are an externally managed finance company. Our investment objective is to generate both current income and capital appreciation through debt and equity investments. We invest primarily in leveraged companies, including middle-market companies, in the form of senior secured loans, mezzanine loans and equity securities.

We were formed in February 2007 as Solar Capital LLC, a Maryland limited liability company, and commenced operations in March 2007. On February 9, 2010, Solar Capital LLC was merged with and into Solar Capital Ltd., an externally managed, non-diversified, closed-end management investment company that has elected to be treated as a business development company under the Investment Company Act of 1940, or the 1940 Act. We are managed by Solar Capital Partners, LLC. Solar Capital Management, LLC provides the administrative services

necessary for us to operate.

This prospectus supplement and the accompanying prospectus contains important information about us that a prospective investor should know before investing in the Notes. Please read this prospectus supplement and the accompanying prospectus before investing and keep it for future reference. We are required to file annual, quarterly and current reports, proxy statements and other information about us with the Securities and Exchange Commission. This information is available free of charge by contacting us by mail at 500 Park Avenue, New York, NY 10022, by telephone at (212) 993-1670 or on our website at http://www.solarcapltd.com. The Securities and Exchange Commission also maintains a website at http://www.sec.gov that contains such information. Information contained on our website is not incorporated by reference into this prospectus supplement and the accompanying prospectus, and you should not consider that information to be part of this prospectus supplement and the accompanying prospectus.

An investment in the Notes is very risky and highly speculative. In addition, the companies in which we invest are subject to special risks. See Risk Factors beginning on page S-18 of this prospectus supplement and page 17 of the accompanying prospectus to read about factors you should consider, including the risk of leverage, before investing in the Notes.

	Per Note	Total
Public offering price	%	\$
Underwriting discount (sales load)	%	\$
Proceeds to Solar Capital Ltd. (before expenses)(1)	%	\$

(1) Before deducting expenses payable by us related to this offering, estimated at \$200,000. The public offering price set forth above does not include accrued interest, if any. Interest on the Notes will accrue from November , 2012 and must be paid by the purchaser if the Notes are delivered after November , 2012.

THE NOTES ARE NOT DEPOSITS OR OTHER OBLIGATIONS OF A BANK AND ARE NOT INSURED BY THE FEDERAL DEPOSIT INSURANCE CORPORATION OR ANY OTHER GOVERNMENT AGENCY.

Neither the Securities and Exchange Commission nor any state securities commission has approved or disapproved of these securities or determined if this prospectus supplement and the accompanying prospectus is truthful or complete. Any representation to the contrary is a criminal offense.

Delivery of the Notes in book-entry form only through The Depository Trust Company will be made on or about November , 2012.

Joint Book-Running Managers

Citigroup

Morgan Stanley

Wells Fargo Securities

Deutsche Bank Securities

RBC Capital Markets

The date of this prospectus supplement is November , 2012.

Specific Terms of the Notes and the Offering

Prospectus Supplement Summary

Selected Financial and Other Data

TABLE OF CONTENTS

PROSPECTUS SUPPLEMENT

Page

S-2

S-7

S-14

Cautionary Statement Regarding Forward-Looking Statements	S-17
Risk Factors	S-18
<u>Capitalization</u>	S-21
<u>Use of Proceeds</u>	S-22
Management s Discussion and Analysis of Financial Condition and Results of Operations	S-23
United States Federal Income Tax Consequences	S-32
<u>Underwriting</u>	S-36
<u>Legal Matters</u>	S-39
Available Information	S-40
Index to Financial Statements	F-1
PROSPECTUS	
Summary	Page 1
Fees and Expenses	11
Selected Financial and Other Data	14
Risk Factors	17
Cautionary Statement Regarding Forward-Looking Statements	36
Use of Proceeds	37
Price Range of Common Stock and Distributions	38
Management s Discussion and Analysis of Financial Condition and Results of Operations	40
Senior Securities	54
<u>Business</u>	55
Portfolio Companies	69
Management Management Management	73
Portfolio Management	82
Investment Advisory and Management Agreement	83
Administration Agreement	89
<u>License Agreement</u>	89
Certain Relationships and Transactions	90
Control Persons and Principal Stockholders	91
Regulation as a Business Development Company	92
Determination of Net Asset Value	97
Dividend Reinvestment Plan	99
Material U.S. Federal Income Tax Considerations	101
Sale of Our Common Stock Below Net Asset Value	108
Issuance of Warrants or Securities to Subscribe For or Convertible Into Shares of Our Common Stock	114
Description of Our Capital Stock	115
Description of Our Preferred Stock	122
Description of Our Warrants	123
Description of Our Debt Securities	124
Description of Our Units	137

Table of Contents

	Page
Shares Eligible for Future Sale	138
Plan of Distribution	139
Custodian, Transfer and Distribution Paying Agent and Registrar	141
Brokerage Allocation and Other Practices	141
Legal Matters	141
Independent Registered Public Accounting Firm	141
Available Information	142
Index to Financial Statements	F-1

ABOUT THIS PROSPECTUS SUPPLEMENT

You should rely only on the information contained in this prospectus supplement and the accompanying prospectus. We have not, and the underwriters have not, authorized any other person to provide you with different information from that contained in this prospectus supplement or the accompanying prospectus. If anyone provides you with different or inconsistent information, you should not rely on it. This prospectus supplement and the accompanying prospectus do not constitute an offer to sell, or a solicitation of an offer to buy, any Notes by any person in any jurisdiction where it is unlawful for that person to make such an offer or solicitation or to any person in any jurisdiction to whom it is unlawful to make such an offer or solicitation. The information contained in this prospectus supplement and the accompanying prospectus is complete and accurate only as of their respective dates, regardless of the time of their delivery or sale of the Notes. This prospectus supplement supersedes the accompanying prospectus to the extent it contains information different from or additional to the information in that prospectus.

This document is in two parts. The first part is this prospectus supplement, which describes the terms of this offering of Notes and also adds to and updates information contained in the accompanying prospectus. The second part is the accompanying prospectus, which gives more general information and disclosure. To the extent the information contained in this prospectus supplement differs from the information contained in the accompanying prospectus, the information in this prospectus supplement shall control. You should read this prospectus supplement and the accompanying prospectus together with the additional information described under the heading. Available Information before investing in the Notes.

S-1

SPECIFIC TERMS OF THE NOTES AND THE OFFERING

This prospectus supplement sets forth certain terms of the Notes that we are offering pursuant to this prospectus supplement and supplements the accompanying prospectus that is attached to the back of this prospectus supplement. This section outlines the specific legal and financial terms of the Notes. You should read this section together with the more general description of the Notes in the accompanying prospectus under the heading Description of Our Debt Securities before investing in the Notes. Capitalized terms used in this prospectus supplement and not otherwise defined shall have the meanings ascribed to them in the accompanying prospectus or in the indenture governing the Notes.

Issuer Solar Capital Ltd.

Title of the securities % Senior Notes due 2042

Initial aggregate principal amount being offered \$

Initial public offering price 100% of the aggregate principal amount

Principal payable at maturity 100% of the aggregate principal amount; the principal amount of each Note will be

payable on its stated maturity date at the office of the Paying Agent, Registrar and Transfer Agent for the Notes or at such other office in New York City as we may

designate.

Type of Note Fixed rate note

Listing We intend to apply to list the Notes on The New York Stock Exchange. If the application

is approved, we expect trading in the Notes on The New York Stock Exchange to begin

within 30 days of the original issue date.

Interest rate % per year

Day count basis 360-day year of twelve 30-day months

Original issue date November , 2012

Stated maturity date November 15, 2042

Date interest starts accruing November , 2012

Interest payment dates Every February 15, May 15, August 15, and November 15, commencing February 15,

2013. If an interest payment date falls on a non-business day, the applicable interest payment will be made on the next business day and no additional interest will accrue as a

result of such delayed payment.

S-2

Business day

Table of Contents

Interest periods The initial interest period will be the period from and including November , 2012, to,

but excluding, the initial interest payment date of February 15, 2013, and the subsequent interest periods will be the periods from and including an interest payment date to, but excluding, the next interest payment date or the stated maturity date, as the case may be.

Regular record dates for interest Every February 1, May 1, August 1, and November 1, commencing February 1, 2013

Specified currency U.S. Dollars

Place of payment New York City

Ranking of Notes

The Notes will be Designated Senior Securities as defined in the Indenture governing the Notes. See Description of Our Debt Securities Indenture Provisions Subordination, in the accompanying prospectus. The Notes will be our direct unsecured obligations and

will rank:

pari passu with any of our future senior unsecured indebtedness;

senior in right of payment to any of our future unsecured indebtedness that expressly provides it is subordinated to the Notes;

effectively subordinated to all of our existing and future secured indebtedness (including indebtedness that is initially unsecured in respect of which we subsequently grant security), to the extent of the value of the assets securing such indebtedness, including without limitation, approximately \$145 million aggregate principal amount of outstanding indebtedness as of November 6, 2012 under our \$525 million senior secured revolving credit facility (the Senior Credit Facility), and \$75 million aggregate principal amount of our 5.875% senior secured notes that mature on May 10, 2017 (the Senior Secured Notes) outstanding as of November 6, 2012, in each case to the extent

of the value of the assets securing the Senior Credit Facility or the Senior Secured Notes; and

structurally subordinated to all existing and future indebtedness and other obligations of any of our subsidiaries or financing vehicles, if any, including approximately \$52.5 million aggregate principal amount of outstanding indebtedness as of November 6, 2012 under the \$100 million senior secured credit facility (the Credit Facility II and, together with the Senior Credit Facility, the Credit Facilities) of our wholly owned subsidiary, Solar Capital Funding II, LLC (SC Funding II).

8

Denominations We will issue the Notes in denominations of \$25 and integral multiples of \$25 in excess

thereof.

Each Monday, Tuesday, Wednesday, Thursday and Friday that is not a day on which banking institutions in New York City are authorized or required by law or executive

order to close.

Optional redemption

The Notes may be redeemed in whole or in part at any time or from time to time at our option on or after November 15, 2017, upon not less than 30 days nor more than 60 days written notice by mail prior to the date fixed for redemption thereof, at a redemption price of 100% of the principal amount to be redeemed plus accrued and unpaid interest payments otherwise payable for the then-current quarterly interest period accrued to the date fixed for redemption.

You may be prevented from exchanging or transferring the Notes when they are subject to redemption. In case any Notes are to be redeemed in part only, the redemption notice will provide that, upon surrender of such Note, you will receive, without a charge, a new Note or Notes of authorized denominations representing the principal amount of your remaining unredeemed Notes.

Any exercise of our option to redeem the Notes will be done in compliance with the Investment Company Act of 1940, as amended, and the rules, regulations and interpretations promulgated thereunder (collectively, the 1940 Act), to the extent applicable.

If we redeem only some of the Notes, the Trustee will determine the method for selection of the particular Notes to be redeemed, in accordance with the 1940 Act to the extent applicable. Unless we default in payment of the redemption price, on and after the date of redemption, interest will cease to accrue on the Notes called for redemption. Under the Senior Credit Facility and the note purchase agreement for the Senior Secured Notes, we currently would not be permitted to exercise our optional redemption right without complying with certain repurchase conditions or obtaining the consent of the lenders.

The Notes will not be subject to any sinking fund.

Holders will not have the option to have the Notes repaid prior to the stated maturity date.

The Notes are subject to defeasance and covenant defeasance by us. Under the Senior Credit Facility and the note purchase agreement for the Senior Secured Notes, we currently would not be permitted to exercise our rights to effect defeasance or covenant defeasance without complying with certain conditions or obtaining the consent of the lenders.

The Notes will be represented by global securities that will be deposited and registered in the name of The Depository Trust Company (DTC) or its nominee. This means that, except in limited circumstances, you will not receive certificates for the Notes. Beneficial interests in the Notes will be represented through book-entry accounts of financial institutions acting on behalf of beneficial owners as direct and indirect participants in DTC. Investors may elect to hold interests in the Notes through either DTC, if they are a participant, or indirectly through organizations that are participants in DTC.

Sinking fund

Repayment at option of Holders

Defeasance and Covenant defeasance

Form of Notes

S-4

Trustee, Paying Agent, Registrar and Transfer Agent U.S. Bank National Association

Other covenants

In addition to the covenants described in the prospectus attached to this prospectus supplement, the following covenants shall apply to the Notes:

We agree that for the period of time during which the Notes are outstanding, we will not violate Section 18(a)(1)(A) of the 1940 Act as modified by Section 61(a)(1) of the 1940 Act or any successor provisions, whether or not we continue to be subject to such provisions of the 1940 Act, but giving effect, in either case, to any exemptive relief granted to us by the SEC.

If, at any time, we are not subject to the reporting requirements of Sections 13 or 15(d) of the Securities Exchange Act of 1934, as amended (the Exchange Act), to file any periodic reports with the SEC, we agree to furnish to holders of the Notes and the Trustee, for the period of time during which the Notes are outstanding, our audited annual consolidated financial statements, within 90 days of our fiscal year end, and unaudited interim consolidated financial statements, within 45 days of our fiscal quarter end (other than our fourth fiscal quarter). All such financial statements will be prepared, in all material respects, in accordance with applicable United States generally accepted accounting principles.

Modifications to events of default

The following event of default, as described in the accompanying prospectus:

We file for bankruptcy or certain other events of bankruptcy, insolvency or reorganization occur.

with respect to the Notes has been revised to read as follows:

We file for bankruptcy or certain other events of bankruptcy, insolvency or reorganization occur and remain undischarged or unstayed for a period of 60 days.

S-5

Determination of voting rights

In addition to the voting rights described in the accompanying prospectus the following shall apply to the Notes:

At any meeting of Note holders, each holder shall be entitled to one vote for each \$25 principal amount of the outstanding Notes held by such holder.

Global Clearance and Settlement Procedures

Interests in the Notes will trade in DTC s Same Day Funds Settlement System, and any permitted secondary market trading activity in such Notes will, therefore, be required by DTC to be settled in immediately available funds. None of the Company, the Trustee or the Paying Agent will have any responsibility for the performance by DTC or its participants or indirect participants of their respective obligations under the rules and procedures governing their operations.

S-6

PROSPECTUS SUPPLEMENT SUMMARY

This summary highlights some of the information in this prospectus supplement and the accompanying prospectus. It is not complete and may not contain all of the information that you may want to consider. You should read carefully the more detailed information set forth under Risk Factors and the other information included in this prospectus supplement and the accompanying prospectus and the documents to which we have referred you.

We were formed in February 2007 as Solar Capital LLC, a Maryland limited liability company, and commenced operations in March 2007 after conducting a private placement of units of membership interest (units). On February 9, 2010, Solar Capital LLC was merged with and into Solar Capital Ltd., a Maryland corporation, which we refer to as the Solar Capital Merger, concurrent with the pricing of our initial public offering, leaving Solar Capital Ltd. as the surviving entity. Except where the context suggests otherwise, the terms we, us, our and Solar Capital refer to Solar Capital LLC prior to the Solar Capital Merger, and Solar Capital Ltd. after the Solar Capital Merger. In addition, the terms Solar Capital Partners or investment adviser refer to Solar Capital Partners, LLC, and Solar Capital Management or the administrator refers to Solar Capital Management, LLC.

In this prospectus supplement, we use the term leveraged to refer to companies of any size with non-investment grade debt outstanding or, if not explicitly rated, those which we believe would be rated as non-investment grade based on their leverage levels and other terms. In addition, we use the term middle-market to refer to companies with annual revenues between \$50 million and \$1 billion.

Solar Capital

Solar Capital Ltd., a Maryland corporation formed in November 2007, is a closed-end, externally managed, non-diversified management investment company that has elected to be treated as a business development company (BDC) under the 1940 Act. In addition, for tax purposes we have elected to be treated as a regulated investment company (RIC) under Subchapter M of the Internal Revenue Code of 1986, as amended (the Code).

On February 9, 2010, we priced our initial public offering, selling 5.68 million shares of our common stock. Concurrent with our initial public offering, Michael S. Gross, our chairman and chief executive officer, and Bruce Spohler, our chief operating officer, collectively purchased an additional 0.6 million shares of our common stock through a private placement transaction exempt from registration under the Securities Act (the Concurrent Private Placement). Solar Capital Ltd. issued an aggregate of approximately 26.65 million shares of common stock and \$125 million in senior unsecured notes (the Senior Unsecured Notes) to the existing Solar Capital LLC unit holders in connection with the Solar Capital Merger. Solar Capital Ltd. had no assets or operations prior to completion of the Solar Capital Merger and as a result, the books and records of Solar Capital LLC have become the books and records of the surviving entity. As of December 17, 2010, the Senior Unsecured Notes have been repaid from proceeds of a private placement transaction that we completed on November 30, 2010 and from borrowings under our credit facility established in December 2010.

We invest primarily in U.S. middle-market companies, where we believe the supply of primary capital is limited and the investment opportunities are most attractive. Our investment objective is to generate both current income and capital appreciation through debt and equity investments. We invest primarily in leveraged middle-market companies in the form of senior secured loans, mezzanine loans and equity securities. From time to time, we may also invest in public companies that are thinly traded. Our business model is focused primarily on the direct origination of investments through portfolio companies or their financial sponsors. Our investments generally range between \$20 million and \$100 million each, although we expect that this investment size will

vary proportionately with the size of our capital base. We are managed by Solar Capital Partners. Solar Capital Management provides the administrative services necessary for us to operate. In addition, we may invest a portion of our portfolio in other types of investments, which we refer to as opportunistic investments, which are not our primary focus but are intended to enhance our overall returns. These investments may include, but are not limited to, direct investments in public companies that are not thinly traded and securities of leveraged companies located in select countries outside of the United States.

As of September 30, 2012, our long term investments totaled \$1.17 billion and our net asset value was \$877.6 million. Our portfolio was comprised of debt and equity investments in 41 portfolio companies and our income producing assets, which represented 93.8% of our total portfolio, had a weighted average annualized yield on a fair value basis of approximately 13.9%.

About Solar Capital Partners

Solar Capital Partners, our investment adviser, is controlled and led by Michael S. Gross, our chairman and chief executive officer, and Bruce Spohler, our chief operating officer. They are supported by a team of dedicated investment professionals, including senior team members Brian Gerson, Cedric Henley, David Mait and Suhail Shaikh. We refer to Messrs. Gross, Spohler, Gerson, Henley, Mait and Shaikh as Solar Capital Partners senior investment professionals. Solar Capital Partners investment team has extensive experience in the private equity and leveraged lending industries, as well as significant contacts with financial sponsors operating in those industries.

In addition, Solar Capital Partners presently serves as the investment adviser for Solar Senior Capital Ltd., or Solar Senior, a publicly traded business development company with more than \$300 million of investable capital that invests in the senior debt securities of leveraged middle-market companies similar to those we intend to target for investment. The investment team led by Messrs. Gross and Spohler has invested in approximately 110 different portfolio companies for Solar Capital and Solar Senior, which investments involved an aggregate of approximately 90 different financial sponsors, through September 30, 2012. Since Solar Capital s inception, these investment professionals have used their relationships in the middle-market financial sponsor and financial intermediary community to generate deal flow. As of November 6, 2012, Mr. Gross and Mr. Spohler beneficially owned, either directly or indirectly, approximately 5.5% and 5.3%, respectively, of our outstanding common stock.

Mr. Gross has 25 years of experience in the private equity, distressed debt and mezzanine lending businesses and has been involved in originating, structuring, negotiating, consummating and managing private equity, distressed debt and mezzanine lending transactions. We also rely on the 25 years of experience of Mr. Spohler, who has served as our chief operating officer and a partner of Solar Capital Partners since its inception. In addition to Messrs. Gross and Spohler, Solar Capital Partners senior investment professionals include Messrs. Gerson, Henley, Mait and Shaikh, each of whom has extensive experience in originating, evaluating and structuring investments in the types of middle-market companies we currently target.

Solar Capital Partners senior investment professionals have been active participants in the primary and secondary leveraged credit markets throughout their careers. They have effectively managed portfolios of distressed and mezzanine debt as well as other investment types. The depth of their experience and credit market expertise has led them through various stages of the economic cycle as well as several market disruptions.

Table of Contents 15

S-8

Market Opportunity

Solar Capital invests primarily in senior secured loans, mezzanine loans and equity securities of middle-market leveraged companies. We believe that the size of this market, coupled with leveraged companies need for flexible sources of capital at attractive terms and rates, creates an attractive investment environment for us. See Business Market Opportunity.

Middle-market companies have faced increasing difficulty in accessing the capital markets. While many middle-market companies were formerly able to raise funds by issuing high-yield bonds, we believe this approach to financing has become more difficult in recent years as institutional investors have sought to invest in larger, more liquid offerings. In addition, many private finance companies that historically financed their lending and investing activities through securitization transactions have lost that source of funding and reduced lending significantly. Moreover, consolidation and the illiquid nature of investments have resulted in fewer middle-market lenders and market participants.

There is a large pool of uninvested private equity capital likely to seek additional capital to support their investments. There is currently over \$500 billion of uninvested private equity capital seeking debt financing to support acquisitions. We expect that middle-market private equity firms will continue to invest the approximately \$185 billion raised since 2000 in middle-market companies and that those private equity firms will seek to support their investments with mezzanine loans from sources such as Solar Capital. Additionally, over \$17.4 billion was raised by middle-market sponsors during 2011, which we believe demonstrates the continued appetite for middle-market acquisitions that require debt financing.

The significant amount of debt maturing through 2018 should provide additional demand for capital. A high volume of financings were completed between the years 2004 and 2007, which are expected to mature over the next few years. We believe that this supply of prospective lending opportunities coupled with a lack of available credit in the middle-market lending space may offer attractive risk-adjusted returns to investors.

Investing in private middle-market debt provides an attractive risk reward profile. In general, terms for illiquid, middle-market subordinated debt have been more attractive than those for larger corporations which are typically more liquid. We believe this is because fewer institutions are able to invest in illiquid asset classes. In 2011, on average, the total debt to EBITDA ratio for middle-market leveraged buyouts (LBOs) was 4.3x, versus 5.4x for large capitalization LBOs. This reduced leverage provides further cushion for borrowers to meet debt service obligations.

Therefore, we believe that there is an attractive opportunity to invest in senior secured loans, mezzanine loans and equity securities of leveraged companies, and that we are well positioned to serve this market.

Competitive Advantages and Strategy

We believe that we have the following competitive advantages over other providers of financing to leveraged companies. See Business Competitive Advantages and Strategy.

Management Expertise

As managing partner, Mr. Gross has principal management responsibility for Solar Capital Partners, to which he currently dedicates substantially all of his time. Mr. Gross has 25 years of experience in leveraged finance, private equity and distressed debt investing. Mr. Spohler, our chief operating officer and a partner of Solar Capital Partners, has 25 years of experience in evaluating and executing leverage finance transactions. We believe that Messrs. Gross and Spohler have developed a strong reputation in the capital markets, and that this experience provides us with a competitive advantage in identifying and investing in leveraged companies with the potential to generate returns.

In addition to Messrs. Gross and Spohler, Solar Capital Partners senior investment team includes Messrs. Gerson, Henley, Mait and Shaikh, each of whom has extensive experience in originating, evaluating and structuring investments in the types of middle-market companies we currently target. Solar Capital Partners senior investment professionals have an average of over 20 years of experience in the private equity and leveraged lending industries.

Investment Portfolio

Our portfolio investments consist of portfolio companies that have strong cash flows and have maintained financial and operating performance despite the recent economic climate. As of September 30, 2012, 98.1% of our total portfolio value of income producing assets, measured at fair value, was comprised of performing assets.

Investment Capacity

The proceeds from our initial public offering and the Concurrent Private Placement, the borrowing capacity under our revolving credit facilities and our \$75 million of senior secured notes, and the expected repayments of existing investments provide us with a substantial amount of capital available for deployment into new investment opportunities. We believe we are well positioned for the current marketplace.

Solar Capital s Limited Leverage

As of September 30, 2012, we had outstanding borrowings of \$248.4 million. We believe our relatively low level of leverage provides us with a competitive advantage, allowing us to anticipate providing a consistent dividend to our investors, as proceeds from our investments are available for reinvestment as opposed to being consumed by debt repayment. We may increase our relative level of debt in the future. However, we do not currently anticipate operating with a substantial amount of debt relative to our total assets.

Proprietary Sourcing and Origination

We believe that Solar Capital Partners senior investment professionals longstanding relationships with financial sponsors, commercial and investment banks, management teams and other financial intermediaries provide us with a strong pipeline of proprietary origination opportunities. We believe the broad expertise of Solar Capital Partners senior investment team and their ability to draw upon their average of over 20 years of investment experience enable us to identify, assess and structure investments successfully. We expect to continue leveraging the relationships Mr. Gross established while sourcing and originating investments at Apollo Investment Corporation (Apollo) as well as the financial sponsor relationships Mr. Spohler developed while he was a co-head of CIBC World Markets U.S. Leveraged Finance Group.

Since its inception, Solar Capital Partners has sourced investments in approximately 110 different portfolio companies for both Solar Capital and Solar Senior, collectively, which investments involved an aggregate of approximately 90 different financial sponsors, through September 30, 2012

Versatile Transaction Structuring and Flexibility of Capital

We believe Solar Capital Partners senior investment team s broad expertise and ability to draw upon its extensive experience enable us to identify, assess and structure investments successfully across all levels of a company s capital structure and to manage potential risk and return at all stages of the economic cycle. While we are subject to significant regulation as a BDC, we are not subject to many of the regulatory limitations that govern traditional lending institutions such as banks. As a result, we believe that we can be more flexible than such lending institutions in selecting and structuring investments, adjusting investment criteria, transaction

S-10

structures and, in some cases, the types of securities in which we invest. We believe financial sponsors, management teams and investment banks see this flexibility as a benefit, making us an attractive financing partner.

Emphasis on Achieving Strong Risk-Adjusted Returns

Solar Capital Partners uses a disciplined investment and risk management process that emphasizes a rigorous fundamental research and analysis framework. Solar Capital Partners seeks to build our portfolio on a bottom-up basis, choosing and sizing individual positions based on their relative risk/reward profiles as a function of the associated downside risk, volatility, correlation with the existing portfolio and liquidity. At the same time, Solar Capital Partners takes into consideration a variety of factors in managing our portfolio and imposes portfolio-based risk constraints promoting a more diverse portfolio of investments and limiting issuer and industry concentration. Our value-oriented investment philosophy focuses on preserving capital and ensuring that our investments have an appropriate return profile in relation to risk. When market conditions make it difficult for us to invest according to our criteria, we are highly selective in deploying our capital. We do not pursue short-term origination targets. We believe this approach enables us to build an attractive investment portfolio that meets our return and value criteria over the long term.

We believe it is critical to conduct extensive due diligence on investment targets. In evaluating new investments we, through Solar Capital Partners, conduct a rigorous due diligence process that draws upon the investment experience, industry expertise and network of contacts of our senior investment professionals, as well as the other members of our investment team.

Deep Industry Focus with Substantial Information Flow

We concentrate our investing activities in industries characterized by strong cash flow and in which Solar Capital Partners investment professionals have deep investment experience. During his time with the Apollo entities, Mr. Gross oversaw investments in over 200 companies in 20 industries. As a result of their investment experience, Messrs. Gross and Spohler, together with Solar Capital Partners other senior investment professionals, have long-term relationships with management consultants and management teams in the industries we target, as well as substantial information concerning those industries.

Longer Investment Horizon

Unlike private equity and venture capital funds, we will not be subject to standard periodic capital return requirements. Such requirements typically stipulate that the capital of these funds, together with any capital gains on such invested funds, can only be invested once and must be returned to investors after a pre-agreed time period. We believe that our flexibility to make investments with a long-term view and without the capital return requirements of traditional private investment vehicles provides us with the opportunity to generate favorable returns on invested capital and enables us to be a better long-term partner for our portfolio companies.

Risk Factors

The value of our assets, as well as the market price of the Notes, will fluctuate. Our investments may be risky, and you may lose all or part of your investment in us. Investing in Solar Capital involves other risks, including the following:

The Notes will be unsecured and therefore will be effectively subordinated to any secured indebtedness we have currently incurred or may incur in the future;

S-11

The Notes will be structurally subordinated to the indebtedness and other liabilities of our subsidiaries;

The indenture under which the Notes will be issued will contain limited protection for holders of the Notes;

The optional redemption provision may materially adversely affect your return on the Notes;

We may be subject to certain corporate-level taxes which could adversely affect our cash flow and consequently adversely affect availability to make payments on the Notes;

An active trading market for the Notes may not develop, which could limit the market price of the Notes or your ability to sell them. If a rating agency assigns the Notes a non-investment grade rating, the Notes may be subject to greater price volatility than similar securities without such a rating;

We operate in a highly competitive market for investment opportunities;

The lack of liquidity in our investments may adversely affect our business;

We may borrow money, which would magnify the potential for gain or loss on amounts invested and may increase the risk of investing in us;

To the extent we use debt to finance our investments, changes in interest rates will affect our cost of capital and net investment income;

There will be uncertainty as to the value of our portfolio investments;

We may experience fluctuations in our quarterly results;

We will become subject to corporate-level income tax on all of our income if we are unable to continue to qualify as a regulated investment company, or RIC, under Subchapter M of the Code, which would have a material adverse effect on our financial performance;

We are dependent upon Solar Capital Partners key personnel for our future success; and

Regulations governing our operation as a BDC affect our ability to, and the way in which we, raise additional capital. As a BDC, the necessity of raising additional capital may expose us to risks, including the typical risks associated with leverage.

See Risk Factors beginning on page S-18 of this prospectus supplement and page 17 of the accompanying prospectus and the other information included in the accompanying prospectus for additional discussion of factors you should carefully consider before deciding to invest in the Notes

Operating and Regulatory Structure

Immediately prior to the pricing of our initial public offering, Solar Capital LLC was merged with and into Solar Capital Ltd., a Maryland corporation that is an externally managed, non-diversified closed-end management investment company which has elected to be treated as a BDC under the 1940 Act. As a BDC, we are required to meet regulatory tests, including the requirement to invest at least 70% of our total assets in qualifying assets. Qualifying assets generally include, among other things, securities of eligible portfolio companies. Eligible portfolio companies generally include U.S. companies that are not investment companies and that do not have securities listed on a national exchange. See Regulation as a Business Development Company. We may also borrow funds to make investments. In addition, we have elected to be treated for federal income tax purposes, and intend to continue to qualify annually, as a RIC under Subchapter M of the Code. See Material U.S. Federal Income Tax Considerations in the accompanying prospectus.

S-12

Our investment activities are managed by Solar Capital Partners and supervised by our board of directors. Solar Capital Partners is an investment adviser that is registered under the Investment Advisers Act of 1940, as amended (the Advisers Act). Under our investment advisory and management agreement, which we refer to as the Investment Advisory and Management Agreement, we have agreed to pay Solar Capital Partners an annual base management fee based on our gross assets as well as an incentive fee based on our performance. See Investment Advisory and Management Agreement. We have also entered into an administration agreement, which we refer to as the Administration Agreement, under which we have agreed to reimburse Solar Capital Management for the allocable portion of overhead and other expenses incurred by Solar Capital Management in performing its obligations under the Administration Agreement, including furnishing us with office facilities, equipment and clerical, bookkeeping and record keeping services at such facilities, as well as providing us with other administrative services. See Administration Agreement.

Our Corporate Information

Our offices are located at 500 Park Avenue, New York, New York 10022, and our telephone number is (212) 993-1670.

S-13

SELECTED FINANCIAL AND OTHER DATA

The selected financial and other data below should be read in conjunction with our Management's Discussion and Analysis of Financial Condition and Results of Operations and the financial statements and notes thereto. Financial information is presented for the fiscal years ended December 31, 2011, 2010, 2009 and 2008 and for the period from March 13, 2007 (Solar Capital LLC inception) through December 31, 2007. Financial information for the periods ending December 31, 2011, 2010, 2009, 2008 and 2007 has been derived from our audited financial statements. The financial information at and for the nine months ended September 30, 2012 was derived from our unaudited financial statements and related notes. In the opinion of management, all adjustments, consisting solely of normal recurring accruals, considered necessary for the fair presentation of financial statements for the interim periods, have been included. Our results for the interim period may not be indicative of our results for the full year. See Management s Discussion and Analysis of Financial Condition and Results of Operations in this prospectus supplement and Senior Securities in the accompanying prospectus for more information.

	Nine	Months ended	Y	ear ended	Y	ear ended	Y	ear ended	Y	ear ended		from March 13, ception) through
(\$ in thousands, except per share data)		ptember 30, 2012 inaudited)	De	cember 31, 2011	De	cember 31, 2010	Dec	eember 31, 2009	Dec	cember 31, 2008	De	cember 31, 2007
Income statement data:												
Total investment income	\$	111,788	\$	138,900	\$	124,641	\$	109,670	\$	133,959	\$	78,455
Total expenses	\$	54,062	\$	56,996	\$	55,429	\$	42,408	\$	46,560	\$	25,461
Net investment income	\$	57,726	\$	81,904	\$	69,212	\$	67,262	\$	87,399	\$	52,994
Net realized loss	\$	(9,633)	\$	(2,393)	\$	(38,968)	\$	(264,898)	\$	(937)	\$	(10,489)
Net change in												
unrealized gain (loss)	\$	44,370	\$	(18,196)	\$	111,641	\$	284,572	\$	(492,290)	\$	6,595
Net increase (decrease) in												
net assets resulting from												
operations	\$	92,463	\$	61,315	\$	141,885	\$	86,936	\$	(405,828)	\$	49,100
Other data (unaudited):												
Weighted average annualized yield												
on income producing investments:												
On fair value(1)(4)		13.9%		14.2%		14.3%		14.8%		17.1%		12.9%
On cost(2)(4)		13.9%		13.2%		13.8%		13.7%		11.9%		12.7%
Number of portfolio companies at		13.770		13.270		13.070		13.770		11.7/		12.7 70
period end(4)		41		42		36		36		44		38
F(-)												
				As of		As of		As of		As of		
		As of					ъ					As of
	Co		1	December	L	ecember	υ	ecember	L	ecember		
				21						21	D	aamhan 21
	Se	ptember 30,		31,		31,		31,		31,	De	ecember 31,
Polones shoot data.		2012		31, 2011		31, 2010		31, 2009		31, 2008	De	ecember 31, 2007
Balance sheet data:	(ı	2012 inaudited)	¢	2011	¢	2010	¢	2009	¢	2008		2007
Total investment portfolio	(ı \$	2012 unaudited) 1,170,627	\$	2011 1,045,043	\$	2010 976,221	\$	2009 863,140	\$	2008 768,215	\$	2007 1,178,736
Total investment portfolio Total cash and cash equivalents	(i \$ \$	2012 inaudited) 1,170,627 13,048	\$	2011 1,045,043 11,787	\$	2010 976,221 288,732	\$	2009 863,140 5,675	\$	2008 768,215 65,841	\$ \$	1,178,736 169,692
Total investment portfolio Total cash and cash equivalents Total assets	(t \$ \$ \$	2012 inaudited) 1,170,627 13,048 1,200,160	\$ \$	2011 1,045,043 11,787 1,079,431	\$ \$	2010 976,221 288,732 1,291,791	\$ \$	2009 863,140 5,675 885,421	\$ \$	2008 768,215	\$ \$ \$	2007 1,178,736
Total investment portfolio Total cash and cash equivalents Total assets Revolving credit facilities	(i \$ \$ \$ \$	2012 unaudited) 1,170,627 13,048 1,200,160 123,362	\$ \$ \$	2011 1,045,043 11,787	\$ \$ \$	2010 976,221 288,732	\$ \$ \$	2009 863,140 5,675	\$ \$ \$	2008 768,215 65,841	\$ \$ \$ \$	1,178,736 169,692
Total investment portfolio Total cash and cash equivalents Total assets Revolving credit facilities Senior secured notes	(i \$ \$ \$ \$ \$	2012 inaudited) 1,170,627 13,048 1,200,160 123,362 75,000	\$ \$ \$ \$	2011 1,045,043 11,787 1,079,431 201,355	\$ \$ \$	2010 976,221 288,732 1,291,791 400,000	\$ \$ \$ \$	2009 863,140 5,675 885,421	\$ \$ \$ \$	2008 768,215 65,841	\$ \$ \$ \$	1,178,736 169,692
Total investment portfolio Total cash and cash equivalents Total assets Revolving credit facilities Senior secured notes Term Loan	(i	2012 inaudited) 1,170,627 13,048 1,200,160 123,362 75,000 50,000	\$ \$ \$ \$	2011 1,045,043 11,787 1,079,431 201,355 35,000	\$ \$ \$ \$	2010 976,221 288,732 1,291,791 400,000 35,000	\$ \$ \$ \$ \$	2009 863,140 5,675 885,421 88,114	\$ \$ \$ \$	2008 768,215 65,841 873,026	\$ \$ \$ \$ \$	2007 1,178,736 169,692 1,396,545
Total investment portfolio Total cash and cash equivalents Total assets Revolving credit facilities Senior secured notes	(i \$ \$ \$ \$ \$	2012 inaudited) 1,170,627 13,048 1,200,160 123,362 75,000	\$ \$ \$ \$	2011 1,045,043 11,787 1,079,431 201,355	\$ \$ \$	2010 976,221 288,732 1,291,791 400,000	\$ \$ \$ \$	2009 863,140 5,675 885,421	\$ \$ \$ \$	2008 768,215 65,841	\$ \$ \$ \$	1,178,736 169,692
Total investment portfolio Total cash and cash equivalents Total assets Revolving credit facilities Senior secured notes Term Loan	(tu	2012 inaudited) 1,170,627 13,048 1,200,160 123,362 75,000 50,000	\$ \$ \$ \$ \$	2011 1,045,043 11,787 1,079,431 201,355 35,000	\$ \$ \$ \$ \$	2010 976,221 288,732 1,291,791 400,000 35,000 826,994	\$ \$ \$ \$ \$	2009 863,140 5,675 885,421 88,114	\$ \$ \$ \$	2008 768,215 65,841 873,026	\$ \$ \$ \$ \$	2007 1,178,736 169,692 1,396,545
Total investment portfolio Total cash and cash equivalents Total assets Revolving credit facilities Senior secured notes Term Loan Net assets	(t \$ \$ \$ \$ \$ \$ \$ \$	2012 Inaudited) 1,170,627 13,048 1,200,160 123,362 75,000 50,000 877,603	\$ \$ \$ \$	2011 1,045,043 11,787 1,079,431 201,355 35,000	\$ \$ \$ \$	2010 976,221 288,732 1,291,791 400,000 35,000 826,994 22.73	\$ \$ \$ \$ \$	2009 863,140 5,675 885,421 88,114	\$ \$ \$ \$	2008 768,215 65,841 873,026 852,673 25.95	\$ \$ \$ \$ \$	2007 1,178,736 169,692 1,396,545
Total investment portfolio Total cash and cash equivalents Total assets Revolving credit facilities Senior secured notes Term Loan Net assets Per share data:(3)	(tu	2012 inaudited) 1,170,627 13,048 1,200,160 123,362 75,000 50,000 877,603	\$ \$ \$ \$ \$	2011 1,045,043 11,787 1,079,431 201,355 35,000 805,941	\$ \$ \$ \$ \$	2010 976,221 288,732 1,291,791 400,000 35,000 826,994	\$ \$ \$ \$ \$	2009 863,140 5,675 885,421 88,114 697,903	\$ \$ \$ \$ \$	2008 768,215 65,841 873,026 852,673	\$ \$ \$ \$ \$	2007 1,178,736 169,692 1,396,545 1,258,501
Total investment portfolio Total cash and cash equivalents Total assets Revolving credit facilities Senior secured notes Term Loan Net assets Per share data:(3) Net asset value per share	(it s s s s s s s s s s s s s s s s s s s	2012 Inaudited) 1,170,627 13,048 1,200,160 123,362 75,000 50,000 877,603	\$ \$ \$ \$ \$ \$	2011 1,045,043 11,787 1,079,431 201,355 35,000 805,941 22.02 2.25	\$ \$ \$ \$ \$	2010 976,221 288,732 1,291,791 400,000 35,000 826,994 22.73 2.08	\$ \$ \$ \$ \$	2009 863,140 5,675 885,421 88,114 697,903 21.24 2.05	\$ \$ \$ \$ \$ \$	2008 768,215 65,841 873,026 852,673 25.95 2.66	\$ \$ \$ \$ \$ \$	2007 1,178,736 169,692 1,396,545 1,258,501 38.30 1.62
Total investment portfolio Total cash and cash equivalents Total assets Revolving credit facilities Senior secured notes Term Loan Net assets Per share data:(3) Net asset value per share Net investment income	(t \$ \$ \$ \$ \$ \$ \$ \$	2012 Inaudited) 1,170,627 13,048 1,200,160 123,362 75,000 50,000 877,603	\$ \$ \$ \$ \$	2011 1,045,043 11,787 1,079,431 201,355 35,000 805,941 22.02	\$ \$ \$ \$ \$	2010 976,221 288,732 1,291,791 400,000 35,000 826,994 22.73	\$ \$ \$ \$ \$	2009 863,140 5,675 885,421 88,114 697,903	\$ \$ \$ \$ \$	2008 768,215 65,841 873,026 852,673 25.95	\$ \$ \$ \$ \$ \$	2007 1,178,736 169,692 1,396,545 1,258,501 38.30
Total investment portfolio Total cash and cash equivalents Total assets Revolving credit facilities Senior secured notes Term Loan Net assets Per share data:(3) Net asset value per share Net investment income Net realized and unrealized gain (loss) Dividends and distributions	(ti	2012 Inaudited) 1,170,627 13,048 1,200,160 123,362 75,000 50,000 877,603 22.70 1.57	\$ \$ \$ \$ \$ \$	2011 1,045,043 11,787 1,079,431 201,355 35,000 805,941 22.02 2.25 (0.57)	\$ \$ \$ \$ \$ \$	2010 976,221 288,732 1,291,791 400,000 35,000 826,994 22.73 2.08 2.19	\$ \$ \$ \$ \$	2009 863,140 5,675 885,421 88,114 697,903 21.24 2.05 0.60	\$ \$ \$ \$ \$ \$	2008 768,215 65,841 873,026 852,673 25.95 2.66	\$ \$ \$ \$ \$ \$	2007 1,178,736 169,692 1,396,545 1,258,501 38.30 1.62
Total investment portfolio Total cash and cash equivalents Total assets Revolving credit facilities Senior secured notes Term Loan Net assets Per share data:(3) Net asset value per share Net investment income Net realized and unrealized gain (loss)	(it s s s s s s s s s s s s s s s s s s s	2012 Inaudited) 1,170,627 13,048 1,200,160 123,362 75,000 50,000 877,603	\$ \$ \$ \$ \$ \$	2011 1,045,043 11,787 1,079,431 201,355 35,000 805,941 22.02 2.25	\$ \$ \$ \$ \$	2010 976,221 288,732 1,291,791 400,000 35,000 826,994 22.73 2.08	\$ \$ \$ \$ \$	2009 863,140 5,675 885,421 88,114 697,903 21.24 2.05	\$ \$ \$ \$ \$ \$	2008 768,215 65,841 873,026 852,673 25.95 2.66	\$ \$ \$ \$ \$ \$	2007 1,178,736 169,692 1,396,545 1,258,501 38.30 1.62

(1) Throughout this document, the weighted average yield on income producing investments is computed as the (a) annual stated interest on accruing loans and debt securities plus the annual amortization of loan origination fees, original issue discount, and market discount on accruing loans and debt securities, plus the

S-14

- effective interest yield on preferred shares divided by (b) total income producing investments at fair value. The weighted average yield is computed as of the balance sheet date and excludes assets on non-accrual status or on a cost recovery basis as of such date.
- (2) For this calculation, the weighted average yield on income producing investments is computed as the (a) annual stated interest on accruing loans and debt securities plus the annual amortization of loan origination fees, original issue discount, and market discount on accruing loans and debt securities, plus the effective interest yield on preferred shares divided by (b) total income producing investments at cost. The weighted average yield is computed as of the balance sheet date and excludes assets on non-accrual status or on a cost recovery basis as of such date.
- (3) The number of shares used to calculate weighted average shares for use in computations on a per share basis has been decreased retroactively by a factor of approximately 0.4022 for all periods prior to February 9, 2010. This factor represents the effective impact of the reduction in shares resulting from the Solar Capital Merger. The per-share calculations are based on 32,860,454 weighted average shares outstanding as of and for the years and period ended December 31, 2009, 2008, and 2007, 36,383,158 shares outstanding and 33,258,402 weighted average shares outstanding for the year ended December 31, 2010, and 36,608,038 shares outstanding and 36,470,384 weighted average shares outstanding for the year ended December 31, 2011.
- (4) Unaudited.

Selected Quarterly Financial Data (Unaudited)

(dollar amounts in thousands, except per share data)

		2012	
	Q3	Q2	Q1
Total investment income	\$ 40,646	\$ 34,833	\$ 36,309
Net investment income	\$ 22,258	\$ 14,369	\$ 21,099
Net realized and unrealized gain (loss)	\$ 7,985	\$ 1,693	\$ 25,059
Net increase (decrease) in net assets resulting from operations	\$ 30,243	\$ 16,062	\$ 46,158
Earnings per share(1)	\$ 0.82	\$ 0.44	\$ 1.26
Net asset value per share at the end of the quarter(2)	\$ 22.70	\$ 22.51	\$ 22.68

	2011			
	Q4	Q3	Q2	Q1
Total investment income	\$ 35,994	\$ 35,329	\$ 35,283	\$ 32,294
Net investment income	\$ 20,675	\$ 20,711	\$ 21,368	\$ 19,150
Net realized and unrealized gain (loss)	\$ 31,182	\$ (72,655)	\$ (8,984)	\$ 29,868
Net increase (decrease)in net assets resulting from operations	\$ 51,857	\$ (51,944)	\$ 12,384	\$ 49,018
Earnings per share(3)	\$ 1.42	\$ (1.42)	\$ 0.34	\$ 1.35
Net asset value per share at the end of the quarter(4)	\$ 22.02	\$ 21.20	\$ 23.22	\$ 23.48

	2010			
	Q4	Q3	Q2	Q1
Total investment income	\$ 31,644	\$ 29,403	\$ 28,284	\$ 35,310
Net investment income (loss)	\$ 17,384	\$ 15,551	\$ 15,166	\$ 21,111
Net realized and unrealized gain (loss)	\$ 24,974	\$ 5,458	\$ 1,348	\$ 40,893
Net increase (decrease) in net assets resulting from operations	\$ 42,358	\$ 21,009	\$ 16,514	\$ 62,004
Earnings per share(5)	\$ 1.24	\$ 0.63	\$ 0.50	\$ 1.90
Net asset value per share at the end of the quarter(6)	\$ 22.73	\$ 22.09	\$ 22.07	\$ 22.18

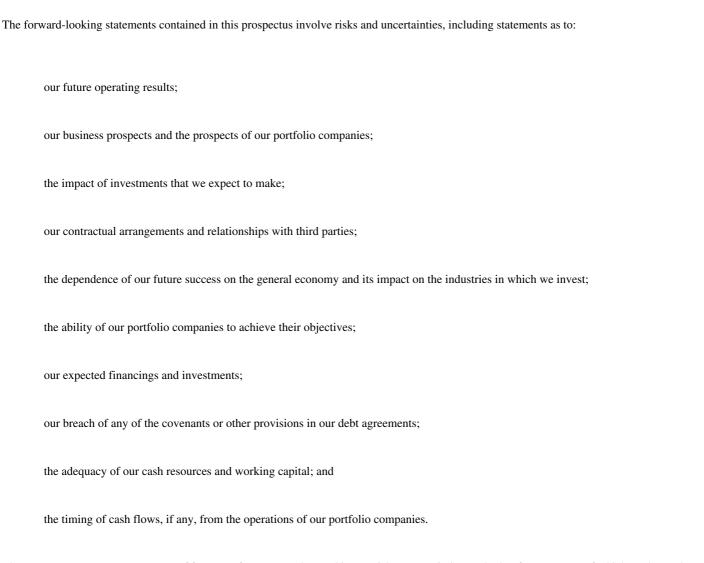
		2009			
	Q4	Q3	Q2	Q1	
Total investment income	\$ 28,456	\$ 27,785	\$ 25,252	\$ 28,177	
Net investment income (loss)	\$ 17,685	\$ 16,383	\$ 16,099	\$ 17,095	
Net realized and unrealized gain (loss)	\$ 22,271	\$ 22,181	\$ 17,899	\$ (42,677)	
Net increase (decrease) in net assets resulting from operations	\$ 39,956	\$ 38,564	\$ 33,998	\$ (25,582)	
Earnings per share(7)	\$ 1.23	\$ 1.17	\$ 1.03	\$ (0.78)	
Net asset value per share at the end of the quarter(8)	\$ 21.24	\$ 22.30	\$ 23.61	\$ 22.57	

- (1) Based on 36,948,921, 36,639,037 and 36,608,038 weighted average shares of Solar Capital Ltd. outstanding during the third, second and first quarters of 2012, respectively.
- (2) Based on 38,667,196, 36,640,094 and 36,608,038 shares of Solar Capital Ltd. outstanding as of the end of the third, second and first quarters of 2012, respectively.
- (3) Based on 36,552,979, 36,498,451, 36,444,775 and 36,383,158 weighted average shares of Solar Capital Ltd. outstanding during the fourth, third, second and first quarters of 2011, respectively.
- (4) Based on 36,608,038, 36,501,373, 36,447,607 and 36,383,158 shares of Solar Capital Ltd. outstanding as of the end of the fourth, third, second and first quarters of 2011, respectively.
- (5) Based on 34,267,088, 33,165,867, 33,029,516 and 32,553,322 weighted average shares of Solar Capital Ltd. outstanding during each of the fourth, third, second and first quarters of 2010, respectively.
- (6) Based on 36,383,158, 33,168,872, 33,030,641 and 32,928,257 shares of Solar Capital Ltd. outstanding as of the end of the fourth, third, second and first quarter of 2010, respectively.
- (7) Based on 32,860,454 weighted average shares of Solar Capital Ltd. outstanding during each respective quarter.
- (8) Based on 32,860,454 shares of Solar Capital Ltd. outstanding as of the end of the respective quarter.

S-16

CAUTIONARY STATEMENT REGARDING FORWARD-LOOKING STATEMENTS

This prospectus supplement contains forward-looking statements that involve substantial risks and uncertainties. These forward-looking statements are not historical facts, but rather are based on current expectations, estimates and projections about Solar Capital, our current and prospective portfolio investments, our industry, our beliefs, and our assumptions. Words such as anticipates, expects, intends, plans, believes, seeks, estimates, would, should, targets, projects, and variations of these words and similar expressions are intended to identify forward-latements.



These statements are not guarantees of future performance and are subject to risks, uncertainties, and other factors, some of which are beyond our control and difficult to predict and could cause actual results to differ materially from those expressed or forecasted in the forward-looking statements, including without limitation:

an economic downturn could impair our portfolio companies ability to continue to operate, which could lead to the loss of some or all of our investments in such portfolio companies;

a contraction of available credit and/or an inability to access the equity markets could impair our lending and investment activities;

interest rate volatility could adversely affect our results, particularly if we elect to use leverage as part of our investment strategy;

currency fluctuations could adversely affect the results of our investments in foreign companies, particularly to the extent that we receive payments denominated in foreign currency rather than U.S. dollars; and

the risks, uncertainties and other factors we identify in Risk Factors and elsewhere in this prospectus supplement, the accompanying prospectus and in our filings with the SEC.

Although we believe that the assumptions on which these forward-looking statements are based are reasonable, any of those assumptions could prove to be inaccurate, and as a result, the forward-looking statements based on those assumptions also could be inaccurate. Important assumptions include our ability to originate new loans and investments, certain margins and levels of profitability and the availability of additional capital. In light of these and other uncertainties, the inclusion of a projection or forward-looking statement in this prospectus should not be regarded as a representation by us that our plans and objectives will be achieved. These risks and uncertainties include those described or identified in Risk Factors and elsewhere in the accompanying prospectus. You should not place undue reliance on these forward-looking statements, which apply only as of the date of this prospectus supplement. However, we will update this prospectus supplement to reflect any material changes to the information contained herein. The forward-looking statements and projections contained in this prospectus supplement are excluded from the safe harbor protection provided by Section 27A of the Securities Act.

S-17

RISK FACTORS

Investing in the Notes involves a high degree of risk. In addition to the other information contained in this prospectus supplement and the accompanying prospectus, you should carefully consider the following supplementary risk factors together with the risk factors set forth in the accompanying prospectus before making an investment in the Notes. The risks set out below and in the accompanying prospectus are not the only risks we face. Additional risks and uncertainties not presently known to us might also impair our operations and performance. If any of the events described herein or in the accompanying prospectus occur, our business, financial condition and results of operations could be materially and adversely affected. In such case, our net asset value and the market price of the Notes could decline, and you may lose part or all of your investment.

The Notes will be unsecured and therefore will be effectively subordinated to any secured indebtedness we have currently incurred or may incur in the future.

The Notes will not be secured by any of our assets or any of the assets of our subsidiaries. As a result, the Notes are effectively subordinated to any secured indebtedness we or our subsidiaries have currently incurred and may incur in the future (or any indebtedness that is initially unsecured to which we subsequently grant security) to the extent of the value of the assets securing such indebtedness. In any liquidation, dissolution, bankruptcy or other similar proceeding, the holders of any of our existing or future secured indebtedness and the secured indebtedness of our subsidiaries may assert rights against the assets pledged to secure that indebtedness in order to receive full payment of their indebtedness before the assets may be used to pay other creditors, including the holders of the Notes. As of November 6, 2012, outstanding secured indebtedness under our revolving credit facilities, the term loan and the Senior Secured Notes was \$147.5 million, \$50 million and \$75 million, respectively.

The Notes will be structurally subordinated to the indebtedness and other liabilities of our subsidiaries.

The Notes are obligations exclusively of Solar Capital and not of any of our subsidiaries. None of our subsidiaries is a guaranter of the Notes and the Notes are not required to be guaranteed by any subsidiaries we may acquire or create in the future. A portion of the indebtedness required to be consolidated on our balance sheet is held through subsidiary financing vehicles, including our debt under the Credit Facility II, and secured by certain assets of such subsidiaries. The assets of such subsidiaries, including the assets of SC Funding II, are not directly available to satisfy the claims of our creditors, including holders of the Notes.

Except to the extent we are a creditor with recognized claims against our subsidiaries, all claims of creditors (including trade creditors) and holders of preferred stock, if any, of our subsidiaries will have priority over our equity interests in such subsidiaries (and therefore the claims of our creditors, including holders of the Notes) with respect to the assets of such subsidiaries. Even if we are recognized as a creditor of one or more of our subsidiaries, our claims would still be effectively subordinated to any security interests in the assets of any such subsidiary and to any indebtedness or other liabilities of any such subsidiary senior to our claims. Consequently, the Notes will be structurally subordinated to all indebtedness and other liabilities (including trade payables) of any of our subsidiaries and any subsidiaries that we may in the future acquire or establish as financing vehicles or otherwise. As of November 6, 2012, there was approximately \$52.5 million aggregate principal amount of outstanding indebtedness under the Credit Facility II. In addition, our subsidiaries may incur substantial additional indebtedness in the future, all of which would be structurally senior to the Notes.

The indenture under which the Notes will be issued will contain limited protection for holders of the Notes.

The indenture under which the Notes will be issued offers limited protection to holders of the Notes. The terms of the indenture and the Notes do not restrict our or any of our subsidiaries ability to engage in, or otherwise be a party to, a variety of corporate transactions, circumstances or events that could have an adverse impact on your investment in the Notes. In particular, the terms of the indenture and the Notes will not place any restrictions on our or our subsidiaries ability to:

issue securities or otherwise incur additional indebtedness or other obligations, including (1) any indebtedness or other obligations that would be equal in right of payment to the Notes, (2) any

S-18

indebtedness or other obligations that would be secured and therefore rank effectively senior in right of payment to the Notes to the extent of the values of the assets securing such debt, (3) indebtedness of ours that is guaranteed by one or more of our subsidiaries and which therefore is structurally senior to the Notes and (4) securities, indebtedness or obligations issued or incurred by our subsidiaries that would be senior to our equity interests in our subsidiaries and therefore rank structurally senior to the Notes with respect to the assets of our subsidiaries, in each case other than an incurrence of indebtedness or other obligation that would cause a violation of Section 18(a)(1)(A) of the 1940 Act as modified by Section 61(a)(1) of the 1940 Act or any successor provisions;

pay dividends on, or purchase or redeem or make any payments in respect of, capital stock or other securities ranking junior in right of payment to the Notes;

sell assets (other than certain limited restrictions on our ability to consolidate, merge or sell all or substantially all of our assets);

enter into transactions with affiliates;

create liens (including liens on the shares of our subsidiaries) or enter into sale and leaseback transactions;

make investments; or

create restrictions on the payment of dividends or other amounts to us from our subsidiaries.

In addition, the indenture will not require us to offer to purchase the Notes in connection with a change of control or any other event.

Furthermore, the terms of the indenture and the Notes do not protect holders of the Notes in the event that we experience changes (including significant adverse changes) in our financial condition, results of operations or credit ratings, as they do not require that we or our subsidiaries adhere to any financial tests or ratios or specified levels of net worth, revenues, income, cash flow, or liquidity.

Our ability to recapitalize, incur additional debt and take a number of other actions that are not limited by the terms of the Notes may have important consequences for you as a holder of the Notes, including making it more difficult for us to satisfy our obligations with respect to the Notes or negatively affecting the trading value of the Notes. Certain of our current debt instruments include more protections for their holders than the indenture and the Notes. In addition, other debt we issue or incur in the future could contain more protections for its holders than the indenture and the Notes, including additional covenants and events of default. The issuance or incurrence of any such debt with incremental protections could affect the market for and trading levels and prices of the Notes.

The optional redemption provision may materially adversely affect your return on the Notes.

The Notes are redeemable in whole or in part upon certain conditions at any time or from time to time at our option on or after November 15, 2017. We may choose to redeem the Notes at times when prevailing interest rates are lower than the interest rate paid on the Notes. In this circumstance, you may not be able to reinvest the redemption proceeds in a comparable security at an effective interest rate as high as the Notes being redeemed.

S-19

We may be subject to certain corporate-level taxes which could adversely affect our cash flow and consequently adversely affect our ability to make payments on the Notes.

We may be subject to certain corporate-level taxes regardless of whether we continue to qualify as a RIC. Additionally, should we fail to qualify as a RIC, we would be subject to corporate-level taxes on all of our taxable income. The imposition of corporate-level taxes could adversely affect our cash flow and consequently adversely affect our ability to make payments on the Notes.

An active trading market for the Notes may not develop, which could limit the market price of the Notes or your ability to sell them. If a rating agency assigns the Notes a non-investment grade rating, the Notes may be subject to greater price volatility than similar securities without such a rating.

The Notes are a new issue of debt securities with no currently-established trading market. We intend to apply to list the Notes on The New York Stock Exchange. If the application is approved, we expect trading in the Notes on The New York Stock Exchange to begin within 30 days of the original issue date. Although we expect the Notes to be listed on The New York Stock Exchange, we cannot provide any assurances that an active trading market will develop for the Notes or that you will be able to sell your Notes. If the Notes are traded after their initial issuance, they may trade at a discount from their initial offering price depending on prevailing interest rates, the market for similar securities, our credit ratings, general economic conditions, our financial condition, performance and prospects and other factors. If a rating agency assigns the Notes a non-investment grade rating, the Notes may be subject to greater price volatility than securities of similar maturity without such a non-investment grade rating. The underwriters have advised us that they intend to make a market in the Notes, but they are not obligated to do so. The underwriters may discontinue any market-making in the Notes at any time at their sole discretion. Accordingly, we cannot assure you that a liquid trading market will develop for the Notes, that you will be able to sell your Notes at a particular time or that the price you receive when you sell will be favorable. To the extent an active trading market does not develop, the liquidity and trading price for the Notes may be harmed. Accordingly, you may be required to bear the financial risk of an investment in the Notes for an indefinite period of time.

S-20

CAPITALIZATION

The following table sets forth the actual capitalization of Solar Capital Ltd. at September 30, 2012.

You should read this table together with Use of Proceeds described in this prospectus supplement and our most recent balance sheet included elsewhere in this prospectus supplement or the accompanying prospectus.

	Sola	ptember 30, 2012 r Capital Ltd. Actual unaudited) thousands)
Assets:	_	
Cash and cash equivalents	\$	13,048
Investments at fair value	\$	1,170,627
Other assets	\$	16,485
Total assets	\$	1,200,160
Liabilities(1):		
Revolving credit facilities	\$	123,362
Senior secured notes	\$	75,000
Term loan	\$	50,000
Other Liabilities	\$	74,195
Total Liabilities	\$	322,557
Net Assets:		
Common stock, par value \$0.01 per share; 200,000,000 shares authorized, 38,667,196 shares issued		
and outstanding	\$	387
Paid-in capital in excess of par value	\$	974,507
Total Net Assets	\$	877,603

⁽¹⁾ The above table reflects the carrying value of indebtedness outstanding as of September 30, 2012. As of November 6, 2012, outstanding indebtedness under our revolving credit facilities, the term loan and the Senior Secured Notes was \$147.5 million, \$50 million and \$75 million, respectively. The net proceeds from the sale of the Notes in this offering are expected to be used to pay down outstanding indebtedness under our revolving credit facilities and for general corporate purposes. See Use of Proceeds in this prospectus supplement.

USE OF PROCEEDS

We estimate that the net proceeds we will receive from the sale of the \$\) million aggregate principal amount of Notes in this offering will be approximately \$\) million assuming a public offering price of 100% of par, after deducting the underwriting discount of \$\) million payable by us and estimated offering expenses of approximately \$200,000 payable by us.

We expect to use the net proceeds from this offering to pay down outstanding indebtedness under our revolving credit facilities, and for general corporate purposes, including working capital requirements. However, through reborrowing under our revolving credit facilities, we intend to make investments in debt or equity securities consistent with our investment objective, acquisitions and other general corporate purposes. We are continuously identifying, reviewing and, to the extent consistent with our investment objective, funding new investments. As a result, we typically raise capital as we deem appropriate to fund such new investments.

Under the Senior Credit Facility, which matures in July 2016 and generally bears interest at LIBOR plus 2.50%, we had \$145 million outstanding as of November 6, 2012. Under the Credit Facility II, which matures in December 2015 and generally bears interest at LIBOR plus 2.75%, there was \$52.5 million outstanding as of November 6, 2012. Under the Senior Secured Notes, which mature in May 2017 and bear interest at a fixed interest rate of 5.875%, we had \$75 million outstanding as of November 6, 2012. For additional information regarding the Credit Facilities and the Senior Secured Notes, see Management s Discussion and Analysis of Financial Condition and Results of Operations Liquidity and Capital Resources in this prospectus supplement.

Affiliates of the underwriters are lenders under our revolving credit facilities. Accordingly, affiliates of certain of the underwriters may receive more than 5% of the net proceeds of this offering to the extent such proceeds are used to repay outstanding indebtedness under our revolving credit facilities.

We estimate that it will take three to six months for us to substantially invest the net proceeds of this offering in new investments, depending on the availability of attractive opportunities and market conditions. However, we can offer no assurance that we will be able to achieve this goal. We expect that it may take more than three months to invest all of the net proceeds of this offering, in part because investments in private companies often require substantial research and due diligence.

Pending these uses, we will invest such net proceeds primarily in cash, cash equivalents, and U.S. government securities and other high-quality debt investments that mature in one year or less. The management fee payable by us to our investment adviser will not be reduced while our assets are invested in such securities.

S-22

MANAGEMENT S DISCUSSION AND ANALYSIS OF

FINANCIAL CONDITION AND RESULTS OF OPERATIONS

The information contained in this section should be read in conjunction with the Selected Financial and Other Data and our Financial Statements and notes thereto appearing elsewhere in this prospectus supplement.

Overview

Solar Capital, a Maryland corporation formed in November 2007, is a closed-end, externally managed, non-diversified management investment company that has elected to be treated as a BDC under the 1940 Act. In addition, for tax purposes we have elected to be treated as a RIC under Subchapter M of the Code. In February 2010, we completed our initial public offering and a concurrent private offering of shares to management.

We invest primarily in U.S. middle market companies, where we believe the supply of primary capital is limited and the investment opportunities are most attractive. Our investment objective is to generate both current income and capital appreciation through debt and equity investments. We invest primarily in leveraged middle market companies in the form of senior secured loans, mezzanine loans and equity securities. From time to time, we may also invest in public companies that are thinly traded. Our business model is focused primarily on the direct origination of investments through portfolio companies or their financial sponsors. Our investments generally range between \$20 million and \$100 million each, although we expect that this investment size will vary proportionately with the size of our capital base. We are managed by Solar Capital Partners, LLC. Solar Capital Management, LLC provides the administrative services necessary for us to operate.

In addition, we may invest a portion of our portfolio in other types of investments, which we refer to as opportunistic investments, which are not our primary focus but are intended to enhance our overall returns. These investments may include, but are not limited to, direct investments in public companies that are not thinly traded and securities of leveraged companies located in select countries outside of the United States.

As of September 30, 2012, our investments totaled \$1.17 billion and our net asset value was \$877.6 million. Our portfolio was comprised of debt and equity investments in 41 portfolio companies and our income producing assets, which represented 93.8% of our total portfolio at fair value, had a weighted average annualized yield on a fair value basis of approximately 13.9%.

Recent Developments

Dividend

On November 1, 2012, our board of directors declared a quarterly dividend of \$0.60 per share payable on January 3, 2013 to holders of record as of December 20, 2012. We expect the dividend to be paid from taxable earnings with specific tax characteristics reported to stockholders after the end of the calendar year.

Critical Accounting Policies

The preparation of financial statements and related disclosures in conformity with GAAP requires management to make estimates and assumptions that affect the reported amounts of assets and liabilities, disclosure of contingent assets and liabilities at the date of the financial statements, and revenues and expenses during the periods reported. Actual results could materially differ from those estimates. We have identified the following items as critical accounting policies.

S-23

Valuation of Portfolio Investments

We conduct the valuation of our assets, pursuant to which our net asset value is determined, at all times consistent with GAAP, and the 1940 Act. Our valuation procedures are set forth in more detail below:

Securities for which market quotations are readily available on an exchange are valued at the closing price on the day of valuation. We may also obtain quotes with respect to certain of our investments from pricing services or brokers or dealers in order to value assets. When doing so, we determine whether the quote obtained is sufficient according to GAAP to determine the fair value of the security. If determined reliable, we use the quote obtained.

Securities for which reliable market quotations are not readily available or for which the pricing source does not provide a valuation or methodology or provides a valuation or methodology that, in the judgment of our investment adviser or board of directors, does not represent fair value, shall be valued as follows: (i) each portfolio company or investment is initially valued by the investment professionals responsible for the portfolio investment; (ii) preliminary valuation conclusions are documented and discussed with our senior management; (iii) independent third-party valuation firms engaged by, or on behalf of, the board of directors will conduct independent appraisals and review management s preliminary valuations and make their own assessment for all material assets; (iv) the board of directors will discuss valuations and determine the fair value of each investment in our portfolio in good faith based on the input of the investment adviser and, where appropriate, the respective third-party valuation firms.

The recommendation of fair value will generally be based on the following factors, as relevant:

the nature and realizable value of any collateral including credit risk;

the portfolio company s ability to make payments;

the portfolio company s earnings and discounted cash flow;

the markets in which the issuer does business and; and

comparisons to publicly traded securities.

Securities for which market quotations are not readily available or for which a pricing source is not sufficient may include, but are not limited to, the following:

private placements and restricted securities that do not have an active trading market;

Lagar Filling. Colar Capital Ltd. 1 of th 407
securities whose trading has been suspended or for which market quotes are no longer available;
debt securities that have recently gone into default and for which there is no current market;
securities whose prices are stale;
securities affected by significant events; and
securities that the investment adviser believes were priced incorrectly.
Determination of fair value involves subjective judgments and estimates. Accordingly, the notes to our financial statements express the uncertainty with respect to the possible effect of such valuations, and any change in such valuations, on our financial statements.
GAAP fair value measurement guidance classifies the inputs used to measure these fair values into the following hierarchy:
Level 1. Financial assets and liabilities whose values are based on unadjusted quoted prices for identical assets or liabilities in an active market that the Company has the ability to access (examples include active exchange-traded equity securities, exchange-traded derivatives, and most U.S. Government and agency securities).

S-24

41

Level 2. Financial assets and liabilities whose values are based on quoted prices in markets that are not active or model inputs that are observable either directly or indirectly for substantially the full term of the asset or liability. Level 2 inputs include the following:

- a) Quoted prices for similar assets or liabilities in active markets;
- b) Quoted prices for identical or similar assets or liabilities in non-active markets (examples include corporate and municipal bonds, which trade infrequently);
- c) Pricing models whose inputs are observable for substantially the full term of the asset or liability (examples include most over-the-counter derivatives, including foreign exchange forward contracts); and
- d) Pricing models whose inputs are derived principally from or corroborated by observable market data through correlation or other means for substantially the full term of the asset or liability.

Level 3. Financial assets and liabilities whose values are based on prices or valuation techniques that require inputs that are both unobservable and significant to the overall fair value measurement. These inputs reflect management s own assumptions about the assumptions a market participant would use in pricing the asset or liability (examples include certain of our private debt and equity investments) and long-dated or complex derivatives (including certain equity and currency derivatives).

Fair Value Measurements

As of September 30, 2012

	Level 1	Level 2	Level 3	Total
Assets:				
Bank Debt/Senior Secured Loans		25,920	450,597	476,517
Subordinated Debt / Corporate Notes		30,076	464,518	494,594
Preferred Equity			147,852	147,852
Common Equity / Partnership Interests / Warrants	6,340		45,324	51,664
Derivative assets interest rate caps		30		30
Liabilities:				
The Facility and Private Notes			210,907	210,907

At September 30, 2012, the fair value of investments classified as Level 3 was approximately \$1,108 million or 92.3% of total assets. There were no investments transferred in or out of Level 3 during the 3rd quarter of 2012.

Revenue Recognition

Our revenue recognition policies are as follows:

Sales: Gains or losses on the sale of investments are calculated by using the specific identification method.

Interest Income: Interest income, adjusted for amortization of premium and accretion of discount, is recorded on an accrual basis. Origination, closing and/or commitment fees associated with investments in portfolio companies are accreted into interest income over the respective terms of the applicable loans. Upon the prepayment of a loan or debt security, any prepayment penalties and unamortized loan origination, closing and commitment fees are recorded as part of interest income. We have loans in our portfolio that contain a PIK provision. PIK interest is accrued at the contractual rates and added to the loan principal on the reset dates.

Non-accrual: Loans are placed on non-accrual status when principal or interest payments are past due 30 days or more or when there is reasonable doubt that principal or interest will be collected. Accrued interest is

S-25

generally reversed when a loan is placed on non-accrual status. Interest payments received on non-accrual loans may be recognized as income or applied to principal depending upon management s judgment about ultimate collectability of principal. Non-accrual loans are restored to accrual status when past due principal and interest is paid and, in management s judgment, are likely to remain current.

Payment-in-Kind Interest

We have investments in our portfolio which contain a PIK interest provision. Over time, PIK interest increases the principal balance of the investment, but is recorded as interest income. For us to maintain our status as a RIC, substantially all of this income must be paid out to stockholders in the form of dividends, even though we have not currently collected cash with respect to the PIK interest.

New Accounting Pronouncements and Accounting Standards Updates

In May 2011, the Financial Accounting Standards Board issued Accounting Standards Update (ASU) 2011-04, Fair Value Measurement (Topic 820): Amendments to Achieve Common Fair Value Measurement and Disclosure Requirements in U.S. GAAP and IFRSs (ASU 2011-04). ASU 2011-04 was issued concurrently with International Financial Reporting Standards No. 13 (IFRS 13), Fair Value Measurements, to provide largely identical guidance about fair value measurement and disclosure requirements as is currently required under ASU 2010-06, Fair Value Measurements and Disclosures (Topic 820). The new standards did not extend the use of fair value but, rather, provided guidance about how fair value should be applied where it already is required or permitted under IFRS or GAAP. For GAAP, most of the changes were clarifications of existing guidance or wording changes to align with IFRS 13. ASU 2011-04 eliminated the concepts of in-use and in-exchange when measuring fair value of all financial instruments. For Level 3 fair value measurements, the ASU requires that our disclosure include quantitative information about significant unobservable inputs, a qualitative discussion about the sensitivity of the fair value measurement to changes in the unobservable inputs and the interrelationship between inputs, and a description of our valuation process. Public companies were required to apply ASU 2011-04 prospectively for interim and annual periods beginning after December 15, 2011. The adoption of ASU 2011-04 did not have a significant impact on the Company s financial statements or its disclosures.

Portfolio Investments

The total value of our investments was approximately \$1.17 billion and \$1.05 billion at September 30, 2012 and December 31, 2011, respectively. During the three months ended September 30, 2012, we invested approximately \$27.2 million in two new portfolio companies and \$0.2 million in one existing portfolio company. During the nine months ended September 30, 2012, we originated approximately \$191.8 million of investments in seven new portfolio companies and approximately \$89.9 million was invested in six existing portfolio companies.

In certain instances, we receive payments on our debt investments based on scheduled amortization of the outstanding balances. In addition, we may receive repayments of certain debt investments prior to their scheduled maturity date. The frequency or volume of these repayments may fluctuate significantly from period to period. Our portfolio activity may reflect sales of securities. For the three months ended September 30, 2012, we had approximately \$64.5 million in debt investments repaid as well as \$7.0 million of investments sold. For the nine months ended September 30, 2012, we had approximately \$176.7 million in debt investments repaid and sales of securities of approximately \$36.4 million.

At September 30, 2012, we had investments in 41 portfolio companies that include debt and preferred securities in 37 portfolio companies, totaling approximately \$1.12 billion, and equity investments in seven portfolio companies, totaling approximately \$51.7 million. At

December 31, 2011, we had investments in 42 portfolio companies that include debt and preferred securities of 34 portfolio companies, totaling approximately \$973.9 million, and equity investments in seven portfolio companies, totaling approximately \$71.1 million.

S-26

The following table shows the fair value of our portfolio of investments by asset class as of September 30, 2012 and December 31, 2011 (in thousands):

	Septemb	September 30, 2012		er 31, 2011
	Cost	Fair Value	Cost	Fair Value
Bank Debt/Senior Secured Loans	\$ 484,350	\$ 476,517	\$ 426,201	\$ 412,396
Subordinated Debt/Corporate Notes	508,558	494,594	604,157	546,859
Preferred Equity	148,921	147,852	15,107	14,664
Common Equity/Partnership Interests/Warrants	88,430	51,664	107,108	71,124
Total	\$ 1,230,259	\$ 1,170,627	\$ 1,152,573	\$ 1,045,043

As of September 30, 2012, the Company had two non-accrual assets with a total market value of \$20,725. As of December 31, 2011, there was one non-accrual asset with a market value of \$5,875.

As of September 30, 2012 and December 31, 2011, the weighted average yield on income producing investments in our portfolio based on fair market value was approximately 13.9% and 14.2%, respectively. The weighted average yield on income producing investments in our portfolio based on cost was approximately 13.9% and 13.2%, respectively.

Results of Operations for the Three and Nine Months Ended September 30, 2012 compared to the Three and Nine Months Ended September 30, 2011

Investment Income

For the three and nine months ended September 30, 2012, gross investment income totaled \$40.6 million and \$111.8 million, respectively. For the three and nine months ended September 30, 2011, gross investment income totaled \$35.3 million and \$102.9 million, respectively. The increase in gross investment income for the three and nine months ended September 30, 2012 as compared to the three and nine months ended September 30, 2011 was primarily due to a larger average earning asset base partially offset by a slightly lower weighted average yield on the comparative portfolios.

Expenses

Total expenses, including income taxes, totaled \$18.4 million and \$54.0 million, respectively, for the three and nine months ended September 30, 2012, of which \$11.6 million and \$31.5 million, respectively, were base management fees and performance-based incentive fees and \$3.5 million and \$15.2 million, respectively, were interest and other debt expenses. Administrative services and other general and administrative expenses totaled \$3.2 million and \$7.0 million, respectively, for the three and nine months ended September 30, 2012. Total expenses, including income taxes, totaled \$14.6 million and \$41.7 million, respectively, for the three and nine months ended September 30, 2011, of which \$10.5 million and \$30.6 million, respectively, were base management fees and performance -based incentive fees and \$2.2 million and \$6.2 million, respectively, were interest and other debt expenses. Administrative services and other general and administrative expenses totaled \$1.6 million and \$4.1 million, respectively, for the three and nine months ended September 30, 2011. Expenses consist of base

investment advisory and management fees, insurance expenses, administrative services fees, legal fees, directors fees, audit and tax services expenses, and other general and administrative expenses. The increase in expenses from the September 2012 periods to the September 2011 periods was primarily due to an increase in interest and related expenses associated with the establishment of a new credit facility and the issuance of the Senior Secured Notes, together with a larger average outstanding debt balance relative to comparative periods. In addition, higher administrative services and other general and administrative expenses were primarily related to higher legal, insurance and tax services expense.

S-27

Net Investment Income

The Company s net investment income totaled \$22.3 million and \$57.7 million, or \$0.60 and \$1.57, on a per average share basis, respectively, for the three and nine months ended September 30, 2012. The Company s net investment income totaled \$20.7 million and \$61.2 million, or \$0.57 and \$1.68 on a per average share basis, respectively, for the three and nine months ended September 30, 2011.

Net Realized Gains (Losses)

Net realized gains (losses) for the three and nine months ended September 30, 2012 were \$0.4 million and (\$9.6) million, respectively. For the three and nine months ended September 30, 2011, net realized gains (losses) totaled \$2.1 million and (\$2.3) million, respectively. Net realized gains were not significant for the three months ended September 30, 2012 but net realized losses for the nine month period ended September 30, 2012 were primarily derived from the recapitalization of our investment in DSW Group and select sales of a portion of our holdings of NXP Semiconductors. Realized losses incurred upon the exit of these investments reversed out previously reported unrealized losses. Net realized gains and net realized losses for the three and nine months ended September 30, 2011, respectively, were primarily derived from selected exits of outperforming and underperforming investments.

Net Unrealized Appreciation (Depreciation) on Investments, Foreign Currencies and Derivatives

For the three and nine months ended September 30, 2012, the net change in unrealized appreciation (depreciation) on the Company s investments, cash equivalents, foreign currencies and other assets and liabilities totaled \$7.6 million and \$44.4 million, respectively. For the three and nine months ended September 30, 2011, the net change in unrealized appreciation (depreciation) on the Company s investments, cash equivalents, foreign currencies and other assets and liabilities totaled (\$74.8) million and (\$49.4) million, respectively. For the three and nine months ended September 30, 2012, unrealized appreciation was derived from a general tightening of credit spreads and modestly improved overall health of the investment portfolio. For the three and nine months ended September 30, 2011, unrealized depreciation was derived from a temporary spike in credit spreads and generally weaker market conditions during the period.

Net Increase (Decrease) in Net Assets Resulting From Operations

For the three and nine months ended September 30, 2012, the Company had a net increase in net assets resulting from operations of \$30.2 million and \$92.5 million, respectively. For the three months ended September 30, 2011, the Company had a net decrease in net assets resulting from operations of \$51.9 million. For the nine months ended September 30, 2011, the Company had a net increase in net assets resulting from operations of \$9.5 million. For the three and nine months ended September 30, 2012 earnings per average share were \$0.82 and \$2.52, respectively. Losses per average share were \$1.42 for the three months ended September 30, 2011. For the nine months ended September 30, 2011, earnings per average share totaled \$0.26.

Liquidity and Capital Resources

The Company s liquidity and capital resources are generated and generally available through the Credit Facilities, through cash flows from operations, investment sales, repayments of senior and subordinated loans, income earned on investments and cash equivalents, and we expect periodic follow-on equity and/or debt offerings. We may from time to time issue such securities in either public or private offerings. The issuance of debt or equity securities will depend on future market conditions, funding needs and other factors and there can be no assurance that any such issuance will occur or be successful. The primary use of existing funds and any funds raised in the future is expected to be for investments in portfolio companies, repayment of indebtedness, cash distributions to our shareholders, or for other general corporate purposes.

S-28

On August 23, 2012, the Company entered into its most recent follow-on public equity offering of 2.0 million shares of common stock at \$22.51 per share raising approximately \$45.0 million in proceeds. In the future, the Company may raise additional equity or debt capital, among other considerations.

At September 30, 2012 and December 31, 2011, we had cash and cash equivalents of approximately \$13.0 million and \$11.8 million, respectively. Cash (used) and provided by operating activities for the nine months ended September 30, 2012 and 2011 was approximately (\$15.7) million and \$30.9 million, respectively. We expect that all current liquidity needs will be met with cash flows from operations and other activities.

Credit Facilities and Senior Secured Notes In June 2012, Solar Capital Ltd. entered into the Senior Credit Facility, which was then comprised of \$450 million of multi-currency revolving credit and a \$35 million term loan. In August 2012, the Company added \$40 million under the Senior Credit Facility is accordion feature split \$25 million in revolving credit commitments and \$15 million in a term loan. Borrowings bear interest at a rate per annum equal to the base rate plus 2.50% or the alternate base rate plus 1.50% and has no LIBOR floor requirement. The increased Senior Credit Facility matures in July 2016 and includes a ratable amortization in the fourth year. With additional new lenders or the increase in commitments of current lenders, the Senior Credit Facility may be increased up to \$800 million. The Senior Credit Facility contains certain customary affirmative and negative covenants and events of default. In addition, the Senior Credit Facility contains certain financial covenants that among other things, require the Company to maintain a minimum shareholder is equity and a minimum asset coverage ratio. The Company will also pay issuers of term loans quarterly in arrears a commitment fee at the rate of 0.25% per annum on the average daily outstanding balance. In conjunction with the establishment of the Senior Credit Facility, a predecessor facility and term loan were retired.

On May 10, 2012, the Company closed a private offering of \$75,000 of the Senior Secured Notes with a fixed interest rate of 5.875% and a maturity date of May 10, 2017. Interest on the Senior Secured Notes is due semi-annually on May 10th and November 10th. The Senior Secured Notes were issued in a private placement only to qualified institutional buyers pursuant to Rule 144A under the Securities Act of 1933, as amended.

On December 17, 2010, we established the Credit Facility II with Wells Fargo Securities, LLC acting as administrative agent. In connection with the Credit Facility II, our wholly-owned financing subsidiary, SC Funding II, as borrower, entered into a Loan and Servicing Agreement whereby we transferred certain loans we have originated or acquired or will originate or acquire from time to time to SC Funding II via a Purchase and Sale Agreement. The Credit Facility II, as amended, among other things, matures on December 17, 2015 and generally bears interest based on LIBOR plus 2.75%. The Credit Facility II is secured by all of the assets held by SC Funding II. Under the Credit Facility II, Solar and SC Funding II, as applicable, have made certain customary representations and warranties, and are required to comply with various covenants, reporting requirements and other customary requirements for similar credit facilities. The Credit Facility II includes usual and customary events of default for credit facilities of this nature.

Certain covenants may restrict our business activities, including limitations that could hinder our ability to finance additional loans and investments or to make the distributions required to maintain our status as a RIC under Subchapter M of the Code.

Contractual Obligations

A summary of our significant contractual payment obligations is as follows as of September 30, 2012:

Payments Due by Period

		Less than			More Than
(in millions)	Total	1 Year	1-3 Years	3-5 Years	5 Years
Senior secured revolving credit facilities(1)	\$ 123.4	\$	\$	\$ 123.4	\$
Senior Secured Notes	\$ 75.0	\$	\$	\$ 75.0	\$
Term Loan	\$ 50.0	\$	\$	\$ 50.0	\$

S-29

(1) As of September 30, 2012, we had approximately \$452 million of unused borrowing capacity under our credit facilities.

We have certain commitments pursuant to our Investment Advisory and Management Agreement entered into with Solar Capital Partners, LLC. We have agreed to pay a fee for investment advisory and management services consisting of two components—a base management fee and an incentive fee. Payments under the Investment Advisory and Management Agreement are equal to (1) a percentage of the value of our average gross assets and (2) a two-part incentive fee. We have also entered into a contract with Solar Capital Management, LLC to serve as our administrator. Payments under the Administration Agreement are equal to an amount based upon our allocable portion of Solar Capital Management, LLC s overhead in performing its obligations under the agreement, including rent, fees, and other expenses inclusive of our allocable portion of the compensation of our chief financial officer and any administrative staff.

Off-Balance Sheet Arrangements

In the normal course of its business, we trade various financial instruments and may enter into various investment activities with off-balance sheet risk, which include forward foreign currency contracts. Generally, these financial instruments represent future commitments to purchase or sell other financial instruments at specific terms at future dates. These financial instruments contain varying degrees of off-balance sheet risk whereby changes in the market value or our satisfaction of the obligations may exceed the amount recognized in our Consolidated Statement of Assets and Liabilities.

Distributions and Dividends

The following table reflects the cash distributions, including dividends and returns of capital, if any, per share that we have declared on our common stock since our initial public offering:

Date Declared	Record Date	Payment Date	Amount
Fiscal 2012			
November 1, 2012	December 20, 2012	January 3, 2013	\$ 0.60
July 31, 2012	September 20, 2012	October 2, 2012	\$ 0.60
May 1, 2012	June 19, 2012	July 3, 2012	0.60
February 22, 2012	March 20, 2012	April 3, 2012	0.60
T. 10010			
Total 2012			\$ 2.40
Fiscal 2011			
November 1, 2011	December 15, 2011	December 29, 2011	\$ 0.60
August 2, 2011	September 20, 2011	October 4, 2011	0.60
May 2, 2011	June 17, 2011	July 5, 2011	0.60
March 1, 2011	March 17, 2011	April 4, 2011	0.60
Total 2011			\$ 2.40
Fiscal 2010			
November 2, 2010	December 17, 2010	December 30, 2010	\$ 0.60
August 3, 2010	September 17, 2010	October 4, 2010	0.60
May 4, 2010	June 17, 2010	July 2, 2010	0.60
January 26, 2010	March 18, 2010	April 1, 2010	0.34*

Total 2010 \$ 2.14

* Partial period dividend of \$0.60 per share prorated for the number of days that remained in the quarter after our initial public offering.

S-30

Tax characteristics of all dividends will be reported to shareholders on Form 1099 after the end of each calendar year. Future quarterly dividends, if any, will be determined by our board of directors.

We have elected to be taxed as a RIC under Subchapter M of the Code. To maintain our RIC status, we must distribute at least 90% of our ordinary income and realized net short-term capital gains in excess of realized net long-term capital losses, if any, out of the assets legally available for distribution. In addition, although we currently intend to distribute net realized capital gains (net long-term capital gains in excess of short-term capital losses), if any, at least annually, out of the assets legally available for such distributions, we may in the future decide to retain such capital gains for investment.

We maintain an opt out dividend reinvestment plan for our common stockholders. As a result, if we declare a dividend, then stockholders cash dividends will be automatically reinvested in additional shares of our common stock, unless they specifically opt out of the dividend reinvestment plan so as to receive cash dividends.

Related Parties

We have entered into a number of business relationships with affiliated or related parties, including the following:

We have entered into an Investment Advisory and Management Agreement with Solar Capital Partners, LLC. Mr. Gross, our chairman and chief executive officer, is the managing member and a senior investment professional of, and has financial and controlling interests in, Solar Capital Partners, LLC. In addition, Mr. Spohler, our chief operating officer is a partner and a senior investment professional of, and has financial interests in, Solar Capital Partners, LLC.

Solar Capital Management, LLC provides us with the office facilities and administrative services necessary to conduct day-to-day operations pursuant to our Administration Agreement. We reimburse Solar Capital Management, LLC for the allocable portion of overhead and other expenses incurred by it in performing its obligations under the Administration Agreement, including rent, the fees and expenses associated with performing compliance functions, and the compensation of our chief compliance officer, our chief financial officer and any administrative support staff. Solar Capital Partners, LLC, our Investment Adviser, is the sole member of and controls Solar Capital Management, LLC.

We have entered into a license agreement with Solar Capital Partners, LLC, pursuant to which Solar Capital Partners, LLC has granted us a non-exclusive, royalty-free license to use the name Solar Capital.

Solar Capital Partners, LLC and its affiliates may also manage other funds in the future that may have investment mandates that are similar, in whole and in part, with ours. For example, Solar Capital Partners, LLC presently serves as investment adviser to Solar Senior Capital Ltd., a publicly traded BDC, which to focuses on investing primarily in senior secured loans, including first lien, unitranche and second lien debt instruments. In addition, Michael S. Gross, our chairman and chief executive officer, Bruce Spohler, our chief operating officer, and Richard Peteka, our chief financial officer, serve in similar capacities for Solar Senior Capital Ltd.

Solar Capital Partners, LLC and its affiliates may determine that an investment is appropriate for us and for one or more of those other funds. In such event, depending on the availability of such investment and other appropriate factors, Solar Capital Partners, LLC or its affiliates may determine that we should invest side-by-side with one or more other funds. Any such investments will be made only to the extent permitted by

applicable law and interpretive positions of the SEC and its staff, and consistent with Solar Capital Partners, LLC s allocation procedures.

In addition, we have adopted a formal code of ethics that governs the conduct of our officers and directors. Our officers and directors also remain subject to the duties imposed by both the 1940 Act and the Maryland General Corporation Law.

S-31

UNITED STATES FEDERAL INCOME TAX CONSEQUENCES

The following discussion is a general summary of the material United States federal income tax considerations (and, in the case of a non-U.S. holder (as specifically defined for United States federal estate tax purposes), the material United States federal estate tax consequences) applicable to an investment in the Notes. This summary does not purport to be a complete description of the income tax considerations applicable to such an investment. The discussion is based upon the Internal Revenue Code of 1986, as amended (the Code), Treasury Regulations, and administrative and judicial interpretations, each as of the date of this prospectus supplement and all of which are subject to change, potentially with retroactive effect. You should consult your own tax advisor with respect to tax considerations that pertain to your purchase, ownership and disposition of our Notes.

This discussion deals only with Notes held as capital assets within the meaning of Section 1221 of the Code and does not purport to deal with persons in special tax situations, such as financial institutions, insurance companies, regulated investment companies, real estate investment trusts, controlled foreign corporations and passive foreign investment companies (and shareholders of such corporations), dealers in securities or currencies, traders in securities, former citizens of the United States, persons holding the Notes as a position in a straddle, hedge, constructive sale transaction or conversion transaction for tax purposes, entities that are tax-exempt for United States federal income tax purposes, retirement plans, individual retirement accounts, tax-deferred accounts, persons subject to the alternative minimum tax, pass-through entities (including partnerships and entities and arrangements classified as partnerships for United States federal income tax purposes) and beneficial owners of pass-through entities, or U.S. holders (as defined below) whose functional currency is not the U.S. dollar. It also does not deal with beneficial owners of the Notes other than original purchasers of the Notes who acquire the Notes in this offering for a price equal to their original issue price (*i.e.*, the first price at which a substantial amount of the notes is sold other than to bond houses, brokers, or similar persons or organizations acting in the capacity of underwriters, placement agents or wholesalers). If you are considering purchasing the Notes, you should consult your own tax advisor concerning the application of the United States federal tax laws to you in light of your particular situation, as well as any consequences to you of purchasing, owning and disposing of the Notes under the laws of any other taxing jurisdiction.

For purposes of this discussion, the term U.S. holder means a beneficial owner of a Note that is, for United States federal income tax purposes, (i) an individual citizen or resident of the United States, (ii) a corporation or other entity treated as a corporation for United States federal income tax purposes, created or organized in or under the laws of the United States or of any political subdivision thereof, (iii) a trust (a) subject to the control of one or more United States persons and the primary supervision of a court in the United States, or (b) that has a valid election (under applicable Treasury Regulations) to be treated as a United States person, or (iv) an estate the income of which is subject to United States federal income taxation regardless of its source. The term non-U.S. holder means a beneficial owner of a Note that is neither a U.S. holder nor a partnership (including an entity or arrangement treated as a partnership for United States federal income tax purposes). An individual may, subject to exceptions, be deemed to be a resident alien, as opposed to a non-resident alien, by, among other ways, being present in the United States (i) on at least 31 days in the calendar year, and (ii) for an aggregate of at least 183 days during a three-year period ending in the current calendar year, counting for such purposes all of the days present in the current year, one-third of the days present in the immediately preceding year, and one-sixth of the days present in the second preceding year. Resident aliens are subject to United States federal income tax as if they were United States citizens.

If a partnership (including an entity or arrangement treated as a partnership for United States federal income tax purposes) holds any Notes, the United States federal income tax treatment of a partner of the partnership generally will depend upon the status of the partner, the activities of the partnership and certain determinations made at the partner level. Partners of partnerships holding Notes should consult their own tax advisors.

S-32

Taxation of Note Holders

Under present law, we are of the opinion that the Notes will constitute indebtedness of us for United States federal income tax purposes, which the below discussion assumes. We intend to treat all payments made with respect to the Notes consistent with this characterization.

Taxation of U.S. Holders

Payments or accruals of interest on a Note generally will be taxable to a U.S. holder as ordinary interest income at the time they are received (actually or constructively) or accrued, in accordance with the U.S. holder s regular method of tax accounting.

Upon the sale, exchange, redemption or retirement of a Note, a U.S. holder generally will recognize capital gain or loss equal to the difference between the amount realized on the sale, exchange, redemption or retirement (excluding amounts representing accrued and unpaid interest, which are treated as ordinary income to the extent not previously included in income) and the U.S. holder s adjusted tax basis in the Note. A U.S. holder s adjusted tax basis in a Note generally will equal the U.S. holder s initial investment in the Note. Capital gain or loss generally will be long-term capital gain or loss if the Note was held for more than one year. Long-term capital gains recognized by individuals and certain other non-corporate U.S. holders generally are eligible for reduced rates of taxation. The distinction between capital gain or loss and ordinary income or loss is also important in other contexts; for example, for purposes of the limitations on a U.S. holder s ability to offset capital losses against ordinary income.

Unearned Income Medicare Contribution

After December 31, 2012, a tax of 3.8 percent will be imposed on the amount of net investment income, in the case of an individual, or undistributed net investment income, in the case of an estate or trust (other than a charitable trust), which exceeds certain threshold amounts. Net investment income as defined for United States federal Medicare contribution purposes generally includes interest payments and gain recognized from the sale or other disposition of the Notes. Qualified pension trusts, which are not subject to income taxes generally, and foreign individuals will not be subject to this tax. U.S. holders should consult their own tax advisors regarding the effect, if any, of this tax on their ownership and disposition of the Notes.

Taxation of Non-U.S. Holders

A non-U.S. holder generally will not be subject to United States federal income or withholding taxes on payments of principal or interest on a Note provided that (i) income on the Note is not effectively connected with the conduct by the non-U.S. holder of a trade or business within the United States, (ii) the non-U.S. holder is not a controlled foreign corporation related to the Company through stock ownership, (iii) the non-U.S. holder is not a bank receiving interest described in Section 881(c)(3)(A) of the Code, (iv) the non-U.S. holder does not own (directly or indirectly, actually or constructively) 10% or more of the total combined voting power of all classes of stock of the Company, and (v) the U.S. payer of interest does not have actual knowledge or reason to know that such holder is a U.S. person and the non-U.S. holder provides a statement on an Internal Revenue Service (IRS) Form W-8BEN (or substantially similar substitute form) signed under penalties of perjury that includes its name and address and certifies that it is not a United States person in compliance with applicable requirements, or satisfies documentary evidence requirements for establishing that it is a non-U.S. holder.

A non-U.S. holder that is not exempt from tax under these rules generally will be subject to United States federal income tax withholding on payments of interest on the Notes at a rate of 30% unless (i) the income is effectively connected with the conduct of a United States trade or business and the non-U.S. holder has provided a properly executed IRS Form W-8ECI (or substantially similar substitute form), in which case the interest will be subject to United States federal income tax on a net income basis as applicable to U.S. holders generally (unless an applicable income tax treaty provides otherwise), or (ii) an applicable income tax treaty provides for a lower rate of, or exemption from, withholding tax.

S-33

In the case of a non-U.S. holder that is a corporation and that receives income that is effectively connected with the conduct of a United States trade or business, such income may also be subject to a branch profits tax (which is generally imposed on a non-U.S. corporation on the actual or deemed repatriation from the United States of earnings and profits attributable to a United States trade or business) at a 30% rate. The branch profits tax may not apply (or may apply at a reduced rate) if the non-U.S. holder is a qualified resident of a country with which the United States has an income tax treaty.

To claim the benefit of an income tax treaty or to claim exemption from withholding because income is effectively connected with a United States trade or business, the non-U.S. holder must timely provide the appropriate, properly executed IRS forms. These forms may be required to be periodically updated. Also, a non-U.S. holder who is claiming the benefits of a treaty may be required to obtain a United States taxpayer identification number and to provide certain documentary evidence issued by foreign governmental authorities to prove residence in the foreign country.

Generally, a non-U.S. holder will not be subject to United States federal income or withholding taxes on any amount that constitutes capital gain upon the sale, exchange, redemption or retirement of a Note, provided the gain is not effectively connected with the conduct of a trade or business in the United States by the non-U.S. holder (or, if required by an applicable income tax treaty, is not attributable to a United States permanent establishment maintained by the non-U.S. holder). Certain other exceptions or special rules may be applicable, and a non-U.S. holder should consult its tax advisor in this regard.

Estate Tax

A Note that is held by an individual who, at the time of death, is not a citizen or resident of the United States (as specially defined for United States federal estate tax purposes) generally will not be subject to the United States federal estate tax, unless, at the time of death, (i) such individual directly or indirectly, actually or constructively, owns 10% or more of the total combined voting power of all classes of our stock entitled to vote within the meaning of Section 871(h)(3) of the Code and the Treasury Regulations thereunder or (ii) such individual s interest in the Notes is effectively connected with the individual s conduct of a United States trade or business.

Information Reporting and Backup Withholding

A U.S. holder (other than an exempt recipient, including a corporation and certain other persons who, when required, demonstrate their exempt status) generally will be subject to information reporting requirements with respect to payments of principal or interest on, and proceeds from the sale, exchange, redemption or retirement of, the Notes. In general, if a non-corporate U.S. holder subject to information reporting fails to furnish a correct taxpayer identification number or otherwise fails to comply with applicable backup withholding requirements, backup withholding at the applicable rate may apply.

Information returns, including a Form 1042-S, will be filed with the IRS in connection with interest payments on the Notes to a non-U.S. holder, even if the non-U.S. holder is exempt from withholding tax. Copies of the information returns reporting the payments and amounts withheld, if any, may also be made available to the tax authorities in the country where the non-U.S. holder is resident under the provisions of an applicable income tax treaty or agreement. In addition, backup withholding tax and certain other information reporting requirements apply to payments of interest and certain reportable payments, unless an exemption applies. Backup withholding and other information reporting will not apply to payments made to a non-U.S. holder if the non-U.S. holder has provided under penalties of perjury the required certification of such holder s non-United States person status (and the payor does not have actual knowledge or reason to know that the non-U.S. holder is a U.S. holder) or if the non-U.S. holder is an exempt recipient. The certification procedures required to claim the exemption from withholding tax on interest

described above will satisfy the certification requirements necessary to avoid backup withholding and other information reporting as well.

S-34

If a non-U.S. holder sells or redeems a Note through the U.S. office of a broker, the proceeds from such sale or redemption will be subject to information reporting and backup withholding unless such holder provides a withholding certificate or other appropriate documentary evidence establishing that the holder is not a U.S. holder to the broker and such broker does not have actual knowledge or reason to know that such holder is a U.S. holder, or the holder is an exempt recipient eligible for an exemption from information reporting and backup withholding. If a non-U.S. holder sells or redeems a Note through the foreign office of a broker who is a U.S. person or has certain enumerated connections with the United States, the proceeds from such sale or redemption will be subject to information reporting unless the holder provides to such broker a withholding certificate or other appropriate documentary evidence establishing that the holder is not a U.S. holder and such broker does not have actual knowledge or reason to know that such evidence is false, or the holder is an exempt recipient eligible for an exemption from information reporting. In circumstances where information reporting by the foreign office of such a broker is required, backup withholding will be required only if the broker has actual knowledge that the holder is a U.S. holder.

You should consult your tax advisor regarding the qualification for an exemption from backup withholding and information reporting and the procedures for obtaining such an exemption, if applicable. The amount of any backup withholding from a payment to a holder generally will be allowed as a credit against such holder s United States federal income tax liability and may entitle the holder to a refund, provided that the required information is timely furnished to the IRS.

Foreign Account Tax Compliance Act

Legislation enacted in 2010 imposes a United States federal withholding tax of 30% on payments of interest or gross proceeds from the disposition of a debt instrument paid after December 31, 2012 to certain non-U.S. entities, including certain foreign financial institutions and investment funds, unless such non-U.S. entity complies with certain reporting requirements regarding its United States account holders and its United States owners. Pursuant to proposed Treasury Regulations and other Treasury guidance, these rules generally are not proposed to be effective for payments of interest until January 1, 2014, and, in the case of payments of gross proceeds, until January 1, 2017. In addition, proposed Treasury guidance has stated that even after the effective dates the new withholding obligations will not apply to payments on, or with respect to, to obligations that are outstanding on January 1, 2013. Congress delegated broad authority to the United States Treasury Department to promulgate regulations to implement the new withholding and reporting regime. It cannot be predicted whether or how any regulations promulgated by the United States Treasury Department pursuant to this broad delegation of regulatory authority will affect holders of the Notes. Prospective purchasers of the Notes should consult their own tax advisors regarding the new withholding and reporting provisions.

You should consult your own tax advisor with respect to the particular tax consequences to you of an investment in the Notes, including the possible effect of any pending legislation or proposed regulations.

S-35

UNDERWRITING

Citigroup Global Markets Inc., Morgan Stanley & Co. LLC, Wells Fargo Securities, LLC, Deutsche Bank Securities Inc. and RBC Capital Markets, LLC are acting as representatives of each of the underwriters named below. Subject to the terms and conditions set forth in an underwriting agreement, dated the date hereof, among us, Solar Capital Partners, Solar Capital Management and the underwriters, we have agreed to sell to the underwriters, and each of the underwriters has agreed, severally and not jointly, to purchase from us, the aggregate principal amount of Notes set forth opposite its name below.

Underwriter	Principal Amount
Citigroup Global Markets Inc.	\$
Morgan Stanley & Co. LLC	
Wells Fargo Securities, LLC	
Deutsche Bank Securities Inc.	
RBC Capital Markets, LLC	
Total	\$

Subject to the terms and conditions set forth in the underwriting agreement, the underwriters have agreed, severally and not jointly, to purchase all of the Notes sold under the underwriting agreement if any of these Notes are purchased. If an underwriter defaults, the underwriting agreement provides that the purchase commitments of the nondefaulting underwriters may be increased or the underwriting agreement may be terminated.

We, Solar Capital Partners and Solar Capital Management have agreed to indemnify the underwriters against certain liabilities, including liabilities under the Securities Act, or to contribute to payments the underwriters may be required to make in respect of those liabilities.

The underwriters are offering the Notes, subject to prior sale, when, as and if issued to and accepted by them, subject to approval of legal matters by their counsel, including the validity of the shares, and other conditions contained in the underwriting agreement, such as the receipt by the underwriters of officer s certificates and legal opinions. The underwriters reserve the right to withdraw, cancel or modify offers to the public and to reject orders in whole or in part.

Commissions and Discounts

The following table shows the total underwriting discounts that we are to pay to the underwriters in connection with this offering.

	Per Note	Total
Public offering price	%	\$
Underwriting discount (sales load)	%	\$
Proceeds, before expenses, to us	%	\$

The underwriters propose to offer some of the Notes to the public at the public offering price set forth on the cover page of this prospectus supplement and some of the Notes to certain other Financial Industry Regulatory Authority (FINRA) members at the public offering price less a concession not in excess of % of the aggregate principal amount of the Notes. The underwriters may allow, and the dealers may reallow, a discount not in excess of % of the aggregate principal amount of the Notes. After the initial offering of the Notes to the public, the public offering price and such concessions may be changed. No such change shall change the amount of proceeds to be received by us as set forth on the cover page of this prospectus supplement.

The expenses of the offering, not including the underwriting discount, are estimated at \$200,000 and are payable by us.

S-36

No Sales of Similar Securities

Subject to certain exceptions, we, Solar Capital Partners, Solar Capital Management and our officers and directors have agreed not to directly or indirectly, offer, pledge, sell, contract to sell, grant any option for the sale of, or otherwise transfer or dispose of any debt securities issued or guaranteed by the Company or any securities convertible into or exercisable or exchangeable for debt securities issued or guaranteed by the Company or file any registration statement under the Securities Act with respect to any of the foregoing for a period of 30 days after the date of this prospectus supplement without first obtaining the written consent of the representatives other than sales of certain private sales of debt securities. This consent may be given at any time without public notice.

Listing

The Notes are a new issue of securities with no established trading market. We intend to apply to list the Notes on The New York Stock Exchange. If the application is approved, we expect trading in the Notes on The New York Stock Exchange to begin within 30 days after the original issue date. Currently there is no public market for the Notes.

We have been advised by the underwriters that they presently intend to make a market in the Notes after completion of the offering as permitted by applicable laws and regulations. The underwriters are not obligated, however, to make a market in the Notes and any such market-making may be discontinued at any time in the sole discretion of the underwriters without any notice. Accordingly, no assurance can be given as to the liquidity of, or development of a public trading market for, the Notes. If an active public trading market for the Notes does not develop, the market price and liquidity of the Notes may be adversely affected.

Settlement

We expect that delivery of the Notes will be made to investors on or about November , 2012, which will be the fifth business day following the date of this prospectus supplement (such settlement being referred to as T+5). Under Rule 15c6-1 under the Exchange Act, trades in the secondary market are required to settle in three business days, unless the parties to any such trade expressly agree otherwise. Accordingly, purchasers who wish to trade Notes prior to the delivery of the Notes hereunder will be required, by virtue of the fact that the Notes initially settle in T+5, to specify an alternate settlement arrangement at the time of any such trade to prevent a failed settlement. Purchasers of the Notes who wish to trade the Notes prior to their date of delivery hereunder should consult their advisors.

Price Stabilization, Short Positions

In connection with the offering, the underwriters may purchase and sell Notes in the open market. These transactions may include covering transactions and stabilizing transactions. Covering transactions involve purchases of the securities in the open market after the distribution has been completed in order to cover short positions. Stabilizing transactions consist of certain bids or purchases of securities made for the purpose of preventing or retarding a decline in the market price of the securities while the offering is in progress.

S-37

The underwriters may also impose a penalty bid. This occurs when a particular underwriter repays to the underwriters a portion of the underwriting discount received by it because the representatives have repurchased Notes sold by or for the account of such underwriter in stabilizing or short covering transactions.

Any of these activities may cause the price of the Notes to be higher than the price that otherwise would exist in the open market in the absence of such transactions. These transactions may be affected in the over-the-counter market or otherwise and, if commenced, may be discontinued at any time without any notice relating thereto.

Electronic Offer, Sale and Distribution of Notes

The underwriters may make prospectuses available in electronic (PDF) format. A prospectus in electronic (PDF) format may be made available on a web site maintained by the underwriters, and the underwriters may distribute such prospectuses electronically. The underwriters may allocate a limited principal amount of the Notes for sale to their online brokerage customers.

Other Relationships

The underwriters and their respective affiliates are full service financial institutions engaged in various activities, which may include sales and trading, commercial and investment banking, advisory, investment management, investment research, principal investment, hedging, market making, brokerage and other financial and non-financial activities and services. The underwriters and their respective affiliates have provided in the past and may provide from time to time in the future in the ordinary course of their business certain commercial banking, financial advisory, investment banking and other services to Solar Capital and our affiliates or our portfolio companies for which they have received or will be entitled to receive separate fees. In particular, the underwriters or their affiliates may execute transactions with Solar Capital or on behalf of Solar Capital or any of our portfolio companies and/or affiliates. In addition, the underwriters or their affiliates may act as arrangers, underwriters or placement agents for companies whose securities are sold to or whose loans are syndicated to Solar Capital or Solar Capital Partners and our affiliates.

The underwriters or their affiliates may also trade in our securities, securities of our portfolio companies or other financial instruments related thereto for their own accounts or for the account of others and may extend loans or financing directly or through derivative transactions to Solar Capital, Solar Capital Partners or any of our portfolio companies.

We may purchase securities of third parties from the underwriters or their affiliates after the offering. However, we have not entered into any agreement or arrangement regarding the acquisition of any such securities, and we may not purchase any such securities. We would only purchase any such securities if among other things we identified securities that satisfied our investment needs and completed our due diligence review of such securities.

After the date of this prospectus supplement, the underwriters and their affiliates may from time to time obtain information regarding specific portfolio companies or us that may not be available to the general public. Any such information is obtained by the underwriters and their affiliates in the ordinary course of their businesses and not in connection with the offering of the Notes. In addition, after the offering period for the sale of the Notes, the underwriters or their affiliates may develop analyses or opinions related to Solar Capital or our portfolio companies and buy or sell interests in one or more of our portfolio companies on behalf of their proprietary or client accounts and may engage in competitive

activities. There is no obligation on behalf of these parties to disclose their respective analyses, opinions or purchase and sale activities regarding any portfolio company or regarding Solar Capital to our noteholders or any other persons.

S-38

In the ordinary course of their business activities, the underwriters and their respective affiliates may make or hold a broad array of investments and actively trade debt and equity securities (or related derivative securities) and financial instruments (including bank loans) for their own account and for the accounts of their customers. Such investments and securities activities may involve securities and/or instruments of ours or our affiliates. Certain of the underwriters and their affiliates that have a lending relationship with us routinely hedge their credit exposure to us consistent with their customary risk management policies. Typically, such underwriters and their affiliates would hedge such exposure by entering into transactions which consist of either the purchase of credit default swaps or the creation of short positions in our securities, including potentially the Notes. Any such short positions could adversely affect future trading prices of the Notes. The underwriters and their respective affiliates may also make investment recommendations and/or publish or express independent research views in respect of such securities or financial instruments and may hold, or recommend to clients that they acquire, long and/or short positions in such securities and instruments

Affiliates of certain of the underwriters serve as agents and/or lenders under the Credit Facilities. Certain of the underwriters and their affiliates were underwriters in connection with our initial public offering and our subsequent common stock offerings, for which they received customary fees.

The net proceeds from the sale of the Notes in this offering are expected to be used to pay down outstanding indebtedness under our revolving credit facilities and for general corporate purposes. Affiliates of the underwriters are lenders under our revolving credit facilities. Accordingly, affiliates of certain of the underwriters may receive more than 5% of the net proceeds of this offering to the extent such proceeds are used to repay outstanding indebtedness under our revolving credit facilities.

The principal business address of Citigroup Global Markets Inc. is 388 Greenwich Street, New York, New York 10013. The principal business address of Morgan Stanley & Co. LLC is 1585 Broadway, New York, New York 10036. The principal business address of Wells Fargo Securities, LLC is 301 S. College Street, Charlotte, North Carolina 28288. The principal business address of Deutsche Bank Securities Inc. is 60 Wall Street, New York, New York 10005. The principal business address of RBC Capital Markets, LLC is 200 Vesey Street, New York, New York 10281.

Other Jurisdictions

Other than in the United States, no action has been taken by us or the underwriters that would permit a public offering of the Notes offered by this prospectus supplement in any jurisdiction where action for that purpose is required. The Notes offered by this prospectus supplement may not be offered or sold, directly or indirectly, nor may this prospectus supplement or any other offering material or advertisements in connection with the offer and sale of any such Notes be distributed or published in any jurisdiction, except under circumstances that will result in compliance with the applicable rules and regulations of that jurisdiction. Persons into whose possession this prospectus supplement comes are advised to inform themselves about and to observe any restriction relating to the offering and the distribution of this prospectus supplement. This prospectus supplement and the accompanying prospectus do not constitute an offer to sell or a solicitation of an offer to buy the Notes offered by this prospectus supplement and the accompanying prospectus in any jurisdiction in which such an offer or a solicitation is unlawful.

LEGAL MATTERS

Certain legal matters in connection with the offering will be passed upon for us by Sutherland Asbill & Brennan LLP, Washington, D.C., Proskauer Rose LLP, Los Angeles, California, and Venable LLP, Baltimore, Maryland. Certain legal matters in connection with the offering will be passed upon for the underwriters by Simpson Thacher & Bartlett LLP, New York, NY.

S-39

AVAILABLE INFORMATION

We have filed with the SEC a registration statement on Form N-2, together with all amendments and related exhibits, under the Securities Act, with respect to the Notes offered by this prospectus supplement and the accompanying prospectus. The registration statement contains additional information about us and the Notes being offered by this prospectus supplement and the accompanying prospectus.

We are required to file with or submit to the SEC annual, quarterly and current periodic reports, proxy statements and other information meeting the informational requirements of the Exchange Act. You may inspect and copy these reports, proxy statements and other information, as well as the registration statement and related exhibits and schedules, at the Public Reference Room of the SEC at 100 F Street, NE, Washington, D.C. 20549. You may obtain information on the operation of the Public Reference Room by calling the SEC at 1-800-SEC-0330. The SEC maintains an Internet site that contains reports, proxy and information statements and other information filed electronically by us with the SEC which are available on the SEC s website at http://www.sec.gov. Copies of these reports, proxy and information statements and other information may be obtained, after paying a duplicating fee, by electronic request at the following e-mail address: publicinfo@sec.gov, or by writing to the SEC s Public Reference Section, Washington, D.C. 20549. This information will also be available free of charge by contacting us at Solar Capital Ltd., 500 Park Avenue, New York, NY 10022, by telephone at (212) 993-1670, or on our website at http://www.solarcapltd.com.

S-40

INDEX TO CONSOLIDATED FINANCIAL STATEMENTS

	Page
Consolidated Statements of Assets and Liabilities as of September 30, 2012 (unaudited) and December 31, 2011	F-2
Consolidated Statements of Operations for the three and nine months ended September 30, 2012 (unaudited) and September 30, 2011	
(unaudited)	F-3
Consolidated Statements of Changes in Net Assets for the nine months ended September 30, 2012 (unaudited) and the year ended	
December 31, 2011	F-4
Consolidated Statements of Cash Flows for the nine months ended September 30, 2012 (unaudited) and September 30, 2011	
(unaudited)	F-5
Consolidated Schedule of Investments as of September 30, 2012 (unaudited)	F-6
Consolidated Schedule of Investments as of December 31, 2011	F-10
Notes to Consolidated Financial Statements (unaudited)	F-14

F-1

SOLAR CAPITAL LTD.

CONSOLIDATED STATEMENTS OF ASSETS AND LIABILITIES

(in thousands, except shares)

	September 30,		
	2012	December 31,	
	(unaudited)	2011	
Assets			
Investments at value:			
Companies less than 5% owned (cost: \$1,128,982 and \$1,062,844 respectively)	\$ 1,078,553	\$ 955,769	
Companies 5% to 25% owned (cost: \$72,492 and \$41,819, respectively)	62,103	35,820	
Companies more than 25% owned (cost: \$28,785 and \$47,910, respectively)	29,971	53,454	
Γotal investments (cost: \$1,230,259 and \$1,152,573, respectively)	1,170,627	1,045,043	
Cook and each equivalents	13,048	11,787	
Cash and cash equivalents Interest and dividends receivable	14,416	9,763	
Deferred credit facility costs	1,087	3,635	
	578	469	
Deferred offering costs Receivable for investments sold	378	3,225	
Fee revenue receivable			
	30	4,379	
Unrealized appreciation on foreign exchange contracts and fair value of interest rate caps Prepaid expenses and other receivables	374	649 481	
Total Assets	1,200,160	1,079,431	
Liabilities			
Revolving credit facilities	123,362	201,355	
Senior secured notes	75,000		
Term Loan	50,000	35,000	
Payable for investments purchased	32,202	22,443	
Dividend payable	23,200		
Investment advisory and management fee payable	6,083	5,277	
Performance-based incentive fee payable	5,565	5,203	
Interest payable	3,165	1,063	
Administrative services fee payable	1,282	1,069	
Deferred fee revenue		318	
Other accrued expenses and payables	2,698	1,762	
Total Liabilities	322,557	273,490	
Net Assets			
Common stock, par value \$0.01 per share, 38,667,196 and 36,608,038 shares issued and	207	244	
outstanding, respectively, 200,000,000 authorized	387	366	
Paid-in capital in excess of par	974,507	928,180	
Undistributed net investment income	.= .=	2,245	
Distributions in excess of net investment income	(7,178)		
Accumulated net realized losses	(28,012)	(18,379	
Net unrealized depreciation	(62,101)	(106,471	

Edgar Filing: Solar Capital Ltd. - Form 497

Total Net Assets	\$ 877,603	\$	805,941
Number of shares outstanding	38,667,196	3	6,608,038
Net Asset Value Per Share	\$ 22.70	\$	22.02

See notes to consolidated financial statements.

SOLAR CAPITAL LTD.

CONSOLIDATED STATEMENTS OF OPERATIONS (unaudited)

(in thousands, except shares)

	Three months ended September 30, 2012	Three months ended September 30, 2011	Nine months ended September 30, 2012	Nine months ended September 30, 2011
INVESTMENT INCOME:				
Interest and dividends:				
Other interest and dividend income	\$ 26,382	\$ 30,988	\$ 89,428	\$ 97,117
Companies 5% to 25% owned	13,460		19,112	
Companies more than 25% owned	804	4,341	3,248	5,789
Total investment income	40,646	35,329	111,788	102,906
EXPENSES:				
Investment advisory and management fees	6,083	5,236	17,034	15,319
Performance-based incentive fees	5,565	5,216	14,431	15,273
Interest and other credit facility expenses	3,475	2,242	15,221	6,174
Administrative services fees	1,194	357	3,018	1,074
Other general and administrative expenses	2,011	1,223	4,015	3,039
Total operating expenses	18,328	14,274	53,719	40,879
Net investment income before income tax expense	22,318	21,055	58,069	62,027
Income tax expense	60	344	343	798
Net investment income	22,258	20,711	57,726	61,229
REALIZED AND UNREALIZED GAIN (LOSS) ON INVESTMENTS, DERIVATIVES AND FOREIGN CURRENCIES:				
Net realized gain (loss): Investments:				
Companies more than 25% owned	687		11,002	
Companies 5% to 25% owned		784		784
Companies less than 5% owned	(256)		(20,616)	5,106
Net realized gain (loss) on investments	431	784	(9,614)	5,890
Foreign currencies & derivatives	(860)	1,453	(19)	(8,096)
Net realized gain (loss) before income taxes	(429)	2,237	(9,633)	(2,206)
Income tax expense	(785)	137		137
Net realized gain (loss)	356	2,100	(9,633)	(2,343)
Net change in unrealized gain (loss):				
Investments	6,869	(78,604)	44,989	(53,802)
Foreign currencies & derivatives	760	3,849	(619)	4,374

Edgar Filing: Solar Capital Ltd. - Form 497

Net change in unrealized gain (loss)	7,629	(74,755)	44,370	(49,428)
Net realized and unrealized gain (loss) on investments, derivatives and foreign currencies	7,985	(72,655)	34,737	(51,771)
Net Increase (Decrease) in Net Assets Resulting From Operations	\$ 30,243	\$ (51,944)	\$ 92,463	\$ 9,458
Earnings (Loss) per share	\$ 0.82	\$ (1.42)	\$ 2.52	\$ 0.26

See notes to consolidated financial statements.

SOLAR CAPITAL LTD.

CONSOLIDATED STATEMENTS OF CHANGES IN NET ASSETS

(in thousands, except shares)

	Septem	onths ended aber 30, 2012 audited)	 Year ended December 31, 2011		
Increase in net assets resulting from operations:					
Net investment income	\$	57,726	\$ 81,904		
Net realized loss		(9,633)	(2,393)		
Net change in unrealized gain (loss)		44,370	(18,196)		
Net increase in net assets resulting from operations		92,463	61,315		
Dividends and distributions to shareholders:		(67,149)	(87,532)		
Capital share transactions:					
Common equity offering		45,020			
Reinvestment of dividends		1,328	5,164		
Total capital share transactions		46,348	5,164		
Net increase (decrease) in net assets		71,662	(21,053)		
Net assets at beginning of period		805,941	826,994		
Net assets at end of period	\$	877,603	\$ 805,941		

See notes to consolidated financial statements.

SOLAR CAPITAL LTD.

CONSOLIDATED STATEMENTS OF CASH FLOWS (unaudited)

(in thousands except shares)

Cash Flows from Operating Activities:	Nine months ended September 30, 2012		Nine months ended September 30, 20		
Net increase in net assets from operations	\$	92,463	\$	9,458	
Adjustments to reconcile net increase in net assets from operations to net cash	·	<u> </u>	·		
(used) provided by operating activities:					
Net realized (gain) loss from investments		9,614		(5,890)	
Net realized (gain) loss from foreign currency exchange		19		348	
Net change in unrealized (gain) loss on investments		(44,989)		53,802	
Net change in (gain) loss on derivatives		619		(2,209)	
(Increase) decrease in operating assets:					
Purchase of investment securities		(395,695)		(324,541)	
Proceeds from disposition of investment securities		323,877		238,365	
Capitalization of payment-in-kind interest		(25,569)		(13,710)	
Collections of payment-in-kind interest		7,159		3,602	
Interest and dividends receivable		(4,653)		(5,267)	
Purchase of interest rate cap				(2,938)	
Fee revenue receivable		4,379		(282)	
Deferred offering costs		(109)		(376)	
Receivable for investments sold		3,225		7,335	
Prepaid expenses and other receivables		107		(211)	
Increase (decrease) in operating liabilities:					
Payable for investments purchased		9,759		71,857	
Investment advisory and management fee payable		806		344	
Performance-based incentive fee payable		362		869	
Interest payable		2,102		672	
Administrative services fees		213		22	
Deferred fee revenue		(318)		(705)	
Other accrued expenses and payables		936		329	
Net Cash (Used) Provided by Operating Activities		(15,693)		30,874	
The cush (Osea) Provided by Operating Neuvices		(13,073)		50,071	
Cash Flows from Financing Activities:					
Cash dividends paid		(42,621)		(40,804)	
Common equity offering		45,020			
Deferred credit facility costs		2,548		1,712	
Proceeds from borrowings on senior secured notes		75,000			
Proceeds from borrowings on revolving/term credit facilities		475,023		1,103,669	
Repayments of borrowings on revolving/term credit facilities	((538,016)		(1,150,341)	
Net Cash Provided (Used) in Financing Activities		16,954		(85,764)	
100 Cash 1 Toylucu (Oscu) iii Financing Activities		10,734		(03,704)	
NET INCREASE IN CASH AND CASH EQUIVALENTS		1,261		(54,890)	
CASH AND CASH EQUIVALENTS AT BEGINNING OF PERIOD		11,787		288,732	
CASH AND CASH EQUIVALENTS AT END OF PERIOD	\$	13,048	\$	233,842	

Edgar Filing: Solar Capital Ltd. - Form 497

Supplemental disclosure of cash flow information:		
Cash paid for interest	\$ 5,398	\$ 3,390
•		
Cash paid for income taxes	\$ 727	\$ 477
·		
Non-cash financing activity:		
Dividends reinvestment	\$ 1,328	\$ 2,895

See notes to consolidated financial statements.

SOLAR CAPITAL LTD.

CONSOLIDATED SCHEDULE OF INVESTMENTS (unaudited)

September 30, 2012

(in thousands, except shares)

Description(1)	Industry	Interest(2)	Maturity	Par Amount/ Shares	Cost	Fair Value
Bank Debt/Senior Secured Loans-54.3%						
		0.00%	5 /2 / /2 O / O	4.5024	A 45.55	A 40.500
Asurion Corporation(16)	Insurance	9.00%	5/24/2019	\$ 17,834	\$ 17,757	\$ 18,500
AREP Fifty-Seventh LLC(10)(23)	Buildings & Real Estate	14.00%	8/1/2013	19,769	19,769	19,373
ARK Real Estate Partners II LP(10)(23)	Buildings & Real Estate	14.00%	8/1/2013	8,027	8,027	7,866
AviatorCap SII, LLC I(9)	Aerospace & Defense	12.00%	12/31/2014	3,225	3,194	3,225
AviatorCap SII, LLC II(9)	Aerospace & Defense	11.00%	12/31/2014	4,733	4,681	4,733
AviatorCap SII, LLC III(9)	Aerospace & Defense	13.00%	12/31/2014	5,151	5,074	5,152
Direct Buy Inc.(18)	Home, Office Furnishing & Durable Consumer Products	12.00%	2/1/2017	25,000	24,347	5,000
DS Waters of America, Inc.(10)(22)	Beverage, Food & Tobacco	15% (11% Cash &	2/28/2018	30,689	29,682	31,763
		4% PIK)(7)				
Fulton Holding Corp.	Retail Stores	13.37%	5/28/2016	35,000	34,298	35,000
Easy Financial Services,	Consumer Finance	10.50%	10/5/2017	10,000	9,921	9,921
Inc.(19)(24)	Consumer I manee	10.50 %	10/3/2017	10,000	7,721	7,721
Grakon, LLC(11)	Machinery	12.00%	12/31/2015	9,524	7,738	9,429
Good Sam Enterprise, LLC	Insurance	11.50%	12/1/2016	7,000	6,588	7,420
Grocery Outlet Inc.(16)	Grocery	10.50%	12/15/2017	33,096	32,208	33,261
Isotoner Corporation	Personal & Nondurable Consumer Products	10.75%	1/8/2018	39,000	38,009	38,610
Interactive Health Solutions, Inc.(16)(17)	Healthcare, Education & Childcare	11.50%	10/4/2016	19,775	19,395	19,894
MYI Acquiror Corporation(4)(8)(19)	Insurance	13% (12% Cash &	3/13/2017	31,707	31,168	32,024
		1% PIK)(7)				
SMG	Personal, Food & Misc. Services	1% PIK)(7) 10.75%	12/7/2018	25,000	24,522	24,875
Southern Auto Finance	Banking	13.50%	10/19/2017	25,000	24,522	25,000
Company(19)	Dunking	15.50 //	10/17/2017	25,000	۷¬,509	23,000
SOINT, LLC(9)	Aerospace & Defense	15.00%	6/30/2016	16,667	16,344	16,333
Spencer Spirit Holdings, Inc.	Retail Stores	11.00%	5/1/2017	10,000	10,000	10,333
T&D Solutions holdings	Utilities	13.00%	1/29/2015	17,003	17,003	17,003
Transplace Texas, LP(16)	Cargo Transport	11.00%	4/12/2017	20,000	19,598	19,700
Trident USA Health Services, LLC	Healthcare, Education & Childcare	11.75%	10/30/2017	38,000	37,287	37,430
USAW 767(9)	Aerospace & Defense	14.50%	6/30/2014	3,539	3,519	3,539
ViaWest Inc(16)	Personal, Food & Misc. Services	13.5% (12% Cash &	5/20/2018	40,691	39,712	40,691

1.5% PIK)(7)

Total Bank Debt/Senior Secured						
Loans				\$ 495,430	\$ 484,350	\$ 476,517
Subordinated Debt/Corporate						
Notes 56.4%						
Adams Outdoor Advertising	Diversified/Conglomerate Service	18.00%	2/8/2015	\$ 42,500	\$ 41,875	\$ 42,500

Edgar Filing: Solar Capital Ltd. - Form 497

Asurion Holdco(21)	Insurance	11.00%(7)	3/2/2019	12,000	11,655	12,800
CIBT Solutions	Leisure, Amusement, Entertainment	13.50%	6/15/2018	36,200	35,473	36,200
Crosman Corporation	Leisure, Amusement, Entertainment	13% (11% Cash &	10/15/2016	15,219	14,861	14,914
		2% PIK)(7)				
Earthbound Farm(16)	Farming & Agriculture	14.25%	6/21/2017	58,947	57,927	57,474
FIS Healthcare Holdings, LLC	Healthcare Technology	12.00%	2/28/2019	28,200	27,574	27,566
Grakon Holdings LLC Sr(11)	Machinery	14% PIK(7)	12/31/2015	1,761	1,761	1,743
Grakon Holdings LLC Jr(11)	Machinery	12% PIK(7)	12/31/2015	11,812	10,008	8,268
Granite Global Solutions Corp.(3)(18)(19)	Insurance	13.50%	5/31/2016	18,182	18,029	15,725
Midcap Financial Intermediate Holdings, LLC(16)(19)	Banking	13.00%	7/9/2015	85,000	83,785	85,000
ProSieben Sat.1 Media AG(3)(6)(19)	Broadcasting & Entertainment	8.43% (4.93% Cash &	3/6/2017	16,911	21,022	17,276
		3.5% PIK)(7)				
Richelieu Foods, Inc.(15)	Beverage, Food & Tobacco	14.25% (12% Cash &	5/18/2016	22,952	22,498	22,493
		2.25% PIK)(7)				
Rug Doctor L.P.(20)(16)	Personal, Food & Misc. Services	15.50% to 20.00%	10/31/2014	53,320	50,901	47,987
		(wtd. avg. 17.54%(7)				
Weetabix Group(3)(5)(19)	Beverage, Food & Tobacco	9.13% PIK(7)	9/14/2016	23,216	43,485	37,485
Weetabix Group(3)(5)(19)	Beverage, Food & Tobacco	10.29% PIK(7)	5/3/2017	11,274	20,168	18,203
WireCo. Worldgroup Inc.	Building Products	11.75%	5/15/2017	48,000	47,536	48,960
Total Subordinated Debt/Corporate Notes				\$ 485,494	\$ 508,558	\$ 494,594

See notes to consolidated financial statements.

SOLAR CAPITAL LTD.

CONSOLIDATED SCHEDULE OF INVESTMENTS (unaudited) (continued)

September 30, 2012

(in thousands, except shares)

				Par Amount/				Fair
Description(1)	Industry	Interest(2)	Maturity	Shares		Cost		Value
Preferred Equity 16.8%								
Senior Preferred 15% Units of DSW								
Group								
Holdings LLC(10)	Beverage, Food & Tobacco	15.00% PIK(7)		1,445,321	\$	124,379	\$	122,274
SODO Corp.(9)(12)	Aerospace & Defense	8.43% PIK(7)	6/30/2018	2,117		2,117		2,371
SOCAY Limited(9)(12)(19)	Aerospace & Defense	8.59% PIK(7)	6/30/2018	13,719		13,719		14,490
SOINT, LLC(9)(19)	Aerospace & Defense	15.00% PIK(7)	6/30/2018	86,667		8,667		8,667
Wyle Laboratories	Aerospace & Defense	8.00%	7/17/2015	387		39		50
Total Preferred Equity					\$	148,921	\$	147,852
Common Equity / Partnership								
Interests /								
Warrants 5.9%								
Ark Real Estate Partners LP(10)(11)	Buildings & Real Estate			44,697,684	\$	44,698	\$	34,864
Participating Preferred Units of DSW	Buildings & Real Estate			44,077,004	Ψ	77,070	Ψ	54,004
Group								
Holdings LLC(10)	Beverage, Food & Tobacco			1,296,078				
Grakon, LLC(11)	Machinery			1,714,286		1,714		
Grakon, LLC Warrants(11)	Machinery			3,518,001		,		
Great American Group Inc.(13)(19)	Personal, Food & Misc. Services			572,800		2,681		235
Great American Group Inc.(13)(19)	Personal, Food & Misc. Services			125,000		,		
Great American Group Inc.(14)(19)	Personal, Food & Misc. Services			187,500		3		77
Nuveen Investments, Inc.	Finance			3,486,444		30,876		10,460
NXP Semiconductors								
Netherlands B.V.(3)(19)	Electronics			210,271		5,732		5,259
Seven West Media Limited(3)(19)	Broadcasting & Entertainment			656,530		2,726		769
Total Common Equity/Partnerships								
Interests / Warrants					\$	88,430	\$	51,664
Total Investments 133.4%					\$ 1	,230,259	\$ 1	,170,627
Liabilities in Excess of Other Assets	(33.4%)							(293,024)
Net Assets 100.0%							\$	877,603

⁽¹⁾ We generally acquire our investments in private transactions exempt from registration under the Securities Act of 1933, as amended (the Securities Act). Our investments are therefore generally subject to certain limitations on resale, and may be deemed to be restricted securities under the Securities Act.

⁽²⁾ A majority of the variable rate debt investments bear interest at a rate that may be determined by reference to LIBOR or EURIBOR, and which reset daily, quarterly or semi-annually. For each debt investment we have provided the current interest rate in effect as of September 30, 2012.

⁽³⁾ The following entities are domiciled outside the United States and the investments are denominated in either Euro, British Pounds, Canadian Dollars or Australian Dollars: Weetabix Group in the United Kingdom; ProSieben Sat.1 Media AG in Germany; Granite Global Solutions Corp. in Canada; and Seven Media Group Limited in Australia. NXP Semiconductors Netherlands B.V. is domiciled in the Netherlands and is denominated in U.S. dollars. All other investments are domiciled in the United States.

⁽⁴⁾ Solar Capital Ltd. s foreign domiciled portion of MYI Aquiror Corporation is held through its wholly-owned subsidiary Solar Capital Luxembourg I S.ar.l.

Edgar Filing: Solar Capital Ltd. - Form 497

- (5) Solar Capital Ltd. s investments in Weetabix Group are held through its wholly-owned subsidiary Solar Capital Luxembourg I S.a.r.l.
- (6) Solar Capital Ltd. s investment in ProSieben Sat. 1 Media AG is held through its wholly-owned subsidiary Solar Capital Luxembourg I S.a.r.l.
- (7) Coupon is payable in cash and/or in kind (PIK).
- (8) Includes an unfunded commitment of \$5,880.
- (9) Denotes a Control Investment. Control Investments are defined in the 1940 Act as investments in those companies that the Company is deemed to Control. Generally, under the Investment Company Act of 1940, as amended (the 1940 Act), the Company is deemed to Control a company in which it has invested if it owns 25% or more of the voting securities of such company or has greater than 50% representation on its board.
- (10) Denotes an Affiliate Investment. Affiliate Investments are investments in those companies that are Affiliated Companies of the Company, as defined in the 1940 Act, which are not Control Investments. The Company is deemed to be an Affiliate of a company in which it has invested if it owns 5% or more but less than 25% of the voting securities of such company.
- (11) Investments are held in taxable subsidiaries. Ark Real Estate Partners LP is held through SLRC ADI Corp and our equity investment in Grakon LLC is held through Grakon TL Holding, Inc.
- (12) Solar Capital Ltd. s investments in SODO Corp. and SOCAY Corp. each include a one dollar investment in common shares.
- (13) Founders Shares.
- (14) Contingent Founders Shares.
- (15) Indicates an investment held by Solar Capital Ltd. through its wholly-owned subsidiary Solar Capital Funding II LLC (SC Funding). Such investments are pledged as collateral under the Senior Secured Loan Facility (see Note 6 to the consolidated financial statements) and are not generally available to the creditors of Solar Capital Ltd. Unless otherwise noted, as of September 30, 2012, all other investments were pledged as collateral for the Senior Secured Credit Facility, Term Loan and Senior Secured Notes (see Note 6 to the consolidated financial statements).
- (16) Indicates an investment partially held by Solar Capital Ltd. through its wholly-owned subsidiary SC Funding. (See footnote 15 above for further explanation.) Par amounts held through SC Funding include: Asurion Corp \$9,017; Earthbound Farm \$23,500; Fulton Holding Corp. \$18,000; Grocery Outlet Inc. \$19,700; Interactive Health Solutions, Inc. \$14,476; Midcap Financial Intermediate Holdings, LLC \$23,500; Rug Doctor L.P. \$9,756; Transplace Texas, LP \$18,800 and ViaWest Inc. \$15,413. Remaining par balances are held directly by Solar Capital Ltd.

F-7

SOLAR CAPITAL LTD.

CONSOLIDATED SCHEDULE OF INVESTMENTS (unaudited) (continued)

September 30, 2012

(in thousands, except shares)

- (17) Includes an unfunded commitment of \$1,250.
- (18) Investments on non-accrual status.
- (19) Indicates assets that the Company believes do not represent qualifying assets under Section 55(a) of the Investment Company Act of 1940, as amended. Qualifying assets must represent at least 70% of the Company s total assets at the time of acquisition of any additional non-qualifying assets.
- (20) Includes PIK payable on \$12,898 of par at 4.50% PIK, \$14,769 of par at 5.25% PIK, \$15,400 of par at 8.00% PIK, and \$9,669 of par at 3.50% PIK.
- (21) Asurion Holdco has the option to pay interest in kind at L+10.25% if certain specified conditions are met.
- (22) In March 2012, Solar Capital Ltd. purchased \$36,991 and participated \$7,000 to a third party with no recourse to the Company.
- (23) Includes an unfunded commitment of \$15,151
- (24) Includes an unfunded commitment of CAD 10,000

See notes to consolidated financial statements.

F-8

SOLAR CAPITAL LTD.

CONSOLIDATED SCHEDULE OF INVESTMENTS (unaudited) (continued)

September 30, 2012

(in thousands, except shares)

Percentage of Total Investments (at fair value) as **Industry Classification** of September 30, 2012 Beverage, Food & Tobacco 19.8% Personal, Food & Misc. Services 9.7% 9.4% Banking 7.4% Insurance Healthcare, Education & Childcare 5.3% Buildings & Real Estate 5.0% Farming & Agriculture 4.9% Aerospace & Defense 4.9% **Building Products** 4.4% Leisure, Amusement, Entertainment 4.2% Retail Stores 3.9% Diversified/Conglomerate Service 3.6% Personal & Nondurable Consumer Products 3.3% Grocery 2.8% Healthcare Technology 2.4% Machinery 1.7%Cargo Transport 1.7% Broadcasting & Entertainment 1.5% Utilities 1.5% Consumer Finance 0.9% Finance 0.8%Electronics 0.5% Home, Office Furnishing & Durable Consumer Products 0.4%

100%

See notes to consolidated financial statements.

SOLAR CAPITAL LTD.

CONSOLIDATED SCHEDULE OF INVESTMENTS

December 31, 2011

(in thousands, except shares)

				Par Amo		Fair
Description(1)	Industry	Interest(2)	Maturity	Share	es Cost	Value
Bank Debt/Senior Secured Loans 51.2%						
Asurion Corporation(18)	Insurance	9.00%	5/24/2019		,000 \$ 39,811	
Airvana Network Solutions Inc.	Telecommunications	10.00%	3/25/2015		,324 8,186	,
AviatorCap SII, LLC I(10)	Aerospace & Defense	12.00%	12/31/2014		,728 3,678	
AviatorCap SII, LLC II(10)	Aerospace & Defense	11.00%	12/31/2014		,697 5,618	
AviatorCap SII, LLC III(10)	Aerospace & Defense	13.00%	12/31/2014	8,	,856 8,696	8,724
Direct Buy Inc.(20)	Home, Office Furnishing &					
	Durable Consumer Products	12.00%	2/1/2017		,000 24,332	- ,
Fulton Holding Corp(18)	Retail Stores	13.74%	5/28/2016		,000 34,155	
Grakon, LLC	Machinery	12.00%	12/31/2015		,524 7,610	
Good Sam Enterprise, LLC	Insurance	11.50%	12/1/2016		,000 6,523	
Grocery Outlet Inc.	Grocery	10.50%	12/15/2017	33,	,600 32,599	32,592
Isotoner Corporation	Personal & Nondurable					
	Consumer Products	10.75%	1/8/2018	39,	,000 37,895	37,830
Interactive Health Solutions, Inc.(18)(19)	Healthcare, Education &					
	Childcare	11.50%	10/4/2016	20,	,131 19,691	19,930
MYI Acquiror Corporation(3)(4)(8)(21)		13% (12% Cash &				
	Insurance	1% PIK)(7)	3/13/2017	31,	,500 30,899	31,500
Roundy s Supermarkets, Inc. 2nd Lien(18)	Grocery	10.00%	4/16/2016	22,	,000 21,685	22,069
Southern Auto Finance Company(21)	Banking	13.50%	10/19/2017	25,	,000 24,453	3 24,437
Spencer Spirit Holdings, Inc.	Retail Stores	11.00%	5/1/2017	10,	,000 10,000	10,000
Transplace Texas, LP(18)	Cargo Transport	11.00%	4/12/2017	20,	,000 19,533	19,500
USAW 767(10)	Aerospace & Defense	14.50%	12/31/2012	4,	,904 4,850	4,831
ViaWest Inc(18)	Personal, Food & Misc.	13.5% (12% Cash				
	Services	& 1.5% PIK)(7)	5/20/2016	33,	,255 32,520	32,756
Vision Holding Corp.(18)	Healthcare, Education &					
	Childcare	12.00%	11/23/2016	37,	,500 36,869	37,125
VPSI, Inc.(17)	Personal Transportation	12.00%	12/23/2015	16,	,958 16,598	16,958
	-					
Total Bank Debt/Senior Secured Loans				\$ 436.	,977 \$ 426,201	\$ 412,396
Total Bank Beog Senior Secured Louis				Ψ	,> τ φ 120,201	Ψ 112,000
Subordinated Debt/Corporate Notes 67.9%	5					
Adams Outdoor Advertising	Diversified/Conglomerate				+	
	Service	18.00%	12/8/2015	\$ 42,	,500 \$ 41,878	\$ 42,075
AMC Entertainment Holdings, Inc.	Leisure, Amusement,					
	Entertainment	5.55%PIK	6/13/2012	27,	,141 27,086	5 26,462
CIBT Solutions	Leisure, Amusement,					
	Entertainment	13.50%	6/15/2018	36,	,200 35,389	35,386
Crosman Corporation		13% (11% Cash &				
	T -:					
	Leisure, Amusement, Entertainment	20/ DIV (7)	10/15/2016	1.5	210 14 900	14760
DOW Corres In a		2% PIK)(7)	10/15/2016		,219 14,808	
DSW Group, Inc.	Beverage, Food & Tobacco	15% PIK	4/24/2012		,106 124,972	
Earthbound Farm(18)	Farming & Agriculture	14.25%	6/21/2017		,947 57,739	
Grakon Holdings LLC Sr	Machinery	14% PIK	12/31/2015		,588 1,588	
Grakon Holdings LLC Jr	Machinery	12% PIK	12/31/2015		,118 12,344	
Granite Global Solutions Corp.(3)(16)(21)	Insurance	13.50%	5/31/2016	29,	,983 30,234	29,121
Magnolia River, LLC	Hotels, Motels, Inns and					
	Gaming	14.00%	4/28/2014		,064 18,664	
	Banking	14.25%	7/9/2015	75,	,000 73,542	2 75,000

Edgar Filing: Solar Capital Ltd. - Form 497

Midcap Financial Intermediate Holdings, LLC(18)							
ProSieben Sat.1 Media AG(3)(6)(21)	Broadcasting &	8.83%(5.3% Cash					
	Entertainment	& 3.5% PIK)(7)	3/6/2017		21,125	20,261	10,508
Richelieu Foods, Inc.(17)	Beverage, Food & Tobacco	13.75%	5/18/2016		22,500	21,972	21,150
		15.50% to 20.00%(7)					
Rug Doctor L.P.(18)(22)	Personal, Food & Misc.						
	Services	(wtd. avg. 17.54%)	10/31/2014		51,225	48,034	47,383
Shoes For Crews, LLC (17)	Textiles & Leather	13.75%(7)	7/23/2016		15,650	15,318	15,650
Weetabix Group(3)(5)(21)	Beverage, Food & Tobacco	9.22% PIK	9/14/2016		15,986	18,589	12,469
Weetabix Group(3)(5)(21)	Beverage, Food & Tobacco	10.03%PIK	5/3/2017		34,294	41,739	25,720
• • • • • • • • • • • • • • • • • • • •	•						
Total Subordinated Debt/Corporate Notes				\$ 6	06,646	\$ 604,157	\$ 546,859
Preferred Equity 1.8%							
SODO Corp.(10)(13)	Aerospace & Defense	8.43% PIK			1,912	\$ 2,009	\$ 1,949
SOCAY Limited(10)(13)	Aerospace & Defense	8.59% PIK			12,357	13,059	12,668
Wyle Laboratories	Aerospace & Defense	8.00%	7/17/2015		387	39	47

\$ 15,107 \$ 14,664

Total Preferred Equity

SOLAR CAPITAL LTD.

CONSOLIDATED SCHEDULE OF INVESTMENTS (continued)

December 31, 2011

(in thousands, except shares)

Description(1)	Industry	Interest(2)	Maturity	Par Amount/ Shares	Cost	Fair Value
Common Equity / Partnership Interests / Warrants 8.8%						
Ark Real Estate Partners LP(9)(11)(12)	Buildings & Real Estate			41,818,834	\$ 41.819	\$ 35,820
Grakon, LLC	Machinery			1,714,286	1,714	, , , , , ,
Grakon, LLC Warrants	Machinery			3,518,001		
Great American Group Inc.(14)	Personal, Food & Misc.			572.000	2 (01	60
G + A + C - I - (15)	Services			572,800	2,681	69
Great American Group Inc.(15)	Personal, Food & Misc. Services			187,500	3	23
National Specialty Alloys, LLC(10)	Mining, Steel, Iron &				10.000	16,000
N I I	Nonprecious Metals Finance			1,000,000	10,000	16,000
Nuveen Investments, Inc. NXP Semiconductors Netherlands B.V.(3)				3,486,444	30,875	7,844
Seven West Media Limited	Electronics			645,292	17,592	9,918
Seven west Media Ellinted	Broadcasting & Entertainment			437,687	2,424	1,450
Total Common Equity/Partnerships Interests /						
Warrants					107,108	71,124
Total Investments 129.7%					\$ 1,152,573	\$ 1,045,043
Liabilities in Excess of Other Assets (29.7%)						(239,102)
Net Assets 100.0%						\$ 805,941

- (1) We generally acquire our investments in private transactions exempt from registration under the Securities Act of 1933, as amended (the Securities Act). Our investments are therefore generally subject to certain limitations on resale, and may be deemed to be restricted securities under the Securities Act.
- (2) For each debt investment we have provided the current interest rate in effect as of December 31, 2011. Variable rate debt investments generally bear interest at a rate that may be determined by reference to LIBOR or EURIBOR, and which may reset daily, quarterly or semi-annually.
- (3) The following entities are domiciled outside the United States and the investments are denominated in British Pounds, Euro, Canadian Dollars or Australian Dollars: Weetabix Group in the United Kingdom; ProSieben Sat.1 Media AG in Germany; Granite Global Solutions Corp. in Canada; and Seven West Media Group Pty Limited in Australia. NXP Semiconductors Netherlands B.V. is domiciled in the Netherlands and \$14,750 of MYI Aquiror Corporation is domiciled in the United Kingdom, but these assets are denominated in US Dollars. All other investments are domiciled in the United States.
- (4) Solar Capital Ltd. s foreign domiciled portion of MYI Aquiror Corporation is held through its wholly-owned subsidiary Solar Capital Luxembourg I S.a.r.l.
- (5) Solar Capital Ltd. s investments in Weetabix Group are held through its wholly-owned subsidiary Solar Capital Luxembourg I S.a.r.l.
- (6) Solar Capital Ltd. s investments in ProSieben Sat. 1 Media AG are held through its wholly-owned subsidiary Solar Capital Luxembourg I S.a.r.l.
- (7) Coupon is payable in cash and/or in kind (PIK).
- (8) Includes an unfunded commitment of \$6,000.
- (9) Solar Capital Ltd. has an unfunded commitment of \$2,879.
- (10) Denotes a Control Investment. Control Investments are defined in the 1940 Act as investments in those companies that the Company is deemed to Control. Generally, under the Investment Company Act of 1940, as amended (the 1940 Act), the Company is deemed to Control a company in which it has invested if it owns 25% or more of the voting securities of such company or has greater than 50% representation on its board.
- (11) Denotes an Affiliate Investment. Affiliate Investments are investments in those companies that are Affiliated Companies of the Company, as defined in the 1940 Act, which are not Control Investments. The Company is deemed to be an Affiliate of a company in which it has invested if it owns 5% or more but less than 25% of the voting securities of such company.
- (12) Solar Capital Ltd. s investment in Ark Real Estate Partners LP is held through its taxable subsidiary SLRC ADI Corp.

(13)

Edgar Filing: Solar Capital Ltd. - Form 497

- SODO Corp. and SOCAY Corp. own equity interests that represent a majority of the equity ownership in Aviator Cap SII, LLC and USAW 767. Solar Capital Ltd. s investments in SODO Corp. and SOCAY Corp. each include a one dollar investment in common shares.
- (14) Founders Shares.
- (15) Contingent Founders Shares.
- (16) Includes an unfunded commitment of \$15,600 Canadian Dollars or \$15,313 U.S Dollars as of December 31, 2011.
- (17) Indicates an investment held by Solar Capital Ltd. through its wholly-owned subsidiary Solar Capital Funding II LLC. Such investments are pledged as collateral under the Senior Secured Loan Facility (see Note 6 to the consolidated financial statements) and are not generally available to the creditors of Solar Capital Ltd. Unless otherwise noted, as of December 31, 2011, all other investments were pledged as collateral for the Senior Secured Revolving Credit Facility and the Term Loan (see Note 6 to the consolidated financial statements).
- (18) Indicates an investment partially held by Solar Capital Ltd. through its wholly-owned subsidiary Solar Capital Funding II LLC. (See note 17 above for further explanation.) Par amounts held through Solar Capital Funding II LLC include: Asurion \$14,224; Fulton Holding Corp. \$18,000; Interactive Health Solutions, Inc. \$10,236; Roundy s Supermarkets Inc. \$10,000; Transplace Texas, LP \$18,800; ViaWest Inc. \$15,239; Vision Holding Corp \$13,883; Earthbound \$23,500; Midcap Financial Intermediate Holdings, LLC \$23,500; and Rug Doctor L.P. \$9,515. Remaining par balances are held directly by Solar Capital Ltd.

(19) Includes an unfunded commitment of \$1,250.

F-11

SOLAR CAPITAL LTD.

CONSOLIDATED SCHEDULE OF INVESTMENTS (continued)

December 31, 2011

(in thousands, except shares)

- (20) Investment is on non-accrual status.
- (21) Indicates assets that the Company believes do not represent qualifying assets under Section 55(a) of the Investment Company Act of 1940, as amended. Qualifying assets must represent at least 70% of the Company s total assets at the time of acquisition of any additional non-qualifying assets.
- (22) Includes PIK payable on \$12,466 of par at 4.50% PIK, \$14,405 of par at 5.25% PIK, \$14,839 of par at 8.00% PIK, and \$9,515 of par at 3.50% PIK. See notes to consolidated financial statements.

F-12

SOLAR CAPITAL LTD.

CONSOLIDATED SCHEDULE OF INVESTMENTS (continued)

December 31, 2011

(in thousands, except shares)

Percentage of Total Investments (at fair value) as **Industry Classification** of December 31, 2011 Beverage, Food & Tobacco 16% Insurance 10% Banking 10% Personal, Food & Misc. Services 8% Leisure, Amusement, Entertainment 7% Healthcare, Education & Childcare 5% Farming & Agriculture 5% Grocery 5% Retail Stores 4% Diversified/Conglomerate Service 4% Personal & Nondurable Consumer Products 4% Aerospace & Defense 4% Buildings & Real Estate 3% Cargo Transport 2% Hotels, Motels, Inns and Gaming 2% Machinery 2% Personal Transportation 2% Mining, Steel, Iron & Nonprecious Metals 1% Textiles & Leather 1% Broadcasting & Entertainment 1% Electronics 1% Telecommunications 1% 1% Home, Office Furnishing & Durable Consumer Products 1% 100%

See notes to consolidated financial statements.

SOLAR CAPITAL LTD.

NOTES TO CONSOLIDATED FINANCIAL STATEMENTS (unaudited)

September 30, 2012

(in thousands, except shares)

Note 1. Organization

Solar Capital Ltd. (Solar Capital, we, or the Company), a Maryland corporation formed in November 2007, is a closed-end, externally managed, non-diversified management investment company that has elected to be treated as a business development company (BDC) under the Investment Company Act of 1940, as amended (the 1940 Act). In addition, for tax purposes the Company has elected to be treated as a regulated investment company (RIC) under Subchapter M of the Internal Revenue Code of 1986, as amended (the Code). In February 2010, Solar Capital Ltd. completed its initial public offering.

The Company s investment objective is to generate both current income and capital appreciation through debt and equity investments. We invest primarily in leveraged middle-market companies in the form of senior secured loans, mezzanine loans and equity securities. From time to time, we may also invest in public companies. Our business model is focused primarily on the direct origination of investments through portfolio companies or their financial sponsors. Our investments generally range between \$20 million and \$100 million each, although we expect that this investment size will vary, including proportionately with the size of our capital base.

Note 2. Significant Accounting Policies

Basis of Presentation The accompanying consolidated financial statements have been prepared on the accrual basis of accounting in conformity with accounting principles generally accepted in the United States of America (GAAP), and include the accounts of the Company and its wholly-owned subsidiaries, Solar Capital Luxembourg I S.a.r.l., which was incorporated under the laws of the Grand Duchy of Luxembourg on April 26, 2007, and Solar Capital Funding II LLC (SC Funding), a Delaware limited liability company formed on December 8, 2010. The consolidated financial statements reflect all adjustments and reclassifications which, in the opinion of management, are necessary for the fair presentation of the results of the operations and financial condition for the periods presented. All significant intercompany balances and transactions have been eliminated. Certain prior period amounts have been reclassified to conform to current year presentation.

Interim financial statements are prepared in accordance with GAAP for interim financial information and pursuant to the requirements for reporting on Form 10-Q and Articles 6 or 10 of Regulation S-X. Accordingly, they do not include all of the information and notes required by GAAP for annual financial statements. In the opinion of management, all adjustments, consisting solely of normal recurring accruals considered necessary for the fair presentation of financial statements for the interim period, have been included. The current period s results of operations will not necessarily be indicative of results that ultimately may be achieved for the fiscal year ending December 31, 2012.

Investments The Company applies fair value accounting in accordance with GAAP. Securities transactions are accounted for on trade date. Securities for which market quotations are readily available on an exchange are valued at such price as of the closing price on the valuation date. The Company may also obtain quotes with respect to certain of its investments from pricing services or brokers or dealers in order to value assets. When doing so, the Company determines whether the quote obtained is sufficient according to GAAP to determine the fair value of the security. If determined adequate, the Company uses the quote obtained.

Securities for which reliable market quotations are not readily available or for which the pricing source does not provide a valuation or methodology or provides a valuation or methodology that, in the judgment of the Company s Investment Adviser or Board of Directors (the Board), does not represent fair value, shall each be valued as follows:

1) The quarterly valuation process begins with each portfolio company or investment being initially valued by the investment professionals responsible for the portfolio investment;

Table of Contents 91

F-14

SOLAR CAPITAL LTD.

NOTES TO CONSOLIDATED FINANCIAL STATEMENTS (unaudited) (continued)

September 30, 2012

(in thousands, except shares)

- 2) Preliminary valuation conclusions are then documented and discussed with senior management;
- 3) Third-party valuation firms are engaged by, or on behalf of, the Board to conduct independent appraisals and review management s preliminary valuations and make their own independent assessment, for all material assets; and
- 4) The Board discusses valuations and determines the fair value of each investment in the portfolio in good faith based on the input of our Investment Adviser (Note 4) and, where appropriate, the respective independent valuation firms.

Valuation methods, among other measures and as applicable, may include comparisons of financial ratios of the portfolio companies that issued such securities to peer companies that are public, the nature and realizable value of any collateral, the portfolio company s ability to make payments and its earnings and discounted cash flows, the markets in which the portfolio company does business, and other relevant factors.

When an external event such as a purchase transaction, public offering or subsequent equity sale occurs, the Company will consider the pricing indicated by the external event to corroborate the valuation. Due to the inherent uncertainty of determining the fair value of investments that do not have a readily available market value, the fair value of the investments may differ significantly from the values that would have been used had a readily available market value existed for such investments, and the differences could be material.

Investments of sufficient credit quality purchased within 60 days of maturity are valued at cost plus accreted discount, or minus amortized premium, which approximates fair value.

Credit Facilities The Company has made an irrevocable election to apply the fair value option of accounting to the certain credit facilities and senior secured notes (see Note 6), in accordance with Accounting Standards Codification (ASC) 825-10. The Company uses an independent third-party valuation firm to measure their fair values.

Cash and Cash Equivalents Cash and cash equivalents include investments in money market accounts or investments with original maturities of three months or less.

Revenue Recognition The Company s revenue recognition policies are as follows:

Sales: Gains or losses on the sale of investments are calculated by using the specific identification method.

Interest Income: Interest income, adjusted for amortization of premium and accretion of discount, is recorded on an accrual basis. Origination, closing and/or commitment fees associated with investments in portfolio companies are accreted into interest income over the respective terms of the applicable loans. Upon the prepayment of a loan or debt security, any prepayment penalties and unamortized loan origination, closing and commitment fees are recorded as part of interest income. The Company has loans in its portfolio that contain a payment-in-kind (PIK) provision. PIK interest is accrued at the contractual rates and added to the loan principal on the reset dates.

Dividend Income: Dividend income on preferred equity securities is recorded as dividend income on an accrual basis to the extent that such amounts are payable by the portfolio company and are expected to be collected. Dividend income on common equity securities is recorded on the record date for private portfolio companies or on the ex-dividend date for publicly traded portfolio companies.

Non-accrual: Loans are placed on non-accrual status when principal or interest payments are past due 30 days or more or when there is reasonable doubt that principal or interest will be collected. Accrued interest is

F-15

SOLAR CAPITAL LTD.

NOTES TO CONSOLIDATED FINANCIAL STATEMENTS (unaudited) (continued)

September 30, 2012

(in thousands, except shares)

generally reversed when a loan is placed on non-accrual status. Interest payments received on non-accrual loans may be recognized as income or applied to principal depending upon management s judgment. Non-accrual loans are restored to accrual status when past due principal and interest are paid and, in management s judgment, are likely to remain current.

Fee Revenue Receivable Fee revenue receivable consists of premium payments owed to the Company at the maturity of certain loans. The premium payments are recorded as a receivable at the inception of the loan and are accreted into interest income over the respective terms of the applicable loans.

Deferred Fee Revenue Deferred fee revenue represents the unearned portion of premium payments owed to the Company at the maturity of certain loans.

U.S. Federal Income Taxes The Company has elected to be treated as a RIC under subchapter M of the Code and operates in a manner so as to qualify for the tax treatment applicable to RICs. In order to qualify as a RIC, among other things, the Company is required to timely distribute to its stockholders at least 90% of investment company taxable income, as defined by the Code, for each year. Depending on the level of taxable income earned in a given tax year, we may choose to carry forward taxable income in excess of current year dividend distributions into the next tax year and pay a 4% excise tax on such income, as required. To the extent that the Company estimates that its current year annual taxable income may be in excess of estimated current year dividend distributions, the Company may accrue an excise tax on estimated excess taxable income as it is earned. For the nine months ended September 30, 2012, \$343 was accrued for estimated U.S. Federal excise tax.

Although the Company files federal and state tax returns, its major tax jurisdiction is federal. The Company s inception-to-date federal tax years remain subject to examination by the Internal Revenue Service. The Company is also subject to taxes in Luxembourg, through Solar Capital Luxembourg I S.a.r.l., a wholly-owned subsidiary. Under the laws of Luxembourg, the Company pays a corporate income tax and a municipal business tax on its subsidiary s taxable income.

The Company has formed and used certain taxable subsidiaries to be taxed as a corporation for federal income tax purposes. These taxable subsidiaries allow the Company to hold portfolio companies organized as pass-through entities and still satisfy certain RIC income requirements. The Company does not consolidate the taxable subsidiaries for income tax purposes but recognizes the results of these subsidiaries for financial reporting purposes.

The Company evaluates tax positions taken or expected to be taken in the course of preparing its financial statements to determine whether the tax positions are more-likely-than-not of being sustained by the applicable tax authority. Tax positions not deemed to meet the more-likely-than-not threshold are reversed and recorded as a tax benefit or expense in the current year. All penalties and interest associated with income taxes are included in income tax expense. Conclusions regarding tax positions are subject to review and may be adjusted at a later date based on factors including, but not limited to, on-going analyses of tax laws, regulations and interpretations thereof. The Company did not have any uncertain tax positions that met the recognition or measurement criteria of ASC 740-10-25 nor did it have any unrecognized tax benefits as of the periods presented herein.

Capital Accounts Certain capital accounts including under (over) distributed net investment income, accumulated net realized gain or loss, net unrealized depreciation, and paid-in capital in excess of par, are adjusted, at least annually, for permanent differences between book and tax. In addition, the character of income and gains to be distributed is determined in accordance with income tax regulations that may differ from GAAP.

SOLAR CAPITAL LTD.

NOTES TO CONSOLIDATED FINANCIAL STATEMENTS (unaudited) (continued)

September 30, 2012

(in thousands, except shares)

At December 31, 2011, as a result of permanent book-to-tax differences, the Company decreased under (over) distributed net investment income by \$4,582, decreased accumulated net realized loss by \$8,555, and decreased paid-in capital in excess of par value by \$3,973. Aggregate stockholders equity was not affected by this reclassification.

Dividends Dividends and distributions to common stockholders are recorded on the ex-dividend date. Quarterly dividend payments are determined by the Board and are generally based upon taxable earnings estimated by management. Net realized capital gains, if any, are typically distributed at least annually, although we may decide to retain such capital gains for investment. We have adopted a dividend reinvestment plan that provides for reinvestment of any distributions we declare in cash on behalf of our stockholders, unless a stockholder elects to receive cash. As a result, if our Board authorizes, and we declare, a cash dividend, then our stockholders who have not opted out of our dividend reinvestment plan will have their cash dividends automatically reinvested in additional shares of our common stock, rather than receiving the cash dividend. While we generally use newly issued shares to implement the plan, we may purchase shares in the open market in connection with our obligations under the plan. In particular, if our shares are trading at a significant discount to net asset value and we are otherwise permitted under applicable law to purchase such shares, we intend to purchase shares in the open market in connection with our obligations under our dividend reinvestment plan.

Foreign Currency Translation The accounting records of the Company are maintained in U.S. dollars. Foreign currency amounts are translated into U.S. dollars on the following basis:

- (i) Market value of investment securities, other assets and liabilities at the current rates of exchange.
- (ii) Purchase and sales of investment securities, income and expenses at the rates of exchange prevailing on the respective date of such transactions

The Company does not isolate that portion of realized and unrealized gains or losses on investments that result from changes in market prices of investments from those that result from fluctuations in foreign exchange rates. Net realized foreign currency gains or losses arise from sales or repayments of foreign denominated investments (recorded in realized gain/loss on investments), maturities or terminations of foreign currency derivatives (recorded in realized gain/loss on derivatives), repayments of foreign denominated liabilities and other transactional gain or loss resulting from fluctuations in foreign exchange rates on amounts received or paid (recorded in realized gain/loss on foreign exchange). Net unrealized foreign exchange gains and losses arise from valuation changes in foreign denominated assets and liabilities, resulting from changes in exchange rates, including unrealized foreign exchange gains and losses on investments (recorded in unrealized gain/loss on investments), foreign currency derivatives (recorded in unrealized gain/loss on derivatives), and all other assets and liabilities (recorded in unrealized gain/loss on foreign exchange).

The Company s investments in foreign securities may involve certain risks such as foreign exchange restrictions, expropriation, taxation or other political, social or economic risks, all of which could affect the market and/or credit risk of the investment. In addition, changes in the relationship of foreign currencies to the U.S. dollar can significantly affect the value of these investments and therefore the earnings of the Company.

Derivative Instruments and Hedging Activity The Company recognizes derivatives as either assets or liabilities at fair value on its Consolidated Statements of Assets and Liabilities with valuation changes recorded as realized or unrealized gains and losses. The Company currently does not have any formally documented hedges that qualify for hedge accounting treatment.

Edgar Filing: Solar Capital Ltd. - Form 497

The Company generally uses foreign exchange forward contracts and/or borrowings on its multicurrency revolving credit facility to minimize foreign currency exchange risks. Changes in the values of the Company s

F-17

SOLAR CAPITAL LTD.

NOTES TO CONSOLIDATED FINANCIAL STATEMENTS (unaudited) (continued)

September 30, 2012

(in thousands, except shares)

foreign denominated assets are recorded in current earnings as realized and unrealized gains and losses; likewise, realized and unrealized gains and losses from derivatives and foreign denominated debt are also recorded in current earnings. The fair value of foreign exchange forward contracts is determined by recognizing the difference between the contract exchange rate and the current market exchange rate. Fluctuations in market values of assets and liabilities denominated in the same foreign currency offset in earnings, providing a natural foreign currency hedge.

The Company may use interest rate caps to create a synthetic ceiling on its borrowing rates. An interest rate cap is a derivative in which the buyer receives payments at the end of each period in which the interest rate exceeds an agreed cap rate. Interest payments on the Company s credit facilities are primarily LIBOR based. By purchasing caps on LIBOR, if LIBOR exceeds the cap rate, the Company will pay a higher interest rate on its credit facilities but receive an offsetting payment from the cap counterparty on the notional amount above the cap rate. Caps have an initial cost. The fair value of interest rate caps is determined using option pricing models that use readily available market inputs.

Deferred Offering Costs The Company records expenses related to shelf registration statement filings and other applicable offering costs as prepaid assets. These expenses are charged to capital upon utilization, in accordance with ASC 946-20-25.

Receivable for Investments Sold Receivable for investments sold represents a receivable for investments that have been sold but the proceeds have not been received.

Payable for Investments Purchased Payable for investments purchased represents a liability for investments that have been purchased but the proceeds have not been paid and any unfunded loan commitments.

Deferred Credit Facility Costs Deferred credit facility costs are amortized over the life of the related credit facility unless the fair value option was elected in accordance with ASC 825-10.

Use of Estimates in the Preparation of Financial Statements The preparation of consolidated financial statements in conformity with GAAP requires management to make estimates and assumptions that affect the reported amount of assets and liabilities at the date of the financial statements and the reported amounts of income and expenses during the reported period. Changes in the economic environment, financial markets and any other parameters used in determining these estimates could cause actual results to differ materially.

Subsequent Events Evaluation The Company evaluates the need for disclosures and/or adjustments resulting from subsequent events through the date the financial statements were issued.

Note 3. Investments

Investments consisted of the following as of September 30, 2012 and December 31, 2011:

		September 30, 2012				December 31, 2011		
	(Cost	Fair V	Value		Cost	Fa	air Value
Bank Debt/Senior Secured Loans	\$ 4	84,350	\$ 47	6,517	\$	426,201	\$	412,396
Subordinated Debt/Corporate Notes	5	08,558	49	4,594		604,157		546,859
Preferred Equity	1	48,921	14	7,852		15,107		14,664
Common Equity/Partnership Interests/Warrants		88,430	5	1,664		107,108		71,124
Total	\$ 1,2	30,259	\$ 1,17	0,627	\$ 1	,152,573	\$ 1	,045,043

F-18

SOLAR CAPITAL LTD.

NOTES TO CONSOLIDATED FINANCIAL STATEMENTS (unaudited) (continued)

September 30, 2012

(in thousands, except shares)

As of September 30, 2012, the Company had two non-accrual assets with a total market value of \$20,725. As of December 31, 2011, there was one non-accrual asset with a market value of \$5,875.

Note 4. Agreements

Solar Capital has an Investment Advisory and Management Agreement with Solar Capital Partners, LLC (the Investment Advisor), under which the Investment Adviser will manage the day-to-day operations of, and provide investment advisory services to, Solar Capital. For providing these services, the Investment Adviser receives a fee from Solar Capital, consisting of two components a base management fee and an incentive fee. The base management fee is determined by taking the average value of Solar Capital s gross assets at the end of the two most recently completed calendar quarters calculated at an annual rate of 2.00%. The incentive fee has two parts, as follows: one part is calculated and payable quarterly in arrears based on Solar Capital s pre-incentive fee net investment income for the immediately preceding calendar quarter. For this purpose, pre-incentive fee net investment income means interest income, dividend income and any other income (including any other fees (other than fees for providing managerial assistance), such as commitment, origination, structuring, diligence and consulting fees or other fees that we receive from portfolio companies) accrued during the calendar quarter, minus Solar Capital s operating expenses for the quarter (including the base management fee, any expenses payable under the Administration Agreement, and any interest expense and dividends paid on any issued and outstanding preferred stock, but excluding the incentive fee). Pre-incentive fee net investment income does not include any realized capital gains computed net of all realized capital losses and unrealized capital depreciation. Pre-incentive fee net investment income, expressed as a rate of return on the value of Solar Capital s net assets at the end of the immediately preceding calendar quarter, is compared to the hurdle rate of 1.75% per quarter (7% annualized). Our net investment income used to calculate this part of the incentive fee is also included in the amount of our gross assets used to calculate the 2% base management fee. Solar Capital pays the Investment Adviser an incentive fee with respect to Solar Capital s pre-incentive fee net investment income in each calendar quarter as follows: (1) no incentive fee in any calendar quarter in which Solar Capital s pre-incentive fee net investment income does not exceed the hurdle rate; (2) 100% of Solar Capital s pre-incentive fee net investment income with respect to that portion of such pre-incentive fee net investment income, if any, that exceeds the hurdle rate but is less than 2.1875% in any calendar quarter; and (3) 20% of the amount of Solar Capital s pre-incentive fee net investment income, if any, that exceeds 2.1875% in any calendar quarter. These calculations are appropriately pro-rated for any period of less than three months. The second part of the incentive fee is determined and payable in arrears as of the end of each calendar year (or upon termination of the Investment Advisory and Management Agreement, as of the termination date), commencing on February 12, 2007, and equals 20% of Solar Capital s cumulative realized capital gains less cumulative realized capital losses, unrealized capital depreciation (unrealized depreciation on a gross investment-by-investment basis at the end of each calendar year) and all capital gains upon which prior performance-based capital gains incentive fee payments were previously made to the adviser. For financial statement presentation purposes, a fee is accrued to include unrealized capital appreciation. No accrual was required for the capital gains based incentive fee for the nine months ended September 30, 2012 or for the year ended December 31, 2011.

Solar Capital has also entered into an Administration Agreement with Solar Capital Management, LLC (the Administrator) under which the Administrator provides administrative services for Solar Capital. For providing these services, facilities and personnel, Solar Capital reimburses the Administrator for Solar Capital s allocable portion of overhead and other expenses incurred by the Administrator in performing its obligations under the Administration Agreement, including rent. The Administrator will also provide, on Solar Capital s behalf, managerial assistance to those portfolio companies to which Solar Capital is required to provide such assistance.

F-19

SOLAR CAPITAL LTD.

NOTES TO CONSOLIDATED FINANCIAL STATEMENTS (unaudited) (continued)

September 30, 2012

(in thousands, except shares)

Note 5. Derivatives

The Company is exposed to interest rate risk both as a lender and a borrower. The Company s borrowing facilities and term loan bear interest at a floating rate, which means that rising interest rates would increase our cost of borrowing. To partially mitigate this risk, in 2011, the Company purchased two interest rate cap contracts, which effectively limit the interest rate payable on \$150 million of LIBOR based borrowings. The following table highlights the outstanding interest rate caps:

				September 30, 2012				Decem	ber 3		
		Notional				Ur	realized		Ur	realized	
Index Rate	Cap Rate	Amount	Expiration	Cost	Fair Valu	e Dep	oreciation	Fair Value	e Dep	oreciation	Counterparty
3 Month Libor	1.0%	\$ 100,000	1/13/2014	\$ 1,950	\$ 14	\$	(1,936)	\$ 279	\$	(1,671)	Wells Fargo
3 Month Libor	1.0%	50,000	5/4/2014	988	16		(972)	190		(798)	Wells Fargo
		\$ 150,000		\$ 2,938	\$ 30	\$	(2,908)	\$ 469	\$	(2,469)	

The Company is also exposed to foreign exchange risk through its investments denominated in foreign currencies. The Company attempts to mitigate this risk through the use of foreign currency forward contracts and/or borrowing in local currencies. As an investment company, all changes in the fair value of assets, including changes caused by foreign currency fluctuation, flow through current earnings.

As of September 30, 2012, there were no open forward foreign currency contracts outstanding. As of December 31, 2011, there were two open forward foreign currency contracts entered into with SunTrust, one selling 966 Euro and the other selling 12,989 GBP, for USD values of \$1,295 and \$20,308 at December 31, 2011, respectively. Unrealized appreciation as of December 31, 2011 totaled \$180, or \$44 and \$136, respectively, for the Euro and GBP foreign currency forward contracts.

The Company had no derivatives designated as hedging instruments at September 30, 2012 and December 31, 2011.

Note 6. Borrowing Facilities and Senior Secured Notes

Senior Secured Credit Facility In June 2012, Solar Capital Ltd. entered into a \$485 million Senior Secured Credit Facility comprised of \$450 million of multi-currency revolving credit and a \$35 million term loan. In August 2012, the Company added \$40 million under the Facility s accordion feature split \$25 million in USD revolving credit commitments and \$15 million in a term loan. Borrowings bear interest at a rate per annum equal to LIBOR plus 2.50% or the alternate base rate plus 1.50%. The Facility has no LIBOR floor requirement. Citibank N.A. acted as Administrative Agent, JPMorgan Chase Bank, N.A. acted as Syndication Agent, and SunTrust Bank acted as Documentation Agent for the Facility. The Facility matures in July 2016 and includes a ratable amortization in the fourth year. At September 30, 2012, total outstanding USD equivalent borrowings under the Facility were \$135,907.

The Facility may be increased up to \$800 million with new or existing lenders. The Facility also contains certain customary affirmative and negative covenants and events of default. In addition, the Facility contains certain financial covenants that among other things, requires the Company to maintain a minimum shareholder s equity and a minimum asset coverage ratio. The Company will pay the issuers of the term loans quarterly in arrears a commitment fee at the rate of 0.25% per annum on the average daily outstanding balance.

In conjunction with the establishment of the Facility, the predecessor facility and a term loan was retired, resulting in \$2,295 of non-recurring charges to expense unamortized costs.

F-20

SOLAR CAPITAL LTD.

NOTES TO CONSOLIDATED FINANCIAL STATEMENTS (unaudited) (continued)

September 30, 2012

(in thousands, except shares)

At September 30, 2012, the Company had outstanding non-USD borrowings on the revolving portion of the Facility. Unrealized appreciation (depreciation) on these outstanding borrowings is indicated in the table below:

Foreign Currency	Local Currency Amount	US\$ Basis of Borrowing	Current Value	Appı	realized reciation reciation)
British Pound	22,000	\$ 34,617	\$ 35,521	(\$	904)
British Pound	3,000	\$ 4,659	\$ 4,844	(\$	185)
British Pound	10,000	\$ 15,530	\$ 16,146	(\$	616)
Euro	11,000	\$ 13,589	\$ 14,134	(\$	545)
Canadian Dollar	15,000	\$ 15,205	\$ 15,262	(\$	57)
		\$ 83,600	\$ 85,907	(\$	2,307)

Senior Secured Notes On May 10, 2012, the Company closed a private offering of \$75,000 of Senior Secured Notes (Private Notes) with a fixed interest rate of 5.875% and a maturity date of May 10, 2017. Interest on the Private Notes is due semi-annually on May 10th and November 10th. The Private Notes were issued in a private placement only to qualified institutional buyers pursuant to Rule 144A under the Securities Act of 1933, as amended.

Senior Secured Loan Facility On December 17, 2010, Solar Capital Ltd. entered into a \$100 million senior secured credit facility (the \$100 Million Facility) with Wells Fargo Securities LLC, as administrative agent. Solar Capital entered into (i) a Purchase and Sale Agreement (the Purchase and Sale Agreement) with SC Funding, pursuant to which Solar Capital will sell to SC Funding certain loans that it has originated or acquired, or will originate or acquire (the Loans) from time to time; (ii) a Loan and Servicing Agreement (the Loan and Servicing Agreement and, together with the Purchase and Sale Agreement, the Agreements) with SC Funding as borrower; and (iii) various supporting documentation. The \$100 Million Facility is secured by all of the assets held by SC Funding. The \$100 Million Facility, among other things, matures on December 17, 2015 and bears interest based on LIBOR plus 2.75%. Under the Agreements, Solar Capital and SC Funding, as applicable, are required to comply with various covenants, reporting requirements and other customary requirements for similar credit facilities. The Purchase and Sale Agreement includes usual and customary events of default for credit facilities of this nature.

The Company has made an irrevocable election to apply the fair value option of accounting to the Facility and the Private Notes in accordance with ASC 825-10. Accounting for the Facility and the Private Notes at fair value will better align the measurement methodologies of assets and liabilities, which may mitigate certain earnings volatility. As a result of this election, \$3,881 and \$1,128 of costs related to the establishment of the Facility and the Private Notes, respectively, were expensed as incurred, rather than being deferred and amortized over the life of the obligation. ASC 825-10 requires entities to record the fair value of the selected assets and liabilities on the face of the Consolidated Statements of Assets and Liabilities and changes in fair value of the Facility and the Private Notes are reported in the Consolidated Statements of Operations. For the three and nine months ended September 30, 2012, the Facility and the Private Notes had no net change in price as a percentage of par but recognizes unrealized (appreciation) depreciation on non-USD borrowings due to changes in foreign exchange rates as noted in the table above.

The weighted average annualized interest cost for all borrowings for the nine months ended September 30, 2012 and 2011 was 4.74% and 3.53%, respectively. These costs are exclusive of commitment fees and for other prepaid expenses, if any, related to establishing the Facility, the Private Notes, and the \$100 Million Credit Facility (collectively the Credit Facilities.) This weighted average annualized interest cost reflects the average

Edgar Filing: Solar Capital Ltd. - Form 497

F-21

SOLAR CAPITAL LTD.

NOTES TO CONSOLIDATED FINANCIAL STATEMENTS (unaudited) (continued)

September 30, 2012

(in thousands, except shares)

interest cost for all outstanding borrowings. For the nine months ended September 30, 2012 and 2011, average debt outstanding was \$184,061 and \$117,092, respectively. The maximum amounts borrowed on the Credit Facilities during the nine months ended September 30, 2012 and 2011 was \$279,327 and \$435,356, respectively. There was \$248,362 drawn on the Credit Facilities as of September 30, 2012 and \$236,355 as of December 31, 2011. At September 30, 2012 and December 31, 2011, the Company was in compliance with all financial and operational covenants required by the Credit Facilities.

Note 7. Fair Value

Fair value is defined as the price that would be received to sell an asset or paid to transfer a liability in an orderly transaction between market participants at the measurement date. GAAP establishes a framework for measuring fair value that includes a hierarchy used to classify the inputs used in measuring fair value. The hierarchy prioritizes the inputs to valuation techniques used to measure fair value into three levels. The level in the fair value hierarchy within which the fair value measurement falls is determined based on the lowest level input that is significant to the fair value measurement. The levels of the fair value hierarchy are as follows:

Level 1. Financial assets and liabilities whose values are based on unadjusted quoted prices for identical assets or liabilities in an active market that the Company has the ability to access (examples include active exchange-traded equity securities, exchange-traded derivatives, and most U.S. Government and agency securities).

Level 2. Financial assets and liabilities whose values are based on quoted prices in markets that are not active or model inputs that are observable either directly or indirectly for substantially the full term of the asset or liability. Level 2 inputs include the following:

- a) Quoted prices for similar assets or liabilities in active markets;
- b) Quoted prices for identical or similar assets or liabilities in non-active markets (examples include corporate and municipal bonds, which trade infrequently);
- Pricing models whose inputs are observable for substantially the full term of the asset or liability (examples include most over-the-counter derivatives, including foreign exchange forward contracts); and
- d) Pricing models whose inputs are derived principally from or corroborated by observable market data through correlation or other means for substantially the full term of the asset or liability.

Level 3. Financial assets and liabilities whose values are based on prices or valuation techniques that require inputs that are both unobservable and significant to the overall fair value measurement. These inputs reflect management s own assumptions about the assumptions a market participant would use in pricing the asset or liability (examples include certain of our private debt and equity investments) and long-dated or complex derivatives (including certain equity and currency derivatives).

When the inputs used to measure fair value fall within different levels of the hierarchy, the level within which the fair value measurement is categorized is based on the lowest level input that is significant to the fair value measurement in its entirety. For example, a Level 3 fair value measurement may include inputs that are observable (Levels 1 and 2) and unobservable (Level 3). Therefore gains and losses for such assets and

Edgar Filing: Solar Capital Ltd. - Form 497

liabilities categorized within the Level 3 table below may include changes in fair value that are attributable to both observable inputs (Levels 1 and 2) and unobservable inputs (Level 3). Further, it should be noted that the following tables do not take into consideration the effect of offsetting Levels 1 and 2 financial instruments entered into by the Company that economically hedge certain exposures to the Level 3 positions.

F-22

SOLAR CAPITAL LTD.

NOTES TO CONSOLIDATED FINANCIAL STATEMENTS (unaudited) (continued)

September 30, 2012

(in thousands, except shares)

A review of fair value hierarchy classifications is conducted on a quarterly basis. Changes in the observability of valuation inputs may result in a reclassification for certain financial assets or liabilities. Reclassifications impacting Level 3 of the fair value hierarchy are reported as transfers in/out of the Level 3 category as of the beginning of the quarter in which the reclassifications occur.

The following tables present the balances of assets and liabilities measured at fair value on a recurring basis as of September 30, 2012 and December 31, 2011:

Fair Value Measurements

As of September 30, 2012

	Level 1	Level 2	Level 3	Total
Assets:				
Bank Debt/Senior Secured Loans		25,920	450,597	476,517
Subordinated Debt / Corporate Notes		30,076	464,518	494,594
Preferred Equity			147,852	147,852
Common Equity / Partnership Interests / Warrants	6,340		45,324	51,664
Derivative assets interest rate caps contracts		30		30
Liabilities:				
The Facility and Private Notes			210,907	210,907

Fair Value Measurements

As of December 31, 2011

	Level 1	Level 2	Level 3	Total
Assets:				
Bank Debt/Senior Secured Loans	\$	\$ 46,377	\$ 366,019	\$ 412,396
Subordinated Debt / Corporate Notes		10,508	536,351	546,859
Preferred Equity			14,664	14,664
Common Equity / Partnership Interests / Warrants	11,460		59,664	71,124
Derivative assets interest rate cap		469		469
Derivative assets forward contracts		180		180

SOLAR CAPITAL LTD.

NOTES TO CONSOLIDATED FINANCIAL STATEMENTS (unaudited) (continued)

September 30, 2012

(in thousands, except shares)

The tables below provide a summary of the changes in fair value of Level 3 assets and liabilities for the nine months ended September 30, 2012 and the year ended December 31, 2011, as well as the portion of gains or losses included in income attributable to unrealized gains or losses related to those assets and liabilities still held at September 30, 2012 and December 31, 2011:

Fair Value Measurements Using Level 3 Inputs

As of September 30, 2012

							C	ommon
	Ba	ank Debt/]	Equity/
		Senior					Pa	rtnership
	5	Secured	Subordinated Debt/				Iı	nterests/
		Loans	Corp	orate Notes	Prefe	rred Equity	V	arrants
Fair value, December 31, 2011	\$	366,019	\$	536,351	\$	14,664	\$	59,664
Total gains or losses included in earnings:								
Net realized gain (loss)				(20,322)				11,002
Net change in unrealized gain (loss)		4,439		36,181		(624)		(7,220)
Purchase of investment securities		170,748		92,174		134,090		2,879
Proceeds from dispositions of investment securities		(90,609)		(179,866)		(278)		(21,001)
Transfers in/out of Level 3								
Fair value, September 30, 2012	\$	450,597	\$	464,518	\$	147,852	\$	45,324
Unrealized gains (losses) for the period relating to those Level 3 assets that were still held by the Company at the end of the period:								
Net change in unrealized gain (loss): During the nine months ended September 30, 2012, there	\$ were n	(9,408) o transfers in a	\$ and out o	(11,363) f Levels 1 and 2	\$ 2.	(1,068)	\$	(31,964)

Fair Value Measurements Using Level 3 Inputs

As of December 31, 2011

			Common
Bank Debt/			Equity/
Senior			Partnership
Secured	Subordinated Debt/		Interests/
Loans	Corporate Notes	Preferred Equity	Warrants

Edgar Filing: Solar Capital Ltd. - Form 497

Fair value, December 31, 2010	\$ 200,532	\$ 566,308	\$ 3,934	\$ 53,092
Total gains or losses included in earnings:				
Net realized gain (loss)	(87)	6,218		(4,500)
Net change in unrealized gain (loss)	(13,392)	(6,991)	(448)	6,931
Purchase of investment securities	247,421	115,852	11,178	7,942
Proceeds from dispositions of investment securities	(68,455)	(103,971)		(3,801)
Transfers in/out of Level 3		(41,065)		
Fair value, December 31, 2011	\$ 366,019	\$ 536,351	\$ 14,664	\$ 59,664
Unrealized gains (losses) for the period relating to				
those Level 3 assets that were still held by the				
Company at the end of the period:				
Net change in unrealized gain (loss):	\$ (15,535)	\$ (17,844)	\$ (448)	\$ 4,988

SOLAR CAPITAL LTD.

NOTES TO CONSOLIDATED FINANCIAL STATEMENTS (unaudited) (continued)

September 30, 2012

(in thousands, except shares)

During 2011, one investment with a fair value of \$41,065 was transferred from Level 3 to Level 2 as a result of an increase in the availability and reliability of third party market quotes for this investment. During 2011, one asset with a fair value of \$9,900 was transferred from Level 2 to Level 1 when trading restrictions expired on a publicly traded equity investment.

The following table shows a reconciliation of the beginning and ending balances for fair valued liabilities measured using significant unobservable inputs (Level 3) for the nine months ended September 30, 2012:

	For	the nine
		hs ended per 30, 2012
The Facility and Private Notes		
Beginning fair value	\$	
Total unrealized appreciation		
Borrowings		314,907
Repayments		(104,000)
Transfers in/out of Level 3		
Ending fair value	\$	210,907

The Company has made an irrevocable election to apply the fair value option of accounting to the Facility and the Private Notes, in accordance with ASC 825-10. On September 30, 2012, there were borrowings of \$135,907 and \$75,000, respectively, on the Facility and the Private Notes. For the three and nine months ended September 30, 2012, the Facility and the Private Notes had no net change in unrealized (appreciation) depreciation. The Company used an independent third-party valuation firm to measure the fair value of the Facility and Private Notes.

The Company typically determines the fair value of its performing debt investments utilizing a yield analysis. In a yield analysis, a price is ascribed for each investment based upon an assessment of current and expected market yields for similar investments and risk profiles. Additional consideration is given to current contractual interest rates, relative maturities and other key terms and risks associated with an investment. Among other factors, a significant determinant of risk is the amount of leverage used by the portfolio company relative to the total enterprise value of the company, and the rights and remedies of our investment within each portfolio company.

Significant unobservable quantitative inputs typically used in the fair value measurement of the Company s Level 3 assets and liabilities primarily reflect current market yields, including indices, and readily available quotes from brokers, dealers, and pricing services as indicated by comparable assets and liabilities, as well as enterprise values and EBITDA multiples of similar companies, and comparable market transactions for equity securities.

SOLAR CAPITAL LTD.

NOTES TO CONSOLIDATED FINANCIAL STATEMENTS (unaudited) (continued)

September 30, 2012

(in thousands, except shares)

Quantitative information about the Company s Level 3 asset and liability fair value measurements as of September 30, 2012 is summarized in the table below:

Quantitative Information about Level 3 Fair Value Measurements

	Asset or Liability	Fair Value at September 30, 2012	Valuation Techniques/Methodology	Unobservable Input	Range (W	_
Senior Secured / Bank Debt	Asset	\$ 450,597	Yield Analysis/Market Approach/Broker quoted	Market Yields / Bid-Ask Spreads	10.5% (12.9	17.0% 9%)
Subordinated Debt / Corporate Note	Asset	\$ 464,518	Yield Analysis/Market Approach/Broker quoted	Market Yields / Bid-Ask Spreads	12.00% (14.7	18.0% 7%)
Preferred Equity	Asset	\$ 147,852	Yield Analysis	Market Yields	8.0% (14.3	15.00% 3%)
Common Equity	Asset	\$ 45,324	Market Approach	Enterprise Value	6.8x	10.0x
The Facility	Liability	\$ 135,907	Yield Analysis/Market Approach	Market Yields	L+0.5% (L+2.	L+5.5% 7%)
Private Notes	Liability	\$ 75,000	Yield Analysis/Market Approach	Market Yields	4.5% (6.7	7.3% %)

Significant increases or decreases in any of the above unobservable inputs in isolation, including unobservable inputs used in deriving bid-ask spreads, if applicable, would result in a significantly lower or higher fair value measurement for such assets and liabilities.

Note 8. Earnings Per Share

The following information sets forth the computation of basic and diluted earnings (loss) per share, pursuant to ASC 260-10, for the three and nine months ended September 30, 2012 and 2011, respectively:

	 ee months ended tember 30, 2012	 ee months ended tember 30, 2011		e months ended ber 30, 2012	e	e months ended ber 30, 2011
Numerator for basic and diluted			_		_	
increase in net assets per share:	\$ 30,243	\$ (51,944)	\$	92,463	\$	9,458
Denominator for basic and diluted						
weighted average share:	36,948,921	36,498,451	3	36,732,790	3	6,442,550
Basic and diluted earnings (loss)						
per share:	\$ 0.82	\$ (1.42)	\$	2.52	\$	0.26
Note 9. Taxation						

We did not have any uncertain tax positions that met the recognition or measurement criteria of ASC 740-10-25, *Income Taxes*, nor did we have any unrecognized tax benefits as of the periods presented herein. Although we file federal and state tax returns, our major tax jurisdiction is

federal. Our inception-to-date federal tax years remain subject to examination by the Internal Revenue Service.

F-26

SOLAR CAPITAL LTD.

NOTES TO CONSOLIDATED FINANCIAL STATEMENTS (unaudited) (continued)

September 30, 2012

(in thousands, except shares)

Note 10. Financial Highlights

The following is a schedule of financial highlights for the nine months ended September 30, 2012 and for the year ended December 31, 2011:

	e	Nine months ended September 30, 2012		ar ended ber 31, 2011
Per Share Data:(a)				
Net asset value, beginning of year	\$	22.02	\$	22.73
Net investment income		1.57		2.25
Net realized and unrealized gain (loss)		0.95		(0.57)
Net increase in net assets resulting from operations		2.52		1.68
Dividends to shareholders		(1.83)		(2.40)
Effect of dilution		(0.01)		0.01
Net asset value, end of period	\$	22.70	\$	22.02
Total return(b)		12.23%		(1.07)%
Net assets, end of period	\$	877,603	\$	805,941
Per share market value at end of period	\$	22.92	\$	22.09
Shares outstanding end of period	3	38,667,196		36,608,038
Ratio to average net assets:(c)				
Expenses without incentive fees		4.76%		4.45%
Incentive fees		1.75%		2.49%
Total expenses		6.51%		6.94%
Net investment income		6.99%		9.97%
Portfolio turnover ratio		39.21%		34.54%

(b)

⁽a) Calculated using the average shares outstanding method

Total return is based on the change in market price per share during the period and takes into account dividends reinvested with the dividend reinvestment plan. Not annualized for periods less than one year.

(c) Not annualized for nine months ended September 30, 2012

F-27

SOLAR CAPITAL LTD.

SCHEDULE OF INVESTMENTS IN AND ADVANCES TO AFFILIATES (unaudited)

(in thousands, except shares)

Schedule 12-14

Portfolio Company Investments Owned Greater than	Investment	As of September 30, 2012 Number of Shares/Principal Amount	Nine mont September Amount of dividends and interest included in income		•	As of nber 30, 2012 nir Value
25%						
AviatorCap SII, LLC I	Senior Secured Debt	3,225	\$ 345	\$	\$	3,225
AviatorCap SII, LLC II	Senior Secured Debt	4,733	479			4,733
AviatorCap SII, LLC III	Senior Secured Debt	5,151	824			5,152
USAW 767	Senior Secured Debt	3,539	173			3,539
SODO Corp.	Preferred Equity/					
	Common	2,117	130			2,371
SOCAY Corp.	Preferred Equity/					
	Common	13,719	858			14,490
SOINT, LLC	Senior Secured Debt	16,667	387			16,333
SOINT, LLC	Preferred Equity/					
	Common	86,667	196			8,667
Total Investments Owned Greater than 25%			\$ 3,392	\$	\$	58,510
Investments Owned Greater than						
5% and Less than 25%			_	_	_	
Ark Real Estate Partners LP	Equity	44,697,684	\$	\$	\$	34,864
AREP Fifty-Seventh LLC	Senior Debt	19,769	430			19,373
ARK Real Estate Partners II LP	Senior Debt	8,027	38			7,866
DS Waters of America, Inc.	Senior Debt	30,689	1,207			31,763
Senior Preferred 15% Units of DSW						
Group Holdings LLC	Preferred Equity	1,445,321	9,471			122,274
Participating Preferred Units of DSW						
Group Holdings LLC	Common Equity	1,296,078				
T . I						
Total Investments Owned Greater than 5% and Less than 25%			\$ 11,146	\$	\$	216,140

SOLAR CAPITAL LTD.

SCHEDULE OF INVESTMENTS IN AND ADVANCES TO AFFILIATES (unaudited) (continued)

(in thousands, except shares)

The table below represents the balance at the beginning of the year, December 31, 2011 and any gross additions and reductions and net unrealized gain (loss) made to such investments as well as the ending fair value as of September 30, 2012.

Gross additions represent increases in the investment from additional investments, payments in kind of interest or dividends.

Gross reductions represent decreases in the investment from sales of investments or repayments.

	Beginning Fair Value December 31, 2011	Gross additions	Gross reductions	Change in Unrealized Gain (Loss)	Fair Value as of September 30, 2012
AviatorCap SII, LLC I	\$ 3,671	\$ 19	\$ 503	\$ 38	\$ 3,225
AviatorCap SII, LLC II	5,611	27	964	58	4,732
AviatorCap SII, LLC III	8,724	83	3,704	50	5,152
USAW 767	4,831	34	1,365	39	3,539
SODO Corp.	1,949	107		315	2,371
SOCAY Corp.	12,668	660		1,162	14,490
SOINT, LLC		16,343		(10)	16,333
SOINT, LLC		8,667			8,667
Ark Real Estate Partners LP	35,820	2,879		(3,835)	34,864
AREP Fifty-Seventh LLC		19,769		(396)	19,373
ARK Real Estate Partners II LP		8,027		(161)	7,866
DS Waters of America, Inc.		36,437	6,755	2,081	31,763
Senior Preferred 15% Units of DSW Group					
Holdings LLC		124,532	276	(1,982)	122,274

Schedul	le 1	 2- 1	14
---------	------	--------------	----

		Year ended December 31, 2011					
Portfolio Company	Investment	As of December 31, 2011 Number of Shares/Principal Amount	divid interes	ount of ends and st included income	Amount of equity in net profit and loss	Dece	As of ember 31, 2011 er Value
Investments Owned Greater than 25%	THI V CSEINCHE	rimount		income	una ross	1 411	ı vuluc
AviatorCap SII, LLC I	Senior Debt	3,678	\$	288	\$	\$	3,671
AviatorCap SII, LLC II	Senior Debt	5,618		243			5,611
AviatorCap SII, LLC III	Senior Debt	8,696		628			8,724
USAW 767	Senior Debt	4,850		920			4,831
SODO Corp.	Preferred Equity/Common	2,009		96			1,949
SOCAY Corp.	Preferred Equity/Common	13,059		686			12,668
National Specialty Alloys, LLC	Equity	10,000		4,102			16,000
Total Investments Owned Greater than 25%			\$	6,963	\$	\$	53,454

Investments Owned Greater than 5% and Less

than 25%

than 25 %				
Ark Real Estate Partners LP	Equity	41,818,834		35,820
Total Investments Owned Greater than 5% and				
Less than 25%			\$ \$	35,820

F-29

SOLAR CAPITAL LTD.

SCHEDULE OF INVESTMENTS IN AND ADVANCES TO AFFILIATES (unaudited) (continued)

(in thousands, except shares)

The table below represents the balance at the beginning of the year, December 31, 2010 and any gross additions and reductions and net unrealized gain (loss) made to such investments as well as the ending fair value as of December 31, 2011.

Gross additions represent increases in the investment from additional investments, amortization and payments in kind of interest or dividends.

Gross reductions represent decreases in the investment from sales of investments or repayments.

	Beginning Fair Value December 31, 2010	Gross additions	Gross reductions	Change in Unrealized Gain (Loss)	Fair Value as of December 31, 2011
AviatorCap SII, LLC I	\$	\$ 4,047	\$ 369	(7)	\$ 3,671
AviatorCap SII, LLC II		6,094	476	(7)	5,611
AviatorCap SII, LLC III		10,062	1,366	28	8,724
USAW 767	6,618	76	1,848	(15)	4,831
SODO Corp.	390	1,619		(60)	1,949
SOCAY Corp.	3,500	9,559		(391)	12,668
National Specialty Alloys, LLC	10,000			6,000	16,000
Ark Real Estate Partners LP	29,235	7,066	53	(428)	35,820

F-30

Report of Independent Registered Public Accounting Firm

The Board of Directors and Shareholders

Solar Capital Ltd.:

We have reviewed the accompanying consolidated statement of assets and liabilities, including the consolidated schedule of investments, of Solar Capital Ltd. (the Company) as of September 30, 2012, and the consolidated statements of operations for the three and nine-month periods ended September 30, 2012 and 2011, the consolidated statement of changes in net assets for the nine-month period ended September 30, 2012 and consolidated statements of cash flows for the nine-month periods ended September 30, 2012 and 2011. These consolidated financial statements are the responsibility of the Company s management.

We conducted our reviews in accordance with the standards of the Public Company Accounting Oversight Board (United States). A review of interim financial information consists principally of applying analytical procedures and making inquiries of persons responsible for financial accounting and reporting matters. It is substantially less in scope than an audit conducted in accordance with the standards of the Public Company Accounting Oversight Board (United States), the objective of which is the expression of an opinion regarding the financial statements taken as a whole. Accordingly, we do not express such an opinion.

Based on our reviews, we are not aware of any material modifications that should be made to the accompanying consolidated financial statements in order for them to be in conformity with U.S. generally accepted accounting principles.

We have previously audited, in accordance with the standards of the Public Company Accounting Oversight Board (United States), the accompanying consolidated statement of assets and liabilities, including the consolidated schedule of investments, of Solar Capital Ltd. as of December 31, 2011, and the related consolidated statement of changes in net assets for the year ended December 31, 2011 and we expressed an unqualified opinion on them in our report dated February 22, 2012.

/s/ KPMG LLP

New York, New York

November 1, 2012

F-31

PROSPECTUS

\$1,000,000,000

Solar Capital Ltd.

Common Stock

Preferred Stock

Debt Securities

Warrants

Units

We are an externally managed finance company. Our investment objective is to generate both current income and capital appreciation through debt and equity investments. We invest primarily in leveraged companies, including middle-market companies, in the form of senior secured loans, mezzanine loans and equity securities.

We were formed in February 2007 as Solar Capital LLC, a Maryland limited liability company, and commenced operations in March 2007. On February 9, 2010, Solar Capital LLC was merged with and into Solar Capital Ltd., an externally managed, non-diversified, closed-end management investment company that has elected to be treated as a business development company under the Investment Company Act of 1940, or the 1940 Act. We are managed by Solar Capital Partners, LLC. Solar Capital Management, LLC provides the administrative services necessary for us to operate.

We may offer, from time to time, in one or more offerings or series, up to \$1,000,000,000 of our common stock, preferred stock, debt securities, warrants or units representing rights to purchase shares of our common stock, preferred stock or debt securities, which we refer to, collectively, as the securities. The preferred stock and warrants offered hereby may be convertible or exchangeable into shares of our common stock. The securities may be offered at prices and on terms to be described in one or more supplements to this prospectus.

In the event we offer common stock, the offering price per share of our common stock less any underwriting commissions or discounts will generally not be less than the net asset value per share of our common stock at the time we make the offering. However, we may issue shares of our common stock pursuant to this prospectus at a price per share that is less than our net asset value per share (a) with the prior approval of the majority of our common stockholders or (b) under such other circumstances as the SEC may permit.

The securities may be offered directly to one or more purchasers, or through agents designated from time to time by us, or to or through underwriters or dealers. The prospectus supplement relating to an offering will identify any agents or underwriters involved in the sale of the securities, and will disclose any applicable purchase price, fee, commission or discount arrangement between us and our agents or underwriters or among our underwriters or the basis upon which such amount may be calculated. See Plan of Distribution. We may not sell any of the securities through agents, underwriters or dealers without delivery of this prospectus and a prospectus supplement describing the method and terms of the offering of such securities.

Our common stock is listed on the NASDAQ Global Select Market under the symbol SLRC. On July 3, 2012, the last reported sales price on the NASDAQ Global Select Market for our common stock was \$22.79 per share.

This prospectus, and the accompanying prospectus supplement, contains important information about us that a prospective investor should know before investing in our common stock. Please read this prospectus, and the accompanying prospectus supplement, before investing, and keep it for future reference. We are required to file annual, quarterly and current reports, proxy statements and other information about us with the Securities and Exchange Commission. This information is available free of charge by contacting us by mail at 500 Park Avenue, New York, NY 10022, by telephone at (212) 993-1670 or on our website at http://www.solarcapltd.com. The Securities and Exchange Commission also maintains a website at http://www.sec.gov that contains such information. Information contained on our website is not incorporated by reference into this prospectus, and you should not consider that information to be part of this prospectus or the accompanying prospectus supplement.

An investment in our common stock is very risky and highly speculative. Shares of closed-end investment companies, including business development companies, frequently trade at a discount to their net asset value. In addition, the companies in which we invest are subject to special risks. See Risk Factors beginning on page 17 to read about factors you should consider, including the risk of leverage, before investing in our common stock.

Neither the Securities and Exchange Commission nor any state securities commission has approved or disapproved of these securities or determined if this prospectus is truthful or complete. Any representation to the contrary is a criminal offense.

This prospectus may not be used to consummate sales of shares of common stock unless accompanied by a prospectus supplement.

July 10, 2012

You should rely only on the information contained in this prospectus and the accompanying prospectus supplement. We have not authorized any dealer, salesman or other person to give any information or to make any representation other than those contained in this prospectus or any prospectus supplement to this prospectus. You must not rely upon any information or representation not contained in this prospectus or any such supplements as if we had authorized it. This prospectus and any such supplements do not constitute an offer to sell or a solicitation of any offer to buy any security other than the registered securities to which they relate, nor do they constitute an offer to sell or a solicitation of an offer to buy any securities in any jurisdiction to any person to whom it is unlawful to make such an offer or solicitation in such jurisdiction. The information contained in this prospectus and any such supplements is accurate as of the dates on their covers. Our business, financial condition, results of operations and prospects may have changed since then.

TABLE OF CONTENTS

	Page
<u>Summary</u>	1
Fees and Expenses	11
Selected Financial and Other Data	14
Risk Factors	17
Cautionary Statement Regarding Forward-Looking Statements	36
<u>Use of Proceeds</u>	37
Price Range of Common Stock and Distributions	38
Management s Discussion and Analysis of Financial Condition and Results of Operations	40
Senior Securities	54
<u>Business</u>	55
Portfolio Companies	69
Management	73
Portfolio Management	82
Investment Advisory and Management Agreement	83
Administration Agreement	89
License Agreement	89
Certain Relationships and Transactions	90
Control Persons and Principal Stockholders	91
Regulation as a Business Development Company	92
Determination of Net Asset Value	97
Dividend Reinvestment Plan	99
Material U.S. Federal Income Tax Considerations	101
Sale of Common Stock Below Net Asset Value	108
Issuance of Warrants or Securities to Subscribe for or Convertible into Shares of Our Common Stock	114
Description of Our Capital Stock	115
Description of Our Preferred Stock	122
Description of Our Warrants	123
Description of Our Debt Securities	124
Description of Our Units	137
Shares Eligible for Future Sale	138
Plan of Distribution	139
Custodian, Transfer and Distribution Paying Agent and Registrar	141
Brokerage Allocation and Other Practices	141
Legal Matters	141
Independent Registered Public Accounting Firm	141
Available Information	142

<u>Index to Financial Statements</u> F-1

ABOUT THIS PROSPECTUS

This prospectus is part of a registration statement that we have filed with the Securities and Exchange Commission, or SEC, using the shelf registration process. Under the shelf registration process, which constitutes a delayed offering in reliance on Rule 415 under the Securities Act of 1933, as amended, or the Securities Act, we may offer, from time to time, in one or more offerings or series, up to \$1,000,000,000 of our common stock, preferred stock, debt securities, units or warrants representing rights to purchase shares of our common stock, preferred stock or debt securities on the terms to be determined at the time of the offering. The securities may be offered at prices and on terms described in one or more supplements to this prospectus. This prospectus provides you with a general description of the securities that we may offer. Each time we use this prospectus to offer securities, we will provide a prospectus supplement that will contain specific information about the terms of that offering. A prospectus supplement may also add, update or change information contained in this prospectus. Please carefully read this prospectus and any such supplements together with any exhibits and the additional information described under Available Information and in the Summary and Risk Factors sections before you make an investment decision.

SUMMARY

This summary highlights some of the information in this prospectus. It is not complete and may not contain all of the information that you may want to consider. You should read carefully the more detailed information set forth under Risk Factors and the other information included in this prospectus and the documents to which we have referred.

We were formed in February 2007 as Solar Capital LLC, a Maryland limited liability company, and commenced operations in March 2007 after conducting a private placement of units of membership interest (units). On February 9, 2010, Solar Capital LLC was merged with and into Solar Capital Ltd., a Maryland corporation, which we refer to as the Solar Capital Merger, concurrent with the pricing of our initial public offering, leaving Solar Capital Ltd. as the surviving entity. Except where the context suggests otherwise, the terms we, us, our and Solar Capital refer to Solar Capital LLC prior to the Solar Capital Merger, and Solar Capital Ltd. after the Solar Capital Merger. In addition, the terms Solar Capital Partners or the investment adviser refer to Solar Capital Partners, LLC, and Solar Capital Management or the administrator refers to Solar Capital Management, LLC.

In this prospectus, we use the term leveraged to refer to companies of any size with non-investment grade debt outstanding or, if not explicitly rated, those which we believe would be rated as non-investment grade based on their leverage levels and other terms. In addition, we use the term middle-market to refer to companies with annual revenues between \$50 million and \$1 billion.

Solar Capital

Solar Capital Ltd., a Maryland corporation formed in November 2007, is a closed-end, externally managed, non-diversified management investment company that has elected to be treated as a business development company (BDC) under the Investment Company Act of 1940, as amended (the 1940 Act). In addition, for tax purposes we have elected to be treated as a regulated investment company (RIC) under Subchapter M of the Internal Revenue Code of 1986, as amended (the Code).

On February 9, 2010, we priced our initial public offering, selling 5.68 million shares of our common stock. Concurrent with our initial public offering, Michael S. Gross, our chairman and chief executive officer, and Bruce Spohler, our chief operating officer, collectively purchased an additional 0.6 million shares of our common stock through a private placement transaction exempt from registration under the Securities Act of 1933, as amended, or the Securities Act (the Concurrent Private Placement). Solar Capital Ltd. issued an aggregate of approximately 26.65 million shares of common stock and \$125 million in senior unsecured notes (the Senior Unsecured Notes) to the existing Solar Capital LLC unit holders in connection with the Solar Capital Merger. Solar Capital Ltd. had no assets or operations prior to completion of the Solar Capital Merger and as a result, the books and records of Solar Capital LLC have become the books and records of the surviving entity. As of December 17, 2010, the Senior Unsecured Notes have been repaid from proceeds of a private placement transaction that we completed on November 30, 2010 and from borrowings under our credit facility established in December 2010.

We invest primarily in U.S. middle-market companies, where we believe the supply of primary capital is limited and the investment opportunities are most attractive. Our investment objective is to generate both current income and capital appreciation through debt and equity investments. We invest primarily in leveraged middle-market companies in the form of senior secured loans, mezzanine loans and equity securities. From time to time, we may also invest in public companies. Our business model is focused primarily on the direct origination of investments through portfolio companies or their financial sponsors. Our investments generally range between \$20 million and \$100 million each, although we expect that this investment size will vary proportionately with the size of our capital base. We are managed by Solar Capital Partners. Solar Capital Management provides the administrative services necessary for us to operate. In addition, we may invest a

1

portion of our portfolio in other types of investments, which we refer to as opportunistic investments, which are not our primary focus but are intended to enhance our overall returns. These investments may include, but are not limited to, direct investments in public companies that are not thinly traded and securities of leveraged companies located in select countries outside of the United States.

As of March 31, 2012, our long-term investments totaled \$1.0 billion and our net asset value was \$830.1 million. Our portfolio was comprised of debt and equity investments in 34 portfolio companies and our income producing assets, which represented 92.4% of our total portfolio, had a weighted average annualized yield on a fair value basis of approximately 14.3%.

About Solar Capital Partners

Solar Capital Partners, our investment adviser, is controlled and led by Michael S. Gross, our chairman and chief executive officer, and Bruce Spohler, our chief operating officer. They are supported by a team of dedicated investment professionals, including senior team members Brian Gerson, Cedric Henley, David Mait and Suhail Shaikh. We refer to Messrs. Gross, Spohler, Gerson, Henley, Mait and Shaikh as Solar Capital Partners senior investment professionals. Solar Capital Partners investment team has extensive experience in the private equity and leveraged lending industries, as well as significant contacts with financial sponsors operating in those industries.

In addition, Solar Capital Partners presently serves as the investment adviser for Solar Senior Capital Ltd., or Solar Senior, a publicly traded business development company with more than \$300 million of investable capital that invests in the senior debt securities of leveraged middle-market companies similar to those we intend to target for investment. The investment team led by Messrs. Gross and Spohler has invested in approximately 95 different portfolio companies for Solar Capital and Solar Senior, which investments involved an aggregate of approximately 80 different financial sponsors, through March 31, 2012. Since Solar Capital s inception, these investment professionals have used their relationships in the middle-market financial sponsor and financial intermediary community to generate deal flow. As of July 3, 2012, Mr. Gross and Mr. Spohler beneficially owned, either directly or indirectly, approximately 5.79% and 5.61%, respectively, of our outstanding common stock.

Mr. Gross has 25 years of experience in the private equity, distressed debt and mezzanine lending businesses and has been involved in originating, structuring, negotiating, consummating and managing private equity, distressed debt and mezzanine lending transactions. We also rely on the 25 years of experience of Mr. Spohler, who has served as our chief operating officer and a partner of Solar Capital Partners since its inception. In addition to Messrs. Gross and Spohler, Solar Capital Partners senior investment professionals include Messrs. Gerson, Henley, Mait and Shaikh, each of whom has extensive experience in originating, evaluating and structuring investments in the types of middle-market companies we currently target.

Solar Capital Partners senior investment professionals have been active participants in the primary and secondary leveraged credit markets throughout their careers. They have effectively managed portfolios of distressed and mezzanine debt as well as other investment types. The depth of their experience and credit market expertise has led them through various stages of the economic cycle as well as several market disruptions.

2

Market Opportunity

Solar Capital invests primarily in senior secured loans, mezzanine loans and equity securities of middle-market leveraged companies. We believe that the size of this market, coupled with leveraged companies need for flexible sources of capital at attractive terms and rates, creates an attractive investment environment for us. See Business Market Opportunity.

Middle-market companies have faced increasing difficulty in accessing the capital markets. While many middle-market companies were formerly able to raise funds by issuing high-yield bonds, we believe this approach to financing has become more difficult in recent years as institutional investors have sought to invest in larger, more liquid offerings. In addition, many private finance companies that historically financed their lending and investing activities through securitization transactions have lost that source of funding and reduced lending significantly. Moreover, consolidation and the illiquid nature of investments have resulted in fewer middle-market lenders and market participants.

There is a large pool of uninvested private equity capital likely to seek additional capital to support their investments. There is currently over \$520 billion of uninvested private equity capital seeking debt financing to support acquisitions. We expect that middle-market private equity firms will continue to invest the approximately \$185 billion raised since 2000 in middle-market companies and that those private equity firms will seek to support their investments with mezzanine loans from sources such as Solar Capital. Additionally, over \$17.4 billion was raised by middle-market sponsors during 2011, which we believe demonstrates the continued appetite for middle-market acquisitions that require debt financing.

The significant amount of debt maturing through 2018 should provide additional demand for capital. A high volume of financings were completed between the years 2004 and 2007, which are expected to mature over the next few years. We believe that this supply of prospective lending opportunities coupled with a lack of available credit in the middle-market lending space may offer attractive risk-adjusted returns to investors.

Investing in private middle-market debt provides an attractive risk reward profile. In general, terms for illiquid, middle-market subordinated debt have been more attractive than those for larger corporations which are typically more liquid. We believe this is because fewer institutions are able to invest in illiquid asset classes. In 2011, on average, the total debt to EBITDA ratio for middle-market leveraged buyouts (LBOs) was 4.3x, versus 5.4x for large capitalization LBOs. This reduced leverage provides further cushion for borrowers to meet debt service obligations.

Therefore, we believe that there is an attractive opportunity to invest in senior secured loans, mezzanine loans and equity securities of leveraged companies, and that we are well positioned to serve this market.

Competitive Advantages and Strategy

We believe that we have the following competitive advantages over other providers of financing to leveraged companies. See Business Competitive Advantages and Strategy.

Management Expertise

As managing partner, Mr. Gross has principal management responsibility for Solar Capital Partners, to which he currently dedicates substantially all of his time. Mr. Gross has 25 years of experience in leveraged finance, private equity and distressed debt investing. Mr. Spohler, our chief operating officer and a partner of Solar Capital Partners, has 25 years of experience in evaluating and executing leverage finance transactions. We believe that Messrs. Gross and Spohler have developed a strong reputation in the capital markets, and that this experience provides us with a competitive advantage in identifying and investing in leveraged companies with the potential to generate returns.

In addition to Messrs. Gross and Spohler, Solar Capital Partners senior investment team includes Messrs. Gerson, Henley, Mait and Shaikh, each of whom has extensive experience in originating, evaluating and structuring investments in the types of middle-market companies we currently target. Solar Capital Partners senior investment professionals have an average of over 20 years of experience in the private equity and leveraged lending industries.

Investment Portfolio

Our portfolio investments consist of portfolio companies that have strong cash flows and have maintained financial and operating performance despite the recent economic climate. As of March 31, 2012, 99.5% of our total portfolio value of income producing assets, measured at fair value, was comprised of performing assets.

Investment Capacity

The proceeds from our initial public offering and the Concurrent Private Placement, the borrowing capacity under our credit facilities and our \$75 million senior secured notes (the Notes), and the expected repayments of existing investments provide us with a substantial amount of capital available for deployment into new investment opportunities. We believe we are well positioned for the current marketplace.

Solar Capital s Limited Leverage

As of March 31, 2012, we had total outstanding borrowings of \$163.6 million. We believe our relatively low level of leverage provides us with a competitive advantage, allowing us to anticipate providing a consistent dividend to our investors, as proceeds from our investments are available for reinvestment as opposed to being consumed by debt repayment. We may increase our relative level of debt in the future. However, we do not currently anticipate operating with a substantial amount of debt relative to our total assets.

Proprietary Sourcing and Origination

We believe that Solar Capital Partners senior investment professionals longstanding relationships with financial sponsors, commercial and investment banks, management teams and other financial intermediaries provide us with a strong pipeline of proprietary origination opportunities. We believe the broad expertise of Solar Capital Partners senior investment team and their ability to draw upon their average of over 20 years of investment experience enable us to identify, assess and structure investments successfully. We expect to continue leveraging the relationships Mr. Gross established while sourcing and originating investments at Apollo Investment Corporation as well as the financial sponsor relationships Mr. Spohler developed while he was a co-head of CIBC World Markets U.S. Leveraged Finance Group.

Since its inception, Solar Capital Partners has sourced investments in approximately 95 different portfolio companies for both Solar Capital and Solar Senior, collectively, which investments involved an aggregate of approximately 80 different financial sponsors, through March 31, 2012.

Versatile Transaction Structuring and Flexibility of Capital

We believe Solar Capital Partners senior investment team s broad expertise and ability to draw upon its extensive experience enable us to identify, assess and structure investments successfully across all levels of a company s capital structure and to manage potential risk and return at all stages of the economic cycle. While we are subject to significant regulation as a BDC, we are not subject to many of the regulatory limitations that govern traditional lending institutions such as banks. As a result, we believe that we can be more flexible than

4

such lending institutions in selecting and structuring investments, adjusting investment criteria, transaction structures and, in some cases, the types of securities in which we invest. We believe financial sponsors, management teams and investment banks see this flexibility as a benefit, making us an attractive financing partner.

Emphasis on Achieving Strong Risk-Adjusted Returns

Solar Capital Partners uses a disciplined investment and risk management process that emphasizes a rigorous fundamental research and analysis framework. Solar Capital Partners seeks to build our portfolio on a bottom-up basis, choosing and sizing individual positions based on their relative risk/reward profiles as a function of the associated downside risk, volatility, correlation with the existing portfolio and liquidity. At the same time, Solar Capital Partners takes into consideration a variety of factors in managing our portfolio and imposes portfolio-based risk constraints promoting a more diverse portfolio of investments and limiting issuer and industry concentration. Our value-oriented investment philosophy focuses on preserving capital and ensuring that our investments have an appropriate return profile in relation to risk. When market conditions make it difficult for us to invest according to our criteria, we are highly selective in deploying our capital. We do not pursue short-term origination targets. We believe this approach enables us to build an attractive investment portfolio that meets our return and value criteria over the long term.

We believe it is critical to conduct extensive due diligence on investment targets. In evaluating new investments we, through Solar Capital Partners, conduct a rigorous due diligence process that draws upon the investment experience, industry expertise and network of contacts of our senior investment professionals, as well as the other members of our investment team.

Deep Industry Focus with Substantial Information Flow

We concentrate our investing activities in industries characterized by strong cash flow and in which Solar Capital Partners investment professionals have deep investment experience. During his time with the Apollo entities, Mr. Gross oversaw investments in over 200 companies in 20 industries. As a result of their investment experience, Messrs. Gross and Spohler, together with Solar Capital Partners other senior investment professionals, have long-term relationships with management consultants and management teams in the industries we target, as well as substantial information concerning those industries.

Longer Investment Horizon

Unlike private equity and venture capital funds, we will not be subject to standard periodic capital return requirements. Such requirements typically stipulate that the capital of these funds, together with any capital gains on such invested funds, can only be invested once and must be returned to investors after a pre-agreed time period. We believe that our flexibility to make investments with a long-term view and without the capital return requirements of traditional private investment vehicles provides us with the opportunity to generate favorable returns on invested capital and enables us to be a better long-term partner for our portfolio companies.

Risk Factors

The value of our assets, as well as the market price of shares of our common stock, will fluctuate. Our investments may be risky, and you may lose all or part of your investment in us. Investing in Solar Capital involves other risks, including the following:

We operate in a highly competitive market for investment opportunities;

The lack of liquidity in our investments may adversely affect our business;

We may borrow money, which would magnify the potential for gain or loss on amounts invested and may increase the risk of investing in us;

To the extent we use debt to finance our investments, changes in interest rates will affect our cost of capital and net investment income;

There will be uncertainty as to the value of our portfolio investments;

We may experience fluctuations in our quarterly results;

We will become subject to corporate-level income tax on all of our income if we are unable to continue to qualify as a RIC under Subchapter M of the Code, which would have a material adverse effect on our financial performance;

We are dependent upon Solar Capital Partners key personnel for our future success;

We cannot assure you that shares of our common stock will not trade at a market price below our net asset value per share;

The net asset value per share of our common stock may be diluted if we sell or issue shares of our common stock at prices below the then current net asset value per share;

Our common stock price may be volatile and may decrease substantially;

There is a risk that our stockholders may not receive distributions or that our distributions may not grow over time;

Sales of substantial amounts of our common stock in the public market may have an adverse effect on the market price of our common stock; and

Regulations governing our operation as a BDC affect our ability to, and the way in which we, raise additional capital. As a BDC, the necessity of raising additional capital may expose us to risks, including the typical risks associated with leverage.

See Risk Factors beginning on page 17 and the other information included in this prospectus, for additional discussion of factors you should carefully consider before deciding to invest in our securities.

6

Operating and Regulatory Structure

Immediately prior to the pricing of our initial public offering, Solar Capital LLC was merged with and into Solar Capital Ltd., a Maryland corporation that is an externally managed, non-diversified closed-end management investment company which has elected to be treated as a BDC under the 1940 Act. As a BDC, we are required to meet regulatory tests, including the requirement to invest at least 70% of our total assets in qualifying assets. Qualifying assets generally include, among other things, securities of eligible portfolio companies. Eligible portfolio companies generally include U.S. companies that are not investment companies and that do not have securities listed on a national exchange. See Regulation as a Business Development Company. We may also borrow funds to make investments. In addition, we have elected to be treated for federal income tax purposes, and intend to continue to qualify annually, as a RIC under Subchapter M of the Code. See Material U.S. Federal Income Tax Considerations.

Our investment activities are managed by Solar Capital Partners and supervised by our board of directors. Solar Capital Partners is an investment adviser that is registered under the Investment Advisers Act of 1940, as amended (the Advisers Act). Under our investment advisory and management agreement, which we refer to as the Investment Advisory and Management Agreement, we have agreed to pay Solar Capital Partners an annual base management fee based on our gross assets as well as an incentive fee based on our performance. See Investment Advisory and Management Agreement. We have also entered into an administration agreement, which we refer to as the Administration Agreement, under which we have agreed to reimburse Solar Capital Management for the allocable portion of overhead and other expenses incurred by Solar Capital Management in performing its obligations under the Administration Agreement, including furnishing us with office facilities, equipment and clerical, bookkeeping and record keeping services at such facilities, as well as providing us with other administrative services. See Administration Agreement.

Our Corporate Information

Our offices are located at 500 Park Avenue, New York, New York 10022, and our telephone number is (212) 993-1670.

7

OFFERINGS

We may offer, from time to time, in one or more offerings or series, up to \$1,000,000,000 of our common stock, preferred stock, debt securities, units or warrants representing rights to purchase shares of our common stock, preferred stock or debt securities, on terms to be determined at the time of the offering. We will offer our securities at prices and on terms to be set forth in one or more supplements to this prospectus.

At our 2012 Annual Stockholders Meeting, subject to certain determinations required to be made by our board of directors, our stockholders approved our ability to sell or otherwise issue shares of our common stock, not exceeding 25% of our then outstanding common stock immediately prior to each such offering, at a price below the then current net asset value per share during a period beginning on May 3, 2012 and expiring on the earlier of the one-year anniversary of the date of the 2012 Annual Stockholders Meeting and the date of our 2013 Annual Stockholders Meeting, which is expected to be held in May 2013. However, notwithstanding such stockholder approval, since our initial public offering on February 9, 2010, we have not sold any shares of our common stock at a price below our then current net asset value per share. Any such issuance of shares of our common stock below net asset value will be dilutive to the net asset value of our common stock. See Risk Factors Risks Relating to an Investment in Our Securities and Sales of Common Stock Below Net Asset Value.

The securities may be offered directly to one or more purchasers, or through agents designated from time to time by us, or to or through underwriters or dealers. The prospectus supplement relating to an offering will identify any agents or underwriters involved in the sale of the securities, and will disclose any applicable purchase price, fee, commission or discount arrangement between us and our agents or underwriters or among our underwriters or the basis upon which such amount may be calculated. See Plan of Distribution. We may not sell any of the securities through agents, underwriters or dealers without delivery of this prospectus and a prospectus supplement describing the method and terms of the offering of such securities.

Set forth below is additional information regarding offerings of our common stock:

Use of Proceeds

Unless otherwise specified in a prospectus supplement, we intend to use the net proceeds from the sale of our securities for general corporate purposes, which includes, among other things, (a) investing in portfolio companies in accordance with our investment objective and strategies and market conditions and (b) repaying indebtedness. Each supplement to this prospectus relating to an offering will more fully identify the use of the proceeds from such offering. See Use of Proceeds.

NASDAQ Global Select Market symbol

SLRC

Distributions

To the extent that we have income available, we intend to distribute quarterly dividends to our stockholders. The amount of our dividends, if any, will be determined by our board of directors. Any dividends to our stockholders will be declared out of assets legally available for distribution. The specific tax characteristics of our dividends will be reported to shareholders after the end of each calendar year. We may issue preferred stock from time to time, although we have no immediate intention to do so. If we issue shares of preferred stock, holders of such preferred stock will be entitled to receive cash dividends at an annual rate that will be fixed or will vary for the successive dividend periods for each series. In general, the dividend periods for fixed rate preferred stock will be quarterly.

Taxation

We have elected to be treated for federal income tax purposes, and intend to continue to qualify annually, as a RIC under Subchapter M of the Code. As a RIC, we generally will not have to pay corporate-level federal income taxes on any ordinary income or capital gains that we distribute to our stockholders as dividends. To obtain and maintain our RIC tax treatment, we must meet specified source-of-income and asset diversification requirements and distribute annually at least 90% of our ordinary income and realized net short-term capital gains in excess of realized net long-term capital losses, if any. See Plan of Distribution and Material U.S. Federal Income Tax Considerations in this prospectus.

Leverage

We have historically and will in the future borrow funds to make investments. As a result, we will be exposed to the risks of leverage, which may be considered a speculative investment technique. The use of leverage magnifies the potential for gain and loss on amounts invested and therefore increases the risks associated with investing in our securities. In addition, the costs associated with our borrowings, including any increase in the management fee payable to our investment adviser, Solar Capital Partners, will be borne by our common stockholders.

Investment Advisory Fees

We pay Solar Capital Partners a fee for its services under the Investment Advisory and Management Agreement consisting of two components—a base management fee and an incentive fee. The base management fee is calculated at an annual rate of 2.00% of our gross assets, which includes any borrowings for investment purposes. The incentive fee consists of two parts. The first part is calculated and payable quarterly in arrears and equals 20% of our pre-incentive fee net investment income—for the immediately preceding quarter, subject to a preferred return, or—hurdle,—and a—catch up—feature. The second part is determined and payable in arrears as of the end of each calendar year (or upon termination of the Investment Advisory and Management Agreement) in an amount equal to 20% of our realized capital gains, if any, on a cumulative basis from inception through the end of each calendar year, computed net of all realized capital losses and unrealized capital depreciation on a cumulative basis, less the aggregate amount of any previously paid capital gain incentive fees. See—Investment Advisory and Management Agreement—in this prospectus.

Administration Agreement

We reimburse Solar Capital Management for the allocable portion of overhead and other expenses incurred by Solar Capital Management in performing its obligations under the Administration Agreement, including furnishing us with office facilities, equipment and clerical, bookkeeping and record keeping services at such facilities, as well as providing us with other administrative services. In addition, we reimburse Solar Capital Management for the fees and expenses associated with performing compliance functions, and our allocable

9

portion of the compensation of our chief financial officer and any administrative support staff. See Administration Agreement in this prospectus.

Trading

Shares of closed-end investment companies frequently trade at a discount to their net asset value. The risk that our shares may trade at a discount to our net asset value is separate and distinct from the risk that our net asset value per share may decline. We cannot predict whether our shares will trade above, at or below net asset value.

License Agreement

We have entered into a license agreement with Solar Capital Partners, pursuant to which Solar Capital Partners has agreed to grant us a non-exclusive license to use the name Solar Capital. See License Agreement in this prospectus.

Dividend Reinvestment Plan

We have adopted an opt out dividend reinvestment plan. If your shares of common stock are registered in your own name, your distributions will automatically be reinvested under our dividend reinvestment plan in additional whole and fractional shares of common stock, unless you opt out of our dividend reinvestment plan so as to receive cash dividends by delivering a written notice to our plan administrator. If your shares are held in the name of a broker or other nominee, you should contact the broker or nominee for details regarding opting out of our dividend reinvestment plan. Stockholders who receive distributions in the form of stock will be subject to the same federal, state and local tax consequences as stockholders who elect to receive their distributions in cash. See

Certain Anti-Takeover Measures

Our charter and bylaws, as well as certain statutory and regulatory requirements, contain certain provisions that may have the effect of discouraging a third party from making an acquisition proposal for us. These anti-takeover provisions may inhibit a change in control in circumstances that could give the holders of our common stock the opportunity to realize a premium over the market price for our common stock. See Description of Our Capital Stock in this prospectus.

Available Information

We are required to file periodic reports, current reports, proxy statements and other information with the SEC. This information is available at the SEC s public reference room at 100 F Street, NE, Washington, D.C. 20549 and on the SEC s website at http://www.sec.gov. The public may obtain information on the operation of the SEC s public reference room by calling the SEC at (202) 551-8090. This information is also available free of charge by contacting us at Solar Capital Ltd., 500 Park Avenue, New York, NY 10022, by telephone at (212) 993-1670 or on our website at http://www.solarcapltd.com.

10

FEES AND EXPENSES

The following table is intended to assist you in understanding the costs and expenses that you will bear directly or indirectly. We caution you that some of the percentages indicated in the table below are estimates and may vary. Except where the context suggests otherwise, whenever this prospectus contains a reference to fees or expenses paid by us or Solar Capital, or that we will pay fees or expenses, you will indirectly bear such fees or expenses as an investor in Solar Capital Ltd.

Stockholder transaction expenses:	
Sales load borne by us (as a percentage of offering price)	%(1)
Offering expenses borne by us (as a percentage of offering price)	%(2)
Dividend reinvestment plan expenses	None(3)
Total stockholder transaction expenses (as a percentage of offering price)	%(2)
Annual expenses (as a percentage of net assets attributable to common stock):	
Base management fee	2.54%(4)
Incentive fees payable under our Investment Advisory and Management Agreement	2.54%(5)
Interest payments on borrowed funds	1.30%(6)
Other expenses (estimated)	0.82%(7)
Total annual expenses	7.20%

Example

The following example demonstrates the projected dollar amount of total cumulative expenses that would be incurred over various periods with respect to a hypothetical investment in our common stock. In calculating the following expense amounts, we have assumed that our annual operating expenses would remain at the levels set forth in the table above and have excluded performance-based incentive fees. See Note 6 below for additional information regarding certain assumptions regarding our level of leverage. In the event that shares to which this prospectus relates are sold to or through underwriters, a corresponding prospectus supplement will restate this example to reflect the applicable sales load.

	1 Year	3 Years	5 Years	10 Years
You would pay the following expenses on a \$1,000 investment, assuming a 5% annual				
return	\$ 47	\$ 140	\$ 235	\$ 473

- (1) In the event that the shares of common stock to which this prospectus relates are sold to or through underwriters, a corresponding prospectus supplement will disclose the applicable sales load and the Example will be updated accordingly.
- (2) The prospectus supplement corresponding to each offering will disclose the applicable offering expenses and total stockholder transaction expenses.
- (3) The expenses of the dividend reinvestment plan are included in other expenses.
- (4) Our base management fee under the Investment Advisory and Management Agreement is based on our gross assets, which is defined as all the assets of Solar Capital, including those acquired using borrowings for investment purposes, and assumes the base management fee remains consistent with fees incurred for the three months ended March 31, 2012. See Investment Advisory and Management Agreement.
- (5) Assumes that annual incentive fees earned by our investment adviser, Solar Capital Partners, remain consistent with the incentive fees earned by Solar Capital Partners for the three months ended March 31, 2012. The incentive fee consists of two parts:

The first part, which is payable quarterly in arrears, equals 20% of the excess, if any, of our Pre-Incentive Fee Net Investment Income that exceeds a 1.75% quarterly (7.00% annualized) hurdle rate, which we refer to as the Hurdle, subject to a catch-up provision measured at the end of each calendar quarter. The first part of the incentive fee is computed and paid on income that may include interest that is accrued but not yet received in cash. The operation of the first part of the incentive fee for each quarter is as follows:

no incentive fee is payable to our investment adviser in any calendar quarter in which our Pre-Incentive Fee Net Investment Income does not exceed the Hurdle of 1.75%;

11

100% of our Pre-Incentive Fee Net Investment Income with respect to that portion of such Pre-Incentive Fee Net Investment Income, if any, that exceeds the Hurdle but is less than 2.1875% in any calendar quarter (8.75% annualized) is payable to our investment adviser. We refer to this portion of our Pre-Incentive Fee Net Investment Income (which exceeds the Hurdle but is less than 2.1875%) as the catch-up. The catch-up is meant to provide our investment adviser with 20% of our Pre-Incentive Fee Net Investment Income, as if a Hurdle did not apply when our Pre-Incentive Fee Net Investment Income exceeds 2.1875% in any calendar quarter; and 20% of the amount of our Pre-Incentive Fee Net Investment Income, if any, that exceeds 2.1875% in any calendar quarter (8.75% annualized) is payable to our investment adviser (once the Hurdle is reached and the catch-up is achieved, 20% of all Pre-Incentive Fee Investment Income thereafter is allocated to our investment adviser).

The second part of the incentive fee equals 20% of our Incentive Fee Capital Gains, if any, which equals our realized capital gains on a cumulative basis from inception through the end of each calendar year, computed net of all realized capital losses and unrealized capital depreciation on a cumulative basis, less the aggregate amount of any previously paid capital gain incentive fees. The second part of the incentive fee is payable, in arrears, at the end of each calendar year (or upon termination of the Investment Advisory and Management Agreement, as of the termination date). For a more detailed discussion of the calculation of this fee, see Investment Advisory and Management Agreement.

- (6) We may borrow funds from time to time to make investments to the extent we determine that the economic situation is conducive to doing so. The costs associated with our outstanding borrowings are indirectly born by our investors. For purposes of this section, we have computed interest expense using the average balance outstanding for all borrowings during the three months ended March 31, 2012. We used the LIBOR rate on March 31, 2012 and the interest rate on our revolving credit facilities and our \$35 million senior secured term loan (the Term Loan) on March 31, 2012. We have also included the estimated amortization of fees incurred in establishing our revolving credit facilities and our Term Loan as of March 31, 2012. Additionally, we included the estimated cost of commitment fees for unused balances on our revolving credit facilities. As of March 31, 2012, we had \$128.6 million outstanding and \$376.4 million remaining available to us under our revolving credit facilities and we had \$35 million outstanding under our Term Loan. We may also issue preferred stock, subject to our compliance with applicable requirements under the 1940 Act.
- (7) Other expenses are based on the amounts incurred for the three months ended March 31, 2012 and include our overhead expenses, including payments under our Administration Agreement based on our allocable portion of overhead and other expenses incurred by Solar Capital Management in performing its obligations under the Administration Agreement. See Administration Agreement.

The example and the expenses in the tables above should not be considered a representation of our future expenses, and actual expenses may be greater or less than those shown. While the example assumes, as required by the SEC, a 5% annual return, our performance will vary and may result in a return greater or less than 5%. The incentive fee under the Investment Advisory and Management Agreement, which, assuming a 5% annual return, would either not be payable or would have an insignificant impact on the expense amounts shown above, is not included in the example. This illustration assumes that we will not realize any capital gains (computed net of all realized capital losses and unrealized capital depreciation) in any of the indicated time periods. If we achieve sufficient returns on our investments, including through the realization of capital gains, to trigger an incentive fee of a material amount, our expenses and returns to our investors would be higher. For example, if we assumed that we received our 5% annual return completely in the form of net realized capital gains on our investments, computed net of all cumulative unrealized depreciation on our investments, the projected dollar amount of total cumulative expenses set forth in the above illustration would be as follows:

	1 Year	3 Years	5 Years	10 Years
You would pay the following expenses on a \$1,000 investment, assuming a 5% annual				
return	\$ 57	\$ 169	\$ 279	\$ 550

12

In addition, the example assumes no sales load. Also, while the example assumes reinvestment of all dividends at net asset value, participants in our dividend reinvestment plan will receive a number of shares of our common stock, determined by dividing the total dollar amount of the dividend payable to a participant by the market price per share of our common stock at the close of trading on the dividend payment date, which may be at, above or below net asset value unless the company makes open market purchases and the shares received will be determined based on the average price paid by our agent, plus commissions. See Dividend Reinvestment Plan for additional information regarding our dividend reinvestment plan.

13

SELECTED FINANCIAL AND OTHER DATA

The selected financial and other data below should be read in conjunction with our Management s Discussion and Analysis of Financial Condition and Results of Operations and the financial statements and notes thereto. Financial information is presented for the fiscal years ended December 31, 2011, 2010, 2009 and 2008 and for the period from March 13, 2007 (Solar Capital LLC inception) through December 31, 2007. Financial information for the periods ending December 31, 2011, 2010, 2009, 2008 and 2007 has been derived from our financial statements that were audited by KPMG LLP (KPMG), an independent registered public accounting firm. The financial information at and for the three months ended March 31, 2012 was derived from our unaudited financial statements and related notes. In the opinion of management, all adjustments, consisting solely of normal recurring accruals, considered necessary for the fair presentation of financial statements for the interim periods, have been included. Our results for the interim period may not be indicative of our results for the full year. See Management s Discussion and Analysis of Financial Condition and Results of Operations and Senior Securities below for more information.

(\$ in thousands, except per share data)	M	Three months ended (arch 31, 2012(4) naudited)		ear ended cember 31, 2011	_	ear ended exember 31, 2010	_	ear ended cember 31, 2009	_	ear ended cember 31, 2008	200	eriod from March 13, 7 (inception) through ecember 31, 2007
Income statement data:	(
Total investment income	\$	36,309	\$	138,900	\$	124,641	\$	109,670	\$	133,959	\$	78,455
Total expenses	\$	15,210	\$	56,996	\$	55,429	\$	42,408	\$	46,560	\$	25,461
Net investment income	\$	21,099	\$	81,904	\$	69,212	\$	67,262	\$	87,399	\$	52,994
Net realized gain (loss)	\$	9,166	\$	(2,393)	\$	(38,968)	\$	(264,898)	\$	(937)	\$	(10,489)
Net change in unrealized gain (loss)	\$	15,893	\$	(18,196)	\$	111,641	\$	284,572	\$	(492,290)	\$	6,595
Net increase (decrease) in net assets												
resulting from operations	\$	46,158	\$	61,315	\$	141,885	\$	86,936	\$	(405,828)	\$	49,100
Other data (unaudited): Weighted average annualized yield on income producing investments:												
On fair value(1)(4)		14.3%		14.2%		14.3%		14.8%		17.1%		12.9%
On $cost(2)(4)$		13.5%		13.2%		13.8%		13.7%		11.9%		12.7%
Number of portfolio companies at period end(4)		34		40		36		36		44		38
(\$ in thousands, except per share data)	As of March 31, 2012(4) (unaudited)		As of December 31, 2011		As of December 31, 2010		As of December 31, 2009		As of December 31, 2008		As of December 31, 2007	
Balance sheet data:		ĺ										
Total investment portfolio	\$ 1	,008,515	\$	1,045,043	\$	976,221	\$	863,140	\$	768,215	\$	1,178,736
Total cash and cash equivalents	\$	10,363	\$	11,787	\$	288,732	\$	5,675	\$	65,841	\$	169,692
Total assets	\$ 1	,059,807	\$	1,079,431	\$	1,291,791	\$	885,421	\$	873,026	\$	1,396,545
Credit facilities payable	Φ	128,643	\$	201,355	\$	400,000	\$	88,114	\$		\$	
	\$	120,043		201,000	-	,			Ψ			
Senior secured term loan	\$	35,000	\$	35,000	\$	35,000	\$	·	\$		\$	
Senior secured term loan Net assets								697,903	\$	852,673	\$	1,258,501
Net assets Per share data:(3)	\$ \$	35,000 830,134	\$	35,000 805,941	\$	35,000 826,994	\$	697,903	\$,	\$ \$	
Net assets Per share data:(3) Net asset value per share	\$ \$	35,000 830,134 22.68	\$	35,000 805,941 22.02	\$ \$	35,000 826,994 22.73	\$ \$ \$	697,903 21.24	\$ \$ \$	25.95	\$ \$ \$	1,258,501 38.30
Net assets Per share data:(3) Net asset value per share Net investment income	\$ \$ \$ \$	35,000 830,134 22.68 0.58	\$ \$ \$ \$	35,000 805,941 22.02 2.25	\$ \$ \$ \$	35,000 826,994 22.73 2.08	\$ \$ \$ \$	697,903 21.24 2.05	\$ \$ \$ \$	25.95 2.66	\$ \$ \$ \$	38.30 1.62
Net assets Per share data:(3) Net asset value per share	\$ \$	35,000 830,134 22.68	\$	35,000 805,941 22.02	\$ \$	35,000 826,994 22.73	\$ \$ \$	697,903 21.24	\$ \$ \$	25.95	\$ \$ \$	38.30

(1) Throughout this document, the weighted average yield on income producing investments is computed as the (a) annual stated interest on accruing loans and debt securities plus the annual amortization of loan origination fees, original issue discount, and market discount on accruing loans and debt securities, plus the

14

- effective interest yield on preferred shares divided by (b) total income producing investments at fair value.
- The weighted average yield is computed as of the balance sheet date and excludes assets on non-accrual status or on a cost recovery basis as of such date.
- (2) For this calculation, the weighted average yield on income producing investments is computed as the (a) annual stated interest on accruing loans and debt securities plus the annual amortization of loan origination fees, original issue discount, and market discount on accruing loans and debt securities, plus the effective interest yield on preferred shares divided by (b) total income producing investments at cost. The weighted average yield is computed as of the balance sheet date and excludes assets on non-accrual status or on a cost recovery basis as of such date.
- (3) The number of shares used to calculate weighted average shares for use in computations on a per share basis have been decreased retroactively by a factor of approximately 0.4022 for all periods prior to February 9, 2010. This factor represents the effective impact of the reduction in shares resulting from the Solar Capital Merger. The per share calculations are based on 32,860,454 weighted average shares outstanding as of December 31, 2009, 2008, and 2007, 36,383,158 shares outstanding and 33,258,402 weighted average shares outstanding for the year ended December 31, 2010, and 36,608,038 shares outstanding and 36,470,384 weighted average shares outstanding for the year ended December 31, 2011.
- (4) Unaudited.

Selected Quarterly Financial Data (Unaudited)

(dollar amounts in thousands, except per share data)

				2012	
				Q1	
Total investment income				\$ 36,309	
Net investment income				\$ 21,099	
Net realized and unrealized gain				\$ 25,059	
Net increase (decrease) in net assets resulting from operations				\$ 46,158	
Earnings per share(1)				\$ 1.26	
Net asset value per share at the end of the quarter(2)				\$ 22.68	
	Q4	Q3	Q2	Q1	
Total investment income	\$ 35,994	\$ 35,329	\$ 35,283	\$ 32,294	
Net investment income	\$ 20,675	\$ 20,711	\$ 21,368	\$ 19,150	
Net realized and unrealized gain (loss)	\$ 31,182	\$ (72,655)	\$ (8,984)	\$ 29,868	
Net increase (decrease) in net assets resulting from operations	\$ 51,857	\$ (51,994)	\$ 12,384	\$ 49,018	
Earnings per share(3)	\$ 1.42	\$ (1.42)	\$ 0.34	\$ 1.35	
Net asset value per share at the end of the quarter(4)	\$ 22.02	\$ 21.20	\$ 23.22	\$ 23.48	
		20			
	Q4	Q3	Q2	Q1	
Total investment income	\$ 31,644	\$ 29,403	\$ 28,284	\$ 35,310	
Net investment income	\$ 17,384	\$ 15,551	\$ 15,166	\$ 21,111	
Net realized and unrealized gain	\$ 24,974	\$ 5,458	\$ 1,348	\$ 40,893	
Net increase in net assets resulting from operations	\$ 42,358	\$ 21,009	\$ 16,514	\$ 62,004	
Earnings per share(5)	\$ 1.24	\$ 0.63	\$ 0.50	\$ 1.90	
Net asset value per share at the end of the quarter(6)	\$ 22.73	\$ 22.09	\$ 22.07	\$ 22.18	
	2009				
	Q4	Q3	Q2	Q1	
Total investment income	\$ 28,456	\$ 27,785	\$ 25,252	\$ 28,177	
	\$ 20,430			A 17 005	
Net investment income (loss)	\$ 28,430	\$ 16,383	\$ 16,099	\$ 17,095	
Net investment income (loss) Net realized and unrealized gain (loss)			\$ 16,099 \$ 17,899	\$ 17,095 \$ (42,677)	
	\$ 17,685	\$ 16,383	,		
Net realized and unrealized gain (loss)	\$ 17,685 \$ 22,271	\$ 16,383 \$ 22,181	\$ 17,899	\$ (42,677)	
Net realized and unrealized gain (loss) Net increase (decrease) in net assets resulting from operations	\$ 17,685 \$ 22,271 \$ 39,956	\$ 16,383 \$ 22,181 \$ 38,564	\$ 17,899 \$ 33,998	\$ (42,677) \$ (25,582)	

- (1) Based on 36,608,038 weighted average shares of Solar Capital Ltd. outstanding during the first quarter of 2012.
- (2) Based on 36,608,038 shares of Solar Capital Ltd. outstanding as of the end of the first quarter of 2012.

15

- (3) Based on 36,552,979, 36,498,451, 36,444,775 and 36,383,158 weighted average shares of Solar Capital Ltd. outstanding during the fourth, third, second and first quarters of 2011, respectively.
- (4) Based on 36,608,038, 36,501,373, 36,447,607 and 36,383,158 shares of Solar Capital Ltd. outstanding as of the end of the fourth, third, second and first quarters of 2011, respectively.
- (5) Based on 34,267,088, 33,165,867, 33,029,516 and 32,553,322 weighted average shares of Solar Capital Ltd. outstanding during each of the fourth, third, second and first quarters of 2010, respectively.
- (6) Based on 36,383,158, 33,168,872, 33,030,641 and 32,928,257 shares of Solar Capital Ltd. outstanding as of the end of the fourth, third, second and first quarter of 2010, respectively.
- (7) Based on 32,860,454 weighted average shares of Solar Capital Ltd. outstanding during each respective quarter.
- (8) Based on 32,860,454 shares of Solar Capital Ltd. outstanding as of the end of the respective quarter.

16

RISK FACTORS

Before you invest in our securities, you should be aware of various risks, including those described below. You should carefully consider these risk factors, together with all of the other information included in this prospectus, before you decide whether to make an investment in our securities. The risks set out below are not the only risks we face. If any of the following events occur, our business, financial condition and results of operations could be materially adversely affected. In such case, our net asset value and the trading price of our common stock could decline or the value of our preferred stock, debt securities, units or warrants may decline, and you may lose all or part of your investment.

Risks Related to Our Investments

We operate in a highly competitive market for investment opportunities.

A number of entities compete with us to make the types of investments that we target in leveraged companies. We compete with other BDCs, public and private funds, commercial and investment banks, commercial financing companies and, to the extent they provide an alternative form of financing, private equity funds. Many of our competitors are substantially larger and have considerably greater financial, technical and marketing resources than we do. For example, some competitors may have a lower cost of funds and access to funding sources that are not available to us. In addition, some of our competitors may have higher risk tolerances or different risk assessments than we do, which could allow them to consider a wider variety of investments and establish more relationships than us. Furthermore, many of our competitors are not subject to the regulatory restrictions that the 1940 Act imposes on us. We cannot assure you that the competitive pressures we face will not have a material adverse effect on our business, financial condition and results of operations. Also, as a result of this competition, we may not be able to take advantage of attractive investment opportunities from time to time, and we can offer no assurance that we will be able to identify and make investments that are consistent with our investment objective.

We do not seek to compete primarily based on the interest rates we will offer, and we believe that some of our competitors may make loans with interest rates that will be comparable to or lower than the rates we offer. We may lose investment opportunities if we do not match our competitors pricing, terms and structure. However, if we match our competitors pricing, terms and structure, we may experience decreased net interest income and increased risk of credit loss.

Our investments are very risky and highly speculative.

We invest primarily in senior secured term loans, mezzanine debt and select equity investments issued by leveraged companies.

Senior Secured Loans. When we make a senior secured term loan investment in a portfolio company, we generally take a security interest in the available assets of the portfolio company, including the equity interests of its subsidiaries, which we expect to help mitigate the risk that we will not be repaid. However, there is a risk that the collateral securing our loans may decrease in value over time, may be difficult to sell in a timely manner, may be difficult to appraise and may fluctuate in value based upon the success of the business and market conditions, including as a result of the inability of the portfolio company to raise additional capital, and, in some circumstances, our lien could be subordinated to claims of other creditors. In addition, deterioration in a portfolio company s financial condition and prospects, including its inability to raise additional capital, may be accompanied by deterioration in the value of the collateral for the loan. Consequently, the fact that a loan is secured does not guarantee that we will receive principal and interest payments according to the loan s terms, or at all, or that we will be able to collect on

the loan should we be forced to enforce our remedies.

Mezzanine Loans. Our mezzanine debt investments are generally subordinated to senior loans and are generally unsecured. As such, other creditors may rank senior to us in the event of an insolvency. This may result in an above average amount of risk and loss of principal.

17

Equity Investments. When we invest in senior secured loans or mezzanine loans, we may acquire equity securities as well. In addition, we may invest directly in the equity securities of portfolio companies. Our goal is ultimately to dispose of such equity interests and realize gains upon our disposition of such interests. However, the equity interests we receive may not appreciate in value and, in fact, may decline in value. Accordingly, we may not be able to realize gains from our equity interests, and any gains that we do realize on the disposition of any equity interests may not be sufficient to offset any other losses we experience.

In addition, investing in middle-market companies involves a number of significant risks, including:

these companies may have limited financial resources and may be unable to meet their obligations under their debt securities that we hold, which may be accompanied by a deterioration in the value of any collateral and a reduction in the likelihood of us realizing any guarantees we may have obtained in connection with our investment;

they typically have shorter operating histories, narrower product lines and smaller market shares than larger businesses, which tend to render them more vulnerable to competitors actions and market conditions, as well as general economic downturns;

they are more likely to depend on the management talents and efforts of a small group of persons; therefore, the death, disability, resignation or termination of one or more of these persons could have a material adverse impact on our portfolio company and, in turn, on us;

they generally have less predictable operating results, may from time to time be parties to litigation, may be engaged in rapidly changing businesses with products subject to a substantial risk of obsolescence, and may require substantial additional capital to support their operations, finance expansion or maintain their competitive position. In addition, our executive officers, directors and our investment adviser may, in the ordinary course of business, be named as defendants in litigation arising from our investments in the portfolio companies; and

they may have difficulty accessing the capital markets to meet future capital needs, which may limit their ability to grow or to repay their outstanding indebtedness upon maturity.

The lack of liquidity in our investments may adversely affect our business.

We generally make investments in private companies. Substantially all of these securities are subject to legal and other restrictions on resale or will otherwise be less liquid than publicly traded securities. The illiquidity of our investments may make it difficult for us to sell such investments if the need arises. In addition, if we are required to liquidate all or a portion of our portfolio quickly, we may realize significantly less than the value at which we have previously recorded our investments. In addition, we may face other restrictions on our ability to liquidate an investment in a portfolio company to the extent that we have material non-public information regarding such portfolio company.

Our portfolio may be concentrated in a limited number of portfolio companies and industries, which will subject us to a risk of significant loss if any of these companies defaults on its obligations under any of its debt instruments or if there is a downturn in a particular industry.

Our portfolio may be concentrated in a limited number of portfolio companies and industries. Beyond the asset diversification requirements associated with our qualification as a RIC under Subchapter M of the Code, we do not have fixed guidelines for diversification, and while we are

not targeting any specific industries, our investments may be concentrated in relatively few industries. As a result, the aggregate returns we realize may be significantly adversely affected if a small number of investments perform poorly or if we need to write down the value of any one investment. Additionally, a downturn in any particular industry in which we are invested could also significantly impact the aggregate returns we realize.

18

Capital markets were recently in a period of disruption and instability. These market conditions materially and adversely affected debt and equity capital markets in the United States and abroad, which had, and may in the future have, a negative impact on our business and operations.

The global capital markets were recently in a period of disruption as evidenced by a lack of liquidity in the debt capital markets, significant write-offs in the financial services sector, the re-pricing of credit risk in the broadly syndicated credit market and the failure of certain major financial institutions. Despite actions of the United States federal government and foreign governments, these events contributed to worsening general economic conditions that materially and adversely impacted the broader financial and credit markets and reduced the availability of debt and equity capital for the market as a whole and financial services firms in particular. These conditions may return in the future. If these conditions return, we and other companies in the financial services sector may have to access, if available, alternative markets for debt and equity capital. In such situations, equity capital may be difficult to raise because, subject to some limited exceptions which as of the date of this prospectus apply to us, as a BDC we are generally not able to issue additional shares of our common stock at a price less than net asset value without first obtaining approval for such issuance from our stockholders and our independent directors. At our 2012 Annual Stockholders Meeting, subject to certain determinations required to be made by our board of directors, our stockholders approved our ability to sell or otherwise issue shares of our common stock, not exceeding 25% of our then outstanding common stock immediately prior to each such offering, at a price below the then current net asset value per share during a period beginning on May 3, 2012 and expiring on the earlier of the one-year anniversary of the date of the 2012 Annual Stockholders Meeting and the date of our 2012 Annual Stockholders Meeting, which is expected to be held in May 2013. However, notwithstanding such stockholder approval, since our initial public offering on February 9, 2010, we have not sold any shares of our common stock at a price below our then current net asset value per share. In addition, our ability to incur indebtedness (including by issuing preferred stock) is limited by applicable regulations such that our asset coverage, as defined in the 1940 Act, must equal at least 200% immediately after each time we incur indebtedness. The debt capital that will be available, if at all, may be at a higher cost and on less favorable terms and conditions in the future. Any inability to raise capital could have a negative effect on our business, financial condition and results of operations.

The illiquidity of our investments may make it difficult for us to sell such investments if required. As a result, we may realize significantly less than the value at which we have recorded our investments. In addition, significant changes in the capital markets, including the recent extreme volatility and disruption, have had, and may in the future have, a negative effect on the valuations of our investments and on the potential for liquidity events involving our investments. An inability to raise capital, and any required sale of our investments for liquidity purposes, could have a material adverse impact on our business, financial condition or results of operations.

The downgrade of the U.S. credit rating and the economic crisis in Europe could negatively impact our business, financial condition and results of operations.

Recent U.S. debt ceiling and budget deficit concerns, together with signs of deteriorating sovereign debt conditions in Europe, have increased the possibility of additional credit-rating downgrades and economic slowdowns. Although U.S. lawmakers passed legislation to raise the federal debt ceiling, Standard & Poor s Ratings Services lowered its long-term sovereign credit rating on the United States from AAA to AA+ in August 2011. The impact of this or any further downgrades to the U.S. government s sovereign credit rating, or its perceived creditworthiness, and the impact of the current crisis in Europe with respect to the ability of certain European Union countries to continue to service their sovereign debt obligations is inherently unpredictable and could adversely effect the U.S. and global financial markets and economic conditions. There can be no assurance that governmental or other measures to aid economic recovery will be effective. These developments, and the government s credit concerns in general, could cause interest rates and borrowing costs to rise, which may negatively impact our ability to access the capital markets on favorable terms. In addition, the decreased credit rating could create broader financial turmoil and uncertainty, which may weigh heavily on our stock price. Continued adverse economic conditions could have a material adverse effect on our business, financial condition and results of operations.

Economic recessions or downturns could impair our portfolio companies and harm our operating results.

Many of our portfolio companies may be susceptible to economic slowdowns or recessions and may be unable to repay our loans during these periods. Therefore, our non-performing assets may increase and the value of our portfolio may decrease during these periods as we are required to record the values of our investments. Adverse economic conditions also may decrease the value of collateral securing some of our loans and the value of our equity investments at fair value. Economic slowdowns or recessions could lead to financial losses in our portfolio and a decrease in revenues, net income and assets. Unfavorable economic conditions also could increase our funding costs, limit our access to the capital markets or result in a decision by lenders not to extend credit to us. These events could prevent us from increasing investments and harm our operating results.

A portfolio company s failure to satisfy financial or operating covenants imposed by us or other lenders could lead to defaults and, potentially, acceleration of the time when the loans are due and foreclosure on its secured assets, which could trigger cross-defaults under other agreements and jeopardize the portfolio company s ability to meet its obligations under the debt that we hold. We may incur additional expenses to the extent necessary to seek recovery upon default or to negotiate new terms with a defaulting portfolio company. In addition, if one of our portfolio companies were to go bankrupt, depending on the facts and circumstances, including the extent to which we actually provided significant managerial assistance to that portfolio company, a bankruptcy court might recharacterize our debt holding and subordinate all or a portion of our claim to that of other creditors.

The effect of global climate change may impact the operations of our portfolio companies.

There may be evidence of global climate change. Climate change creates physical and financial risk and some of our portfolio companies may be adversely affected by climate change. For example, the needs of customers of energy companies vary with weather conditions, primarily temperature and humidity. To the extent weather conditions are affected by climate change, energy use could increase or decrease depending on the duration and magnitude of any changes. Increases in the cost of energy could adversely affect the cost of operations of our portfolio companies if the use of energy products or services is material to their business. A decrease in energy use due to weather changes may affect some of our portfolio companies financial condition, through decreased revenues. Extreme weather conditions in general require more system backup, adding to costs, and can contribute to increased system stresses, including service interruptions.

Price declines and illiquidity in the corporate debt markets may adversely affect, and may continue to adversely affect, the fair value of our portfolio investments, reducing our net asset value through increased net unrealized depreciation.

As a BDC, we are required to carry our investments at market value or, if no market value is ascertainable, at fair value as determined in good faith by or under the direction of our board of directors. Decreases in the market values or fair values of our investments are recorded as unrealized depreciation. The unprecedented declines in prices and liquidity in the corporate debt markets from 2008 through mid-2010 have resulted in significant net unrealized depreciation in our portfolio, reducing our net asset value. Depending on market conditions, we could incur substantial losses in future periods, which could reduce our net asset value and have a material adverse impact on our business, financial condition and results of operations.

Our failure to make follow-on investments in our portfolio companies could impair the value of our portfolio.

Following an initial investment in a portfolio company, we may make additional investments in that portfolio company as follow-on investments, in order to: (i) increase or maintain in whole or in part our equity ownership percentage; (ii) exercise warrants, options or convertible securities that were acquired in the original or subsequent financing; or (iii) attempt to preserve or enhance the value of our investment. We may elect not to make follow-on investments or otherwise lack sufficient funds to make those investments. We will have the discretion to make any follow-on investments, subject to the availability of capital resources. The failure to make

20

follow-on investments may, in some circumstances, jeopardize the continued viability of a portfolio company and our initial investment, or may result in a missed opportunity for us to increase our participation in a successful operation. Even if we have sufficient capital to make a desired follow-on investment, we may elect not to make a follow-on investment because we may not want to increase our concentration of risk, either because we prefer other opportunities or because we are subject to BDC requirements that would prevent such follow-on investments, or because of the desire to maintain our RIC tax status.

When we do not hold controlling equity interests in our portfolio companies, we may not be in a position to exercise control over our portfolio companies or to prevent decisions by management of our portfolio companies that could decrease the value of our investments.

We usually do not hold controlling equity positions in our portfolio companies. As a result, we are subject to the risk that a portfolio company may make business decisions with which we disagree, and that the management and/or stockholders of a portfolio company may take risks or otherwise act in ways that are adverse to our interests. Due to the lack of liquidity of the debt and equity investments that we typically hold in our portfolio companies, we may not be able to dispose of our investments in the event we disagree with the actions of a portfolio company and may therefore suffer a decrease in the value of our investments.

An investment strategy focused primarily on privately held companies presents certain challenges, including the lack of available information about these companies, a dependence on the talents and efforts of only a few key portfolio company personnel and a greater vulnerability to economic downturns.

We invest primarily in privately held companies. Generally, little public information exists about these companies, and we are required to rely on the ability of Solar Capital Partners investment professionals to obtain adequate information to evaluate the potential returns from investing in these companies. If we are unable to uncover all material information about these companies, we may not make a fully informed investment decision, and we may lose money on our investments. Also, privately held companies frequently have less diverse product lines and smaller market presence than larger competitors. These factors could adversely affect our investment returns as compared to companies investing primarily in the securities of public companies.

Our portfolio companies may incur debt that ranks equally with, or senior to, our investments in such companies.

We invest primarily in senior secured loans, mezzanine loans and equity securities issued by our portfolio companies. Our portfolio companies typically have, or may be permitted to incur, other debt that ranks equally with, or senior to, the debt securities in which we invest. By their terms, such debt instruments may provide that the holders are entitled to receive payment of interest or principal on or before the dates on which we are entitled to receive payments in respect of the debt securities in which we invest. Also, in the event of insolvency, liquidation, dissolution, reorganization or bankruptcy of a portfolio company, holders of debt instruments ranking senior to our investment in that portfolio company would typically be entitled to receive payment in full before we receive any distribution in respect of our investment. After repaying such senior creditors, such portfolio company may not have any remaining assets to use for repaying its obligation to us. In the case of debt ranking equally with debt securities in which we invest, we would have to share on an equal basis any distributions with other creditors holding such debt in the event of an insolvency, liquidation, dissolution, reorganization or bankruptcy of the relevant portfolio company. Any such limitations on the ability of our portfolio companies to make principal or interest payments to us, if at all, may reduce our net asset value and have a negative material adverse impact to our business, financial condition and results of operation.

Our investments in foreign securities may involve significant risks in addition to the risks inherent in U.S. investments.

Our investment strategy contemplates potential investments in debt securities of foreign companies. Investing in foreign companies may expose us to additional risks not typically associated with investing in U.S. companies. These risks include changes in exchange control regulations, political and social instability, expropriation, imposition of foreign taxes, less liquid markets and less available information than is generally the case in the United States, higher transaction costs, less government supervision of exchanges, brokers and issuers, less developed bankruptcy laws, difficulty in enforcing contractual obligations, lack of uniform accounting and auditing standards and greater price volatility.

Although most of our investments will be U.S. dollar-denominated, any investments denominated in a foreign currency will be subject to the risk that the value of a particular currency will change in relation to one or more other currencies. Among the factors that may affect currency values are trade balances, the level of short-term interest rates, differences in relative values of similar assets in different currencies, long-term opportunities for investment and capital appreciation, and political developments. We may employ hedging techniques to minimize these risks, but we can offer no assurance that we will, in fact, hedge currency risk, or that if we do, such strategies will be effective.

We may expose ourselves to risks if we engage in hedging transactions.

If we engage in hedging transactions, we may expose ourselves to risks associated with such transactions. We may utilize instruments such as forward contracts, currency options and interest rate swaps, caps, collars and floors to seek to hedge against fluctuations in the relative values of our portfolio positions from changes in currency exchange rates and market interest rates. Hedging against a decline in the values of our portfolio positions does not eliminate the possibility of fluctuations in the values of such positions or prevent losses if the values of such positions decline. However, such hedging can establish other positions designed to gain from those same developments, thereby offsetting the decline in the value of such portfolio positions. Such hedging transactions may also limit the opportunity for gain if the values of the underlying portfolio positions should increase. It may not be possible to hedge against an exchange rate or interest rate fluctuation that is so generally anticipated that we are not able to enter into a hedging transaction at an acceptable price. Moreover, for a variety of reasons, we may not seek to establish a perfect correlation between such hedging instruments and the portfolio holdings being hedged. Any such imperfect correlation may prevent us from achieving the intended hedge and expose us to risk of loss. In addition, it may not be possible to hedge fully or perfectly against currency fluctuations affecting the value of securities denominated in non-U.S. currencies because the value of those securities is likely to fluctuate as a result of factors not related to currency fluctuations. To the extent we engage in hedging transactions, we also face the risk that counterparties to the derivative instruments we hold may default, which may expose us to unexpected losses from positions where we believed that our risk had been appropriately hedged.

Our investment adviser may not be able to achieve the same or similar returns as those achieved by our senior investment professionals while they were employed at prior positions.

Although in the past our senior investment professionals held senior positions at a number of investment firms, their track record and achievements are not necessarily indicative of future results that will be achieved by our investment adviser. In their roles at such other firms, our senior investment professionals were part of investment teams, and they were not solely responsible for generating investment ideas. In addition, such investment teams arrived at investment decisions by consensus.

Risks Relating to an Investment in Our Securities

Our shares may trade at a substantial discount from net asset value and may continue to do so over the long term.

Shares of closed-end investment companies have frequently traded at a market price that is less than the net asset value that is attributable to those shares. The possibility that our shares of common stock will trade at a substantial discount from net asset value over the long term is separate and distinct from the risk that our net asset value will decrease. We cannot predict whether shares of our common stock will trade above, at or below our net asset value. If our common stock trades below its net asset value, we will generally not be able to issue additional shares or sell our common stock at its market price without first obtaining the approval for such issuance from our stockholders and our independent directors. At our 2012 Annual Stockholders Meeting, subject to certain determinations required to be made by our board of directors, our stockholders approved our ability to sell or otherwise issue shares of our common stock, not exceeding 25% of our then outstanding common stock immediately prior to each such offering, at a price below the then current net asset value per share during a period beginning on May 3, 2012 and expiring on the earlier of the one-year anniversary of the date of the 2012 Annual Stockholders Meeting and the date of our 2013 Annual Stockholders Meeting, which is expected to be held in May 2013. However, notwithstanding such stockholder approval, since our initial public offering on February 9, 2010, we have not sold any shares of our common stock at a price below our then current net asset value per share. If additional funds are not available to us, we could be forced to curtail or cease our new lending and investment activities, and our net asset value could decrease and our level of distributions could be impacted.

Our common stock price may be volatile and may decrease substantially.

The trading price of our common stock may fluctuate substantially. The price of our common stock that will prevail in the market may be higher or lower than the price you pay, depending on many factors, some of which are beyond our control and may not be directly related to our operating performance. These factors include, but are not limited to, the following:

price and volume fluctuations in the overall stock market from time to time;

investor demand for our shares;

significant volatility in the market price and trading volume of securities of business development companies or other companies in our sector, which are not necessarily related to the operating performance of these companies;

changes in regulatory policies or tax guidelines with respect to RICs or business development companies;

the loss of RIC status;

any shortfall in revenue or net income or any increase in losses from levels expected by investors or securities analysts;

changes, or perceived changes, in the value of our portfolio investments;

departures of Solar Capital Partners key personnel;

operating performance of companies comparable to us; or

general economic conditions and trends and other external factors.

In the past, following periods of volatility in the market price of a company s securities, securities class action litigation has often been brought against that company. Due to the potential volatility of our stock price, we may become the target of securities litigation in the future. Securities litigation could result in substantial costs and divert management s attention and resources from our business.

23

There is a risk that our stockholders may not receive distributions or that our distributions may not grow over time.

We intend to make distributions on a quarterly basis to our stockholders out of assets legally available for distribution. We cannot assure you that we will achieve investment results that will allow us to make a specified level of cash distributions or year-to-year increases in cash distributions. In addition, due to the asset coverage test applicable to us as a BDC, we may be limited in our ability to make distributions.

We may choose to pay dividends in our own common stock, in which case our stockholders may be required to pay federal income taxes in excess of the cash dividends they receive.

In order to satisfy the Annual Distribution Requirement (as described under Material U.S. Federal Income Tax Considerations), we may distribute taxable dividends that are payable in cash or shares of our common stock at the election of each stockholder. Under certain applicable provisions of the Code and the Treasury regulations, distributions payable in cash or in shares of stock at the election of stockholders are treated as taxable dividends. The Internal Revenue Service has issued private rulings indicating that this rule will apply even where the total amount of cash that may be distributed is limited to no more than 20% of the total distribution. Under these rulings, if too many stockholders elect to receive their distributions in cash, each such stockholder would receive a pro rata share of the total cash to be distributed and would receive the remainder of their distribution in shares of stock. If we decide to make any distributions consistent with these rulings that are payable in part in our stock, taxable stockholders receiving such dividends will be required to include the full amount of the dividend (whether received in cash, our stock, or a combination thereof) as ordinary income (or as long-term capital gain to the extent such distribution is properly reported as a capital gain dividend) to the extent of our current and accumulated earnings and profits for U.S. federal income tax purposes. As a result, a U.S. stockholder may be required to pay tax with respect to such dividends in excess of any cash received. If a U.S. stockholder sells the stock it receives as a dividend in order to pay this tax, the sales proceeds may be less than the amount included in income with respect to the dividend, depending on the market price of our stock at the time of the sale. Furthermore, with respect to non-U.S. stockholders, we may be required to withhold U.S. tax with respect to such dividends, including in respect of all or a portion of such dividend that is payable in stock. In addition, if a significant number of our stockholders determine to sell shares of our stock in order to pay taxes owed on dividends, it may put downward pressure on the trading price of our stock. For a more detailed discussion, see Material U.S. Federal Income Tax Considerations.

Sales of substantial amounts of our common stock in the public market may have an adverse effect on the market price of our common stock.

The shares of our common stock beneficially owned by each of Messrs. Gross and Spohler immediately prior to completion of our initial public offering, including any shares that are attributable to such shares issued pursuant to our dividend reinvestment plan, are no longer subject to lock-up restrictions that each of Messrs. Gross and Spohler agreed to in connection with our initial public offering, and are generally available for resale without restriction, subject to the provisions of Rule 144 promulgated under the Securities Act. In addition, on November 30, 2010, Messrs. Gross and Spohler jointly acquired 115,000 shares of our common stock in a private placement transaction conducted in accordance with Regulation D under the Securities Act. Such shares have been registered with the SEC and are generally available for resale. Sales of substantial amounts of our common stock, or the availability of such common stock for sale, could adversely affect the prevailing market prices for our common stock. If this occurs and continues, it could impair our ability to raise additional capital through the sale of securities should we desire to do so.

We will have broad discretion over the use of proceeds of any offering made pursuant to this prospectus, to the extent it is successful.

We will have significant flexibility in applying the proceeds of any offering made pursuant to this prospectus. We will also pay operating expenses, and may pay other expenses such as due diligence expenses of potential new investments, from net proceeds. Our ability to achieve our investment objective may be limited to

the extent that the net proceeds of the offering, pending full investment, are used to pay operating expenses. In addition, we can provide you no assurance that the current offering will be successful, or that by increasing the size of our available equity capital our aggregate expenses, and correspondingly, our expense ratio, will be lowered.

The net asset value per share of our common stock may be diluted if we issue or sell shares of our common stock at prices below the then current net asset value per share of our common stock or securities to subscribe for or convertible into shares of our common stock.

At our 2012 Annual Stockholders Meeting, subject to certain determinations required to be made by our board of directors, our stockholders approved our ability to sell or otherwise issue shares of our common stock, not exceeding 25% of our then outstanding common stock immediately prior to each such offering, at a price below the then current net asset value per share during a period beginning on May 3, 2012 and expiring on the earlier of the one-year anniversary of the date of the 2012 Annual Stockholders Meeting and the date of our 2013 Annual Stockholders Meeting, which is expected to be held in May 2013. However, notwithstanding such stockholder approval, since our initial public offering on February 9, 2010, we have not sold any shares of our common stock at a price below our then current net asset value per share.

In addition, at our 2011 Annual Stockholders Meeting, our stockholders authorized us to sell or otherwise issue warrants or securities to subscribe for or convertible into shares of our common stock subject to certain limitations (including, without limitation, that the number of shares issuable does not exceed 25% of our then outstanding common stock and that the exercise or conversion price thereof is not, at the date of issuance, less than the market value per share of our common stock). Such authorization has no expiration.

We may also use newly issued shares to implement our dividend reinvestment plan, whether our shares are trading at a premium or at a discount to our then current net asset value per share. Any decision to issue or sell shares of our common stock below our then current net asset value per share or securities to subscribe for or convertible into shares of our common stock would be subject to the determination by our board of directors that such issuance or sale is in our and our stockholders best interests.

If we were to issue or sell shares of our common stock below our then current net asset value per share, such issuances or sales would result in an immediate dilution to the net asset value per share of our common stock. This dilution would occur as a result of the issuance or sale of shares at a price below the then current net asset value per share of our common stock and a proportionately greater decrease in the stockholders interest in our earnings and assets and their voting interest in us than the increase in our assets resulting from such issuance or sale. Because the number of shares of common stock that could be so issued and the timing of any issuance is not currently known, the actual dilutive effect cannot be predicted.

In addition, if we issue warrants or securities to subscribe for or convertible into shares of our common stock, subject to certain limitations, the exercise or conversion price per share could be less than net asset value per share at the time of exercise or conversion (including through the operation of anti-dilution protections). Because we would incur expenses in connection with any issuance of such securities, such issuance could result in a dilution of the net asset value per share at the time of exercise or conversion. This dilution would include reduction in net asset value per share as a result of the proportionately greater decrease in the stockholders interest in our earnings and assets and their voting interest than the increase in our assets resulting from such issuance.

Further, if our current stockholders do not purchase any shares to maintain their percentage interest, regardless of whether such offering is above or below the then current net asset value per share, their voting power will be diluted. For example, if we sell an additional 10% of our common shares at a 5% discount from net asset value, a stockholder who does not participate in that offering for its proportionate interest will suffer net asset value dilution of up to 0.5% or \$5 per \$1000 of net asset value. For additional information and hypothetical

examples of these risks, see Sale of Common Stock Below Net Asset Value and the prospectus supplement pursuant to which such sale is made. Similarly, all dividends declared in cash payable to stockholders that are participants in our dividend reinvestment plan are generally automatically reinvested in shares of our common stock. As a result, stockholders that do not participate in the dividend reinvestment plan may experience dilution over time. Stockholders who do not elect to receive dividends in shares of common stock may experience accretion to the net asset value of their shares if our shares are trading at a premium and dilution if our shares are trading at a discount. The level of accretion or discount would depend on various factors, including the proportion of our stockholders who participate in the plan, the level of premium or discount at which our shares are trading and the amount of the dividend payable to a stockholder.

If we issue preferred stock, the net asset value and market value of our common stock may become more volatile.

We cannot assure you that the issuance of preferred stock would result in a higher yield or return to the holders of the common stock. The issuance of preferred stock would likely cause the net asset value and market value of the common stock to become more volatile. If the dividend rate on the preferred stock were to approach the net rate of return on our investment portfolio, the benefit of leverage to the holders of the common stock would be reduced. If the dividend rate on the preferred stock were to exceed the net rate of return on our portfolio, the leverage would result in a lower rate of return to the holders of common stock than if we had not issued preferred stock. Any decline in the net asset value of our investments would be borne entirely by the holders of common stock. Therefore, if the market value of our portfolio were to decline, the leverage would result in a greater decrease in net asset value to the holders of common stock than if we were not leveraged through the issuance of preferred stock. This greater net asset value decrease would also tend to cause a greater decline in the market price for the common stock. We might be in danger of failing to maintain the required asset coverage of the preferred stock or of losing our ratings on the preferred stock or, in an extreme case, our current investment income might not be sufficient to meet the dividend requirements on the preferred stock. In order to counteract such an event, we might need to liquidate investments in order to fund a redemption of some or all of the preferred stock. In addition, we would pay (and the holders of common stock would bear) all costs and expenses relating to the issuance and ongoing maintenance of the preferred stock, including higher advisory fees if our total return exceeds the dividend rate on the preferred stock. Holders of preferred stock may have different interests than holders of common stock and may at times have disproportionate influence over our affairs.

Holders of any preferred stock we might issue would have the right to elect members of the board of directors and class voting rights on certain matters.

Holders of any preferred stock we might issue, voting separately as a single class, would have the right to elect two members of the board of directors at all times and in the event dividends become two full years in arrears would have the right to elect a majority of the directors until such arrearage is completely eliminated. In addition, preferred stockholders have class voting rights on certain matters, including changes in fundamental investment restrictions and conversion to open-end status, and accordingly can veto any such changes. Restrictions imposed on the declarations and payment of dividends or other distributions to the holders of our common stock and preferred stock, both by the 1940 Act and by requirements imposed by rating agencies or the terms of our credit facilities, might impair our ability to maintain our qualification as a RIC for federal income tax purposes. While we would intend to redeem our preferred stock to the extent necessary to enable us to distribute our income as required to maintain our qualification as a RIC, there can be no assurance that such actions could be effected in time to meet the tax requirements.

Risks Relating to Our Business and Structure

We are dependent upon Solar Capital Partners key personnel for our future success.

We depend on the diligence, skill and network of business contacts of Messrs. Gross and Spohler, who serve as the managing member and a partner of Solar Capital Partners, respectively, and who lead Solar Capital Partners investment team. Messrs. Gross and Spohler, together with the other dedicated investment professionals

26

available to Solar Capital Partners, evaluate, negotiate, structure, close and monitor our investments. Our future success will depend on the continued service of Messrs. Gross and Spohler and the other investment professionals available to Solar Capital Partners. We cannot assure you that unforeseen business, medical, personal or other circumstances would not lead any such individual to terminate his relationship with us. The loss of Mr. Gross or Mr. Spohler, or any of the other senior investment professionals who serve on Solar Capital Partners investment team, could have a material adverse effect on our ability to achieve our investment objective as well as on our financial condition and results of operations. In addition, we can offer no assurance that Solar Capital Partners will remain our investment adviser.

The senior investment professionals of Solar Capital Partners are and may in the future become affiliated with entities engaged in business activities similar to those intended to be conducted by us, and may have conflicts of interest in allocating their time. We expect that Messrs. Gross and Spohler will dedicate a significant portion of their time to the activities of Solar Capital; however, they may be engaged in other business activities which could divert their time and attention in the future. Specifically each of Messrs. Gross and Spohler serve as chief executive officer and chief operating officer, respectively, of Solar Senior.

Our business model depends to a significant extent upon strong referral relationships with financial sponsors, and the inability of the senior investment professionals of our investment adviser to maintain or develop these relationships, or the failure of these relationships to generate investment opportunities, could adversely affect our business.

We expect that the principals of our investment adviser will maintain and develop their relationships with financial sponsors, and we will rely to a significant extent upon these relationships to provide us with potential investment opportunities. If the senior investment professionals of our investment adviser fail to maintain their existing relationships or develop new relationships with other sponsors or sources of investment opportunities, we will not be able to grow our investment portfolio. In addition, individuals with whom the senior investment professionals of our investment adviser have relationships are not obligated to provide us with investment opportunities, and, therefore, there is no assurance that such relationships will generate investment opportunities for us.

A disruption in the capital markets and the credit markets could negatively affect our business.

As a BDC, we must maintain our ability to raise additional capital for investment purposes. Without sufficient access to the capital markets or credit markets, we may be forced to curtail our business operations or we may not be able to pursue new business opportunities. Disruptive conditions in the financial industry and the impact of new legislation in response to those conditions could restrict our business operations and could adversely impact our results of operations and financial condition.

If the fair value of our assets declines substantially, we may fail to maintain the asset coverage ratios imposed upon us by the 1940 Act and our revolving credit facilities. Any such failure could result in an event of default and all of our debt being declared immediately due and payable and would affect our ability to issue senior securities, including borrowings, and pay dividends, which could materially impair our business operations. Our liquidity could be impaired further by an inability to access the capital markets or to draw on our credit facilities. For example, we cannot be certain that we will be able to renew our credit facilities as they mature or to consummate new borrowing facilities to provide capital for normal operations, including new originations. Reflecting concern about the stability of the financial markets, many lenders and institutional investors have reduced or ceased providing funding to borrowers. This market turmoil and tightening of credit have led to increased market volatility and widespread reduction of business activity generally.

If we are unable to renew or replace such facilities and consummate new facilities on commercially reasonable terms, our liquidity will be reduced significantly. If we are unable to repay amounts outstanding under such facilities and are declared in default or are unable to renew or

refinance these facilities, we would not be able to initiate significant originations or to operate our business in the normal course. These situations may arise due

27

to circumstances that we may be unable to control, such as inaccessibility to the credit markets, a severe decline in the value of the U.S. dollar, a further economic downturn or an operational problem that affects third parties or us, and could materially damage our business. Moreover, we are unable to predict when economic and market conditions may become more favorable. Even if such conditions improve broadly and significantly over the long term, adverse conditions in particular sectors of the financial markets could adversely impact our business.

Our financial condition and results of operations will depend on our ability to manage future growth effectively.

Our ability to achieve our investment objective and to grow depends on Solar Capital Partners ability to identify, invest in and monitor companies that meet our investment criteria.

Accomplishing this result on a cost-effective basis is largely a function of Solar Capital Partners structuring of the investment process, its ability to provide competent, attentive and efficient services to us and its ability to access financing for us on acceptable terms. The investment team of Solar Capital Partners has substantial responsibilities under the Investment Advisory and Management Agreement, and they may also be called upon to provide managerial assistance to our portfolio companies as the principals of our administrator. Such demands on their time may distract them or slow our rate of investment. In order to grow, we and Solar Capital Partners will need to retain, train, supervise and manage new investment professionals. However, we can offer no assurance that any such investment professionals will contribute effectively to the work of the investment adviser. Any failure to manage our future growth effectively could have a material adverse effect on our business, financial condition and results of operations.

Any failure on our part to maintain our status as a BDC would reduce our operating flexibility.

The 1940 Act imposes numerous constraints on the operations of BDCs. For example, BDCs are required to invest at least 70% of their total assets in specified types of securities, primarily in private companies or thinly-traded U.S. public companies, cash, cash equivalents, U.S. government securities and other high quality debt investments that mature in one year or less. Furthermore, any failure to comply with the requirements imposed on BDCs by the 1940 Act could cause the SEC to bring an enforcement action against us and/or expose us to claims of private litigants. In addition, upon approval of a majority of our stockholders, we may elect to withdraw our status as a BDC. If we decide to withdraw our election, or if we otherwise fail to qualify, or maintain our qualification, as a BDC, we may be subject to the substantially greater regulation under the 1940 Act as a closed-end investment company. Compliance with such regulations would significantly decrease our operating flexibility, and could significantly increase our costs of doing business.

Regulations governing our operation as a BDC affect our ability to, and the way in which we, raise additional capital. As a BDC, the necessity of raising additional capital may expose us to risks, including the typical risks associated with leverage.

We may issue debt securities or preferred stock and/or borrow money from banks or other financial institutions, which we refer to collectively as senior securities, up to the maximum amount permitted by the 1940 Act. Under the provisions of the 1940 Act, we will be permitted, as a BDC, to issue senior securities in amounts such that our asset coverage ratio, as defined in the 1940 Act, equals at least 200% of gross assets less all liabilities and indebtedness not represented by senior securities, after each issuance of senior securities. If the value of our assets declines, we may be unable to satisfy this test. If that happens, we may be required to sell a portion of our investments and, depending on the nature of our leverage, repay a portion of our indebtedness at a time when such sales may be disadvantageous. Also, any amounts that we use to service our indebtedness would not be available for distributions to our common stockholders. Furthermore, as a result of issuing senior securities, we would also be exposed to typical risks associated with leverage, including an increased risk of loss.

As of March 31, 2012, we had \$128.6 million outstanding under our credit facilities and \$35 million outstanding under our Term Loan. If we issue preferred stock, the preferred stock would rank senior to

28

common stock in our capital structure, preferred stockholders would have separate voting rights on certain matters and might have other rights, preferences, or privileges more favorable than those of our common stockholders, and the issuance of preferred stock could have the effect of delaying, deferring or preventing a transaction or a change of control that might involve a premium price for holders of our common stock or otherwise be in your best interest.

We are not generally able to issue and sell our common stock at a price below net asset value per share. We may, however, sell our common stock, or warrants, options or rights to acquire our common stock, at a price below the then-current net asset value per share of our common stock if our board of directors determines that such sale is in the best interests of Solar Capital and its stockholders, and our stockholders approve such sale. In any such case, the price at which our securities are to be issued and sold may not be less than a price that, in the determination of our board of directors, closely approximates the market value of such securities (less any distributing commission or discount). If we raise additional funds by issuing more common stock or senior securities convertible into, or exchangeable for, our common stock, then the percentage ownership of our stockholders at that time will decrease, and you might experience dilution.

At our 2012 Annual Stockholders Meeting, subject to certain determinations required to be made by our board of directors, our stockholders approved our ability to sell or otherwise issue shares of our common stock at a price below the then current net asset value per share during a period beginning on May 3, 2012 and expiring on the earlier of the one-year anniversary of the date of the 2012 Annual Stockholders Meeting and the date of our 2013 Annual Stockholders Meeting, which is expected to be held in May 2013.

We may borrow money, which would magnify the potential for gain or loss on amounts invested and may increase the risk of investing in us.

The use of leverage magnifies the potential for gain or loss on amounts invested and, therefore, increases the risks associated with investing in our securities. We may borrow from and issue senior debt securities to banks, insurance companies and other lenders in the future. Lenders of these senior securities, including our revolving credit facilities will have fixed dollar claims on our assets that are superior to the claims of our common stockholders, and we would expect such lenders to seek recovery against our assets in the event of a default. If the value of our assets decreases, leveraging would cause net asset value to decline more sharply than it otherwise would have had we not leveraged. Similarly, any decrease in our income would cause net income to decline more sharply than it would have had we not borrowed. Such a decline could also negatively affect our ability to make dividend payments on our common stock. Leverage is generally considered a speculative investment technique. Our ability to service any debt that we incur will depend largely on our financial performance and will be subject to prevailing economic conditions and competitive pressures. Moreover, as the management fee payable to our investment adviser, Solar Capital Partners, will be payable based on our gross assets, including those assets acquired through the use of leverage, Solar Capital Partners will have a financial incentive to incur leverage which may not be consistent with our stockholders interests. In addition, our common stockholders will bear the burden of any increase in our expenses as a result of leverage, including any increase in the management fee payable to Solar Capital Partners.

As a BDC, we generally are required to meet a coverage ratio of total assets to total borrowings and other senior securities, which include all of our borrowings and any preferred stock that we may issue in the future, of at least 200%. Additionally, our revolving credit facilities require us to comply with certain financial and other restriction covenant including maintaining an asset coverage ratio of less than 200% at any time. Failure to maintain compliance with these covenants could result in an event of default and all of our debt being declared immediately due and payable. If this ratio declines below 200%, we may not be able to incur additional debt and could be required by law to sell a portion of our investments to repay some debt when it is disadvantageous to do so, which could have a material adverse effect on our operations, and we may not be able to make distributions. The amount of leverage that we employ will depend on our investment adviser s and our board of directors assessment of market and other factors at the time of any proposed borrowing. We cannot assure you that we will be able to obtain credit at all or on terms acceptable to us.

In addition, our revolving credit facilities impose, and any other debt facility into which we may enter would likely impose financial and operating covenants that restrict our business activities, including limitations that could hinder our ability to finance additional loans and investments or to make the distributions required to maintain our status as a RIC under Subchapter M of the Code.

As of March 31, 2012, we had \$128.6 million outstanding under our credit facilities and \$35 million outstanding under our Term Loan.

Illustration. The following table illustrates the effect of leverage on returns from an investment in our common stock assuming various annual returns on the portfolio, net of expenses. The calculations in the table below are hypothetical and actual returns may be higher or lower than those appearing in the table below.

	Assumed total return on our portfolio						
	(net of expenses)						
	(10)%	(5)%	0%	5%	10%		
Corresponding return to stockholder(1)	(13.53)%	(7.14)%	(0.76)%	5.62%	12.01%		

(1) Assumes \$1.06 billion in total assets and \$163.6 million in total debt outstanding, which reflects our total assets and total debt outstanding as of March 31, 2012, and a cost of funds of 3.85%. Excludes non-leverage related liabilities.

To the extent we use debt or preferred stock to finance our investments, changes in interest rates will affect our cost of capital and net investment income.

To the extent we borrow money, or issue preferred stock, to make investments, our net investment income will depend, in part, upon the difference between the rate at which we borrow funds or pay dividends on preferred stock and the rate at which we invest those funds. As a result, we can offer no assurance that a significant change in market interest rates will not have a material adverse effect on our net investment income in the event we use debt to finance our investments. In periods of rising interest rates, our cost of funds would increase, except to the extent we issue fixed rate debt or preferred stock, which could reduce our net investment income. We expect that our long-term fixed-rate investments will be financed primarily with equity and long-term debt. We may use interest rate risk management techniques in an effort to limit our exposure to interest rate fluctuations. Such techniques may include various interest rate hedging activities to the extent permitted by the 1940 Act.

You should also be aware that a rise in the general level of interest rates can be expected to lead to higher interest rates applicable to our debt investments. Accordingly, an increase in interest rates would make it easier for us to meet or exceed the incentive fee hurdle rate and may result in a substantial increase of the amount of incentive fees payable to our investment adviser with respect to our pre-incentive fee net investment income.

As of March 31, 2012, we had \$128.6 million outstanding under our credit facilities and \$35 million outstanding under our Term Loan.

We may in the future determine to fund a portion of our investments with preferred stock, which would magnify the potential for gain or loss and the risks of investing in us in the same way as our borrowings.

Preferred stock, which is another form of leverage, has the same risks to our common stockholders as borrowings because the dividends on any preferred stock we issue must be cumulative. Payment of such dividends and repayment of the liquidation preference of such preferred stock must take preference over any dividends or other payments to our common stockholders, and preferred stockholders are not subject to any of our expenses or losses and are not entitled to participate in any income or appreciation in excess of their stated preference.

There will be uncertainty as to the value of our portfolio investments.

A large percentage of our portfolio investments are in the form of securities that are not publicly traded. The fair value of securities and other investments that are not publicly traded may not be readily determinable. We

30

value these securities on a quarterly basis in accordance with our valuation policy, which is at all times consistent with U.S. generally accepted accounting policies (GAAP). Our board of directors utilizes the services of third-party valuation firms to aid it in determining the fair value of these securities. The board of directors discusses valuations and determines the fair value in good faith based on the input of our investment adviser and the respective third-party valuation firms. The factors that may be considered in fair value pricing our investments include the nature and realizable value of any collateral, the portfolio company s ability to make payments and its earnings, the markets in which the portfolio company does business, comparisons to publicly traded companies, discounted cash flow and other relevant factors. Because such valuations, and particularly valuations of private securities and private companies, are inherently uncertain, may fluctuate over short periods of time and may be based on estimates, our determinations of fair value may differ materially from the values that would have been used if a ready market for these securities existed. Our net asset value could be adversely affected if our determinations regarding the fair value of our investments were materially higher than the values that we ultimately realize upon the disposal of such securities.

We may experience fluctuations in our quarterly results.

We could experience fluctuations in our quarterly operating results due to a number of factors, including the interest rate payable on the debt securities we acquire, the default rate on such securities, the level of our expenses, variations in and the timing of the recognition of realized and unrealized gains or losses, the degree to which we encounter competition in our markets and general economic conditions. As a result of these factors, results for any period should not be relied upon as being indicative of performance in future periods.

There are significant potential conflicts of interest which could impact our investment returns.

Our executive officers and directors, as well as the current and future partners of our investment adviser, Solar Capital Partners, may serve as officers, directors or principals of entities that operate in the same or a related line of business as we do. For example, Solar Capital Partners presently serves as investment adviser to Solar Senior, a publicly-traded BDC which focuses on investing primarily in senior secured loans, including first lien, unitranche and second lien debt instruments. In addition, Michael S. Gross, our chairman and chief executive officer, Bruce Spohler, our chief operating officer, and Richard Peteka, our chief financial officer, serve in similar capacities for Solar Senior. Accordingly, they may have obligations to investors in those entities, the fulfillment of which obligations might not be in the best interests of us or our stockholders. In addition, we note that any affiliated investment vehicle formed in the future and managed by our investment adviser or its affiliates may, notwithstanding different stated investment objectives, have overlapping investment objectives with our own and, accordingly, may invest in asset classes similar to those targeted by us. As a result, Solar Capital Partners may face conflicts in allocating investment opportunities between us and such other entities. Although Solar Capital Partners will endeavor to allocate investment opportunities in a fair and equitable manner, it is possible that, in the future, we may not be given the opportunity to participate in investments made by investment funds managed by our investment, adviser or an investment manager affiliated with our investment adviser. In any such case, when Solar Capital Partners identifies an investment, it will be forced to choose which investment fund should make the investment.

If our investment adviser forms other affiliates in the future, we may co-invest on a concurrent basis with such other affiliates, subject to compliance with applicable regulations and regulatory guidance and our allocation procedures.

In the course of our investing activities, we pay management and incentive fees to Solar Capital Partners and reimburse Solar Capital Partners for certain expenses it incurs. As a result, investors in our common stock will invest on a gross basis and receive distributions on a net basis after expenses, resulting in a lower rate of return than an investor might achieve through direct investments. Accordingly, there may be times when the management team of Solar Capital Partners has interests that differ from those of our stockholders, giving rise to a conflict.

31

We have entered into a royalty-free license agreement with our investment adviser, pursuant to which our investment adviser has granted us a non-exclusive license to use the name Solar Capital. Under the license agreement, we have the right to use the Solar Capital name for so long as Solar Capital Partners or one of its affiliates remains our investment adviser. In addition, we pay Solar Capital Management, an affiliate of Solar Capital Partners, our allocable portion of overhead and other expenses incurred by Solar Capital Management in performing its obligations under the Administration Agreement, including rent, the fees and expenses associated with performing compliance functions, and our allocable portion of the compensation of our chief financial officer and any administrative support staff. These arrangements create conflicts of interest that our board of directors must monitor.

We may be obligated to pay our investment adviser incentive compensation even if we incur a loss.

Our investment adviser will be entitled to incentive compensation for each fiscal quarter in an amount equal to a percentage of the excess of our pre-incentive fee net investment income for that quarter (before deducting incentive compensation) above a performance threshold for that quarter. Accordingly, since the performance threshold is based on a percentage of our net asset value, decreases in our net asset value make it easier to achieve the performance threshold. Our pre-incentive fee net investment income for incentive compensation purposes excludes realized and unrealized capital losses or depreciation that we may incur in the fiscal quarter, even if such capital losses or depreciation result in a net loss on our statement of operations for that quarter. Thus, we may be required to pay Solar Capital Partners incentive compensation for a fiscal quarter even if there is a decline in the value of our portfolio or we incur a net loss for that quarter.

Our incentive fee may induce Solar Capital Partners to pursue speculative investments.

The incentive fee payable by us to Solar Capital Partners may create an incentive for Solar Capital Partners to pursue investments on our behalf that are riskier or more speculative than would be the case in the absence of such compensation arrangement. The incentive fee payable to our investment adviser is calculated based on a percentage of our return on invested capital. This may encourage our investment adviser to use leverage to increase the return on our investments. Under certain circumstances, the use of leverage may increase the likelihood of default, which would impair the value of our common stock. In addition, the investment adviser receives the incentive fee based, in part, upon net capital gains realized on our investments. Unlike that portion of the incentive fee based on income, there is no hurdle rate applicable to the portion of the incentive fee based on net capital gains. As a result, the investment adviser may have a tendency to invest more capital in investments that are likely to result in capital gains as compared to income producing securities. Such a practice could result in our investing in more speculative securities than would otherwise be the case, which could result in higher investment losses, particularly during economic downturns.

The incentive fee payable by us to our investment adviser also may induce Solar Capital Partners to invest on our behalf in instruments that have a deferred interest feature, even if such deferred payments would not provide cash necessary to enable us to pay current distributions to our shareholders. Under these investments, we would accrue interest over the life of the investment but would not receive the cash income from the investment until the end of the term. Our net investment income used to calculate the income portion of our investment fee, however, includes accrued interest. Thus, a portion of this incentive fee would be based on income that we have not yet received in cash. In addition, the catch-up portion of the incentive fee may encourage Solar Capital Partners to accelerate or defer interest payable by portfolio companies from one calendar quarter to another, potentially resulting in fluctuations in timing and dividend amounts.

We may invest, to the extent permitted by law, in the securities and instruments of other investment companies, including private funds, and, to the extent we so invest, will bear our ratable share of any such investment company s expenses, including management and performance fees. We will also remain obligated to pay management and incentive fees to Solar Capital Partners with respect to the assets invested in the securities and instruments of other investment companies. With respect to each of these investments, each of our

32

stockholders will bear his or her share of the management and incentive fee of Solar Capital Partners as well as indirectly bearing the management and performance fees and other expenses of any investment companies in which we invest.

We will become subject to corporate-level income tax if we are unable to qualify and maintain our qualification as a RIC under Subchapter M of the Code.

Although we have elected to be treated as a RIC under Subchapter M of the Code, no assurance can be given that we will be able to qualify for and maintain RIC status. To maintain RIC tax treatment under the Code, we must meet the following annual distribution, income source and asset diversification requirements.

The annual distribution requirement for a RIC will be satisfied if we distribute to our stockholders on an annual basis at least 90% of our investment company taxable income, which generally is our ordinary income plus the excess of our realized net short-term capital gains over our realized net long-term capital losses. Because we may use debt financing, we are subject to certain asset coverage ratio requirements under the 1940 Act and financial covenants under loan and credit agreements that could, under certain circumstances, restrict us from making distributions necessary to satisfy the distribution requirement. If we are unable to obtain cash from other sources, we could fail to qualify for RIC tax treatment and thus become subject to corporate-level income tax.

The income source requirement will be satisfied if we obtain at least 90% of our income for each year from dividends, interest, gains from the sale of stock or securities or similar sources.

The asset diversification requirement will be satisfied if we meet certain asset diversification requirements at the end of each quarter of our taxable year. Failure to meet those requirements may result in our having to dispose of certain investments quickly in order to prevent the loss of RIC status. Because most of our investments will be in private companies, and therefore will be relatively illiquid, any such dispositions could be made at disadvantageous prices and could result in substantial losses.

If we fail to qualify for RIC tax treatment for any reason and become subject to corporate-level income tax, the resulting corporate-level taxes could substantially reduce our net assets, the amount of income available for distribution and the amount of our distributions.

We may have difficulty satisfying the annual distribution requirement in order to qualify and maintain RIC status if we recognize income before or without receiving cash representing such income.

For U.S. federal income tax purposes, we will include in income certain amounts that we have not yet received in cash, such as original issue discount, which may arise, for example, if we receive warrants in connection with the making of a loan, or payment in kind, or PIK, interest, which represents contractual interest added to the loan balance and due at the end of the loan term. We also may be required to include in income certain other amounts that we will not receive in cash.

Because in certain cases we may recognize income before or without receiving cash representing such income, we may have difficulty satisfying the annual distribution requirement applicable to RICs. Accordingly, we may have to sell some of our investments at times we would not consider advantageous, raise additional debt or equity capital or reduce new investments to meet these distribution requirements. If we are not able to obtain cash from other sources, we may fail to qualify for RIC tax treatment and thus be subject to corporate-level income tax. See

Material U.S. Federal Income Tax Considerations.

Our board of directors is authorized to reclassify any unissued shares of common stock into one or more classes of preferred stock, which could convey special rights and privileges to its owners.

Under Maryland General Corporation Law and our charter, our board of directors is authorized to classify and reclassify any authorized but unissued shares of stock into one or more classes of stock, including preferred stock. Prior to issuance of shares of each class or series, the board of directors is required by Maryland law and

33

our charter to set the terms, preferences, conversion or other rights, voting powers, restrictions, limitations as to dividends or other distributions, qualifications and terms or conditions of redemption for each class or series. Thus, the board of directors could authorize the issuance of shares of preferred stock with terms and conditions which could have the effect of delaying, deferring or preventing a transaction or a change in control that might involve a premium price for holders of our common stock or otherwise be in their best interest. The cost of any such reclassification would be borne by our existing common stockholders. Certain matters under the 1940 Act require the separate vote of the holders of any issued and outstanding preferred stock. For example, holders of preferred stock would vote separately from the holders of common stock on a proposal to cease operations as a BDC. In addition, the 1940 Act provides that holders of preferred stock are entitled to vote separately from holders of common stock to elect two preferred stock directors. We currently have no plans to issue preferred stock. The issuance of preferred shares convertible into shares of common stock might also reduce the net income and net asset value per share of our common stock upon conversion, provided, that we will only be permitted to issue such convertible preferred stock to the extent we comply with the requirements of Section 61 of the 1940 Act, including obtaining common stockholder approval. These effects, among others, could have an adverse effect on your investment in our common stock.

Provisions of the Maryland General Corporation Law and of our charter and bylaws could deter takeover attempts and have an adverse impact on the price of our common stock.

The Maryland General Corporation Law and our charter and bylaws contain provisions that may discourage, delay or make more difficult a change in control of Solar Capital or the removal of our directors. We are subject to the Maryland Business Combination Act, subject to any applicable requirements of the 1940 Act. Our board of directors has adopted a resolution exempting from the Business Combination Act any business combination between us and any other person, subject to prior approval of such business combination by our board, including approval by a majority of our disinterested directors. If the resolution exempting business combinations is repealed or our board does not approve a business combination, the Business Combination Act may discourage third parties from trying to acquire control of us and increase the difficulty of consummating such an offer. Our bylaws exempt from the Maryland Control Share Acquisition Act acquisition Act also may make it more difficult for a third party to obtain control of us and increase the difficulty of consummating such a transaction.

We have also adopted measures that may make it difficult for a third party to obtain control of us, including provisions of our charter classifying our board of directors in three classes serving staggered three-year terms, and authorizing our board of directors to classify or reclassify shares of our stock in one or more classes or series, to cause the issuance of additional shares of our stock, to amend our charter without stockholder approval and to increase or decrease the number of shares of stock that we have authority to issue. These provisions, as well as other provisions of our charter and bylaws, may delay, defer or prevent a transaction or a change in control that might otherwise be in the best interests of our stockholders.

Our board of directors may change our investment objective, operating policies and strategies without prior notice or stockholder approval.

Our board of directors has the authority to modify or waive certain of our operating policies and strategies without prior notice (except as required by the 1940 Act) and without stockholder approval. However, absent stockholder approval, we may not change the nature of our business so as to cease to be, or withdraw our election as a BDC. We cannot predict the effect any changes to our current operating policies and strategies would have on our business, operating results and value of our stock. Nevertheless, the effects may adversely affect our business and impact our ability to make distributions.

The impact of recent financial reform legislation on us is uncertain.

In light of recent conditions in the U.S. and global financial markets, legislators, the presidential administration and regulators have increased their focus on the regulation of the financial services industry. The

34

Dodd-Frank Wall Street Reform and Consumer Protection Act (the Dodd-Frank Reform Act) became effective on July 21, 2010; although many provisions of the Dodd-Frank Reform Act have delayed effectiveness or will not become effective until the relevant federal agencies issue new rules to implement the Dodd-Frank Reform Act. Nevertheless, the Dodd-Frank Reform Act may have a material adverse impact on the financial services industry as a whole and on our business, results of operations and financial condition. Accordingly, we cannot predict the effect the Dodd-Frank Act or its implementing regulations will have on our business, results of operations or financial condition.

Changes in laws or regulations governing our operations may adversely affect our business.

We and our portfolio companies are subject to regulation by laws at the local, state and federal levels. These laws and regulations, as well as their interpretation, may be changed from time to time. Accordingly, any change in these laws or regulations could have a material adverse affect on our business.

Our investment adviser can resign on 60 days notice, and we may not be able to find a suitable replacement within that time, resulting in a disruption in our operations that could adversely affect our financial condition, business and results of operations.

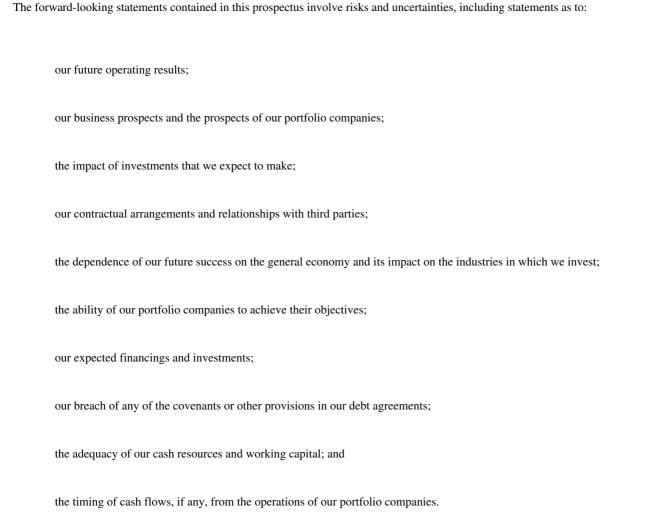
Our investment adviser has the right, under the Investment Advisory and Management Agreement, to resign at any time upon 60 days written notice, whether we have found a replacement or not. If our investment adviser resigns, we may not be able to find a new investment adviser or hire internal management with similar expertise and ability to provide the same or equivalent services on acceptable terms within 60 days, or at all. If we are unable to do so quickly, our operations are likely to experience a disruption, our financial condition, business and results of operations as well as our ability to pay distributions are likely to be adversely affected and the market price of our shares may decline. In addition, the coordination of our internal management and investment activities is likely to suffer if we are unable to identify and reach an agreement with a single institution or group of executives having the expertise possessed by our investment adviser and its affiliates. Even if we are able to retain comparable management, whether internal or external, the integration of such management and their lack of familiarity with our investment objective may result in additional costs and time delays that may adversely affect our financial condition, business and results of operations.

35

CAUTIONARY STATEMENT REGARDING FORWARD-LOOKING STATEMENTS

This prospectus contains forward-looking statements that involve substantial risks and uncertainties. These forward-looking statements are not historical facts, but rather are based on current expectations, estimates and projections about Solar Capital, our current and prospective portfolio investments, our industry, our beliefs, and our assumptions. Words such as anticipates, expects, intends, plans, believes, seeks, should, targets, projects, and variations of these words and similar expressions are intended to identify forward-looking statements.

estimate



These statements are not guarantees of future performance and are subject to risks, uncertainties, and other factors, some of which are beyond our control and difficult to predict and could cause actual results to differ materially from those expressed or forecasted in the forward-looking statements, including without limitation:

an economic downturn could impair our portfolio companies ability to continue to operate, which could lead to the loss of some or all of our investments in such portfolio companies;

a contraction of available credit and/or an inability to access the equity markets could impair our lending and investment activities;

interest rate volatility could adversely affect our results, particularly if we elect to use leverage as part of our investment strategy;

currency fluctuations could adversely affect the results of our investments in foreign companies, particularly to the extent that we receive payments denominated in foreign currency rather than U.S. dollars; and

the risks, uncertainties and other factors we identify in Risk Factors and elsewhere in this prospectus and in our filings with the SEC.

Although we believe that the assumptions on which these forward-looking statements are based are reasonable, any of those assumptions could prove to be inaccurate, and as a result, the forward-looking statements based on those assumptions also could be inaccurate. Important assumptions include our ability to originate new loans and investments, certain margins and levels of profitability and the availability of additional capital. In light of these and other uncertainties, the inclusion of a projection or forward-looking statement in this prospectus should not be regarded as a representation by us that our plans and objectives will be achieved. These risks and uncertainties include those described or identified in Risk Factors and elsewhere in this prospectus. You should not place undue reliance on these forward-looking statements, which apply only as of the date of this prospectus. However, we will update this prospectus to reflect any material changes to the information contained herein. The forward-looking statements and projections contained in this prospectus are excluded from the safe harbor protection provided by Section 27A of the Securities Act.

36

USE OF PROCEEDS

We intend to use the net proceeds from the sale of our securities pursuant to this prospectus for general corporate purposes, which may include investing in debt or equity securities consistent with our investment objective, repayment of outstanding indebtedness, acquisitions and other general corporate purposes. We are continuously identifying, reviewing and, to the extent consistent with our investment objective, funding new investments. As a result, we typically raise capital as we deem appropriate to fund such new investments. The supplement to this prospectus relating to an offering will more fully identify the use of the proceeds from such offering.

We estimate that it will take three to six months for us to substantially invest the net proceeds of any offering made pursuant to this prospectus, depending on the availability of attractive opportunities and market conditions. However, we can offer no assurance that we will be able to achieve this goal. We expect that it may take more than three months to invest all of the proceeds of this offering, in part because investments in private companies often require substantial prior research and due diligence.

Pending these uses, we will invest such net proceeds primarily in cash, cash equivalents, and U.S. government securities and other high-quality debt investments that mature in one year or less. The management fee payable by us to our investment adviser will not be reduced while our assets are invested in such securities.

37

PRICE RANGE OF COMMON STOCK AND DISTRIBUTIONS

Our common stock is traded on the NASDAQ Global Select Market under the symbol SLRC . The following table sets forth, for each fiscal quarter since our initial public offering on February 9, 2010, the net asset value (NAV) per share of our common stock, the high and low intraday sales prices for our common stock, such sales prices as a percentage of NAV per share and quarterly distributions per share.

]	Premium/Discount of		(Cash
		Price I	Range	High Sales Price to	Premium/Discount of Low Sales		ributions Per
	NAV(1)	High	Low	NAV(2)	Price to NAV(2)	Sh	are(3)
Fiscal 2012							
Third Quarter (through July 3, 2012)	*	\$22.84	\$22.13	*	*		*
Second Quarter	*	\$22.60	\$20.05	*	*	\$	0.60
First Quarter	\$ 22.68	\$23.89	\$21.90	5.3%	(3.4)%	\$	0.60
Fiscal 2011							
Fourth Quarter	\$ 22.02	\$23.66	\$18.90	7.4%	(14.2)%	\$	0.60
Third Quarter	\$ 21.20	\$25.16	\$19.17	18.7%	(9.6)%	\$	0.60
Second Quarter	\$ 23.22	\$25.93	\$23.92	11.7%	3.0%	\$	0.60
First Quarter	\$ 23.48	\$25.45	\$21.87	8.4%	(6.9)%	\$	0.60
Fiscal 2010							
Fourth Quarter	\$ 22.73	\$25.39	\$21.32	11.7%	(6.2)%	\$	0.60
Third Quarter	\$ 22.09	\$21.80	\$18.75	(1.3)%	(15.1)%	\$	0.60
Second Quarter	\$ 22.07	\$24.20	\$18.77	9.7%	(15.0)%	\$	0.60
First Quarter(4)	\$ 22.18	\$22.22	\$17.29	0.2%	(22.0)%	\$	0.34

- (1) Net asset value per share is determined as of the last day in the relevant quarter and therefore may not reflect the net asset value per share on the date of the high and low sales prices. The net asset values shown are based on outstanding shares at the end of each period.
- (2) Calculated as the respective high or low intraday sales price divided by NAV.
- (3) Represents the cash distribution declared in the specified quarter.
- (4) The period from February 9, 2010 through March 31, 2010.

On July 3, 2012, the last reported sales price of our common stock was \$22.79 per share. As of July 3, 2012, we had 15 shareholders of record.

Shares of business development companies may trade at a market price that is less than the value of the net assets attributable to those shares. The possibility that our shares of common stock will trade at a discount from net asset value or at premiums that are unsustainable over the long term are separate and distinct from the risk that our net asset value will decrease. Since our initial public offering on February 9, 2010, our shares of common stock have traded at both a discount and a premium to the net assets attributable to those shares. As of July 3, 2012, our shares of common stock traded at a premium equal to approximately 0.5% of the net assets attributable to those shares based upon our net asset value as of March 31, 2012. It is not possible to predict whether the shares offered hereby will trade at, above, or below net asset value.

We intend to distribute quarterly dividends to our stockholders. Our quarterly dividends, if any, will be determined by our board of directors.

^{*} Not determinable at the time of filing.

38

The following table reflects the cash distributions, including dividends and returns of capital, if any, per share that we have declared on our common stock since our initial public offering.:

Date Declared	Record Date	Payment Date	Aı	nount
Fiscal 2012				
May 1, 2012	June 19, 2012	July 3, 2012	\$	0.60
February 22, 2012	March 20, 2012	April 3, 2012		0.60
Total 2012			\$	1.20
Fiscal 2011				
November 1, 2011	December 15, 2011	December 29, 2011	\$	0.60
August 2, 2011	September 20, 2011	October 4, 2011		0.60
May 2, 2011	June 17, 2011	July 5, 2011		0.60
March 1, 2011	March 17, 2011	April 4, 2011		0.60
Total 2011			\$	2.40
Fiscal 2010				
November 2, 2010	December 17, 2010	December 30, 2010	\$	0.60
August 3, 2010	September 17, 2010	October 4, 2010		0.60
May 4, 2010	June 17, 2010	July 2, 2010		0.60
January 26, 2010	March 18, 2010	April 1, 2010		0.34
Total 2010			\$	2.14

The \$0.34 dividend declared during the first quarter of 2010 was a \$0.60 dividend prorated for the number of days that remained in the quarter after our initial public offering. Tax characteristics of all dividends will be reported to shareholders on Form 1099 after the end of the calendar year. Our quarterly dividends, if any, will be determined by our board of directors.

We have elected to be taxed as a RIC under Subchapter M of the Code. To obtain and maintain our RIC status, we must distribute at least 90% of our ordinary income and realized net short-term capital gains in excess of realized net long-term capital losses, if any, out of the assets legally available for distribution. In addition, although we currently intend to distribute realized net capital gains (*i.e.*, net long-term capital gains in excess of short-term capital losses), if any, at least annually, out of the assets legally available for such distributions, we may in the future decide to retain such capital gains for investment.

We maintain an opt out dividend reinvestment plan for our common stockholders. As a result, if we declare a dividend, then stockholders cash dividends will be automatically reinvested in additional shares of our common stock, unless they specifically opt out of the dividend reinvestment plan so as to receive cash dividends.

We may not be able to achieve operating results that will allow us to make dividends and distributions at a specific level or to increase the amount of these dividends and distributions from time to time. In addition, we may be limited in our ability to make dividends and distributions due to the asset coverage test for borrowings when applicable to us as a BDC under the 1940 Act and due to provisions in current and future credit facilities. If we do not distribute a certain percentage of our income annually, we will suffer adverse tax consequences, including possible loss of our RIC status. We cannot assure stockholders that they will receive any dividends and distributions or dividends and distributions at a particular level.

All dividends declared in cash payable to stockholders that are participants in our dividend reinvestment plan are generally automatically reinvested in shares of our common stock. As a result, stockholders that do not participate in the dividend reinvestment plan may experience dilution over time. Stockholders who do not elect to receive dividends in shares of common stock may experience accretion to the net asset value of their shares if our shares are trading at a premium and dilution if our shares are trading at a discount. The level of accretion or discount would depend on various factors, including the proportion of our stockholders who participate in the plan, the level of premium or discount at which our shares are trading and the amount of the dividend payable to a stockholder.

39

MANAGEMENT S DISCUSSION AND ANALYSIS OF

FINANCIAL CONDITION AND RESULTS OF OPERATIONS

The information contained in this section should be read in conjunction with the Selected Financial and Other Data and our Financial Statements and notes thereto appearing elsewhere in this prospectus.

Overview

Solar Capital Ltd., a Maryland corporation formed in November 2007, is a closed-end, externally managed, non-diversified management investment company that has elected to be treated as a BDC under the 1940 Act. In addition, for tax purposes we have elected to be treated as a RIC under Subchapter M of the Code. In February 2010, we completed our initial public offering and a concurrent private offering of shares to management.

We invest primarily in U.S. middle-market companies, where we believe the supply of primary capital is limited and the investment opportunities are most attractive. Our investment objective is to generate both current income and capital appreciation through debt and equity investments. We invest primarily in leveraged middle-market companies in the form of senior secured loans, mezzanine loans and equity securities. From time to time, we may also invest in public companies. Our business model is focused primarily on the direct origination of investments through portfolio companies or their financial sponsors. Our investments generally range between \$20 million and \$100 million each, although we expect that this investment size will vary proportionately with the size of our capital base. We are managed by Solar Capital Partners, LLC. Solar Capital Management, LLC provides the administrative services necessary for us to operate.

In addition, we may invest a portion of our portfolio in other types of investments, which we refer to as opportunistic investments, which are not our primary focus but are intended to enhance our overall returns. These investments may include, but are not limited to, direct investments in public companies that are not thinly traded and securities of leveraged companies located in select countries outside of the United States.

As of March 31, 2012, our long term investments totaled \$1.0 billion and our net asset value was \$830.1 million. Our portfolio was comprised of debt and equity investments in 34 portfolio companies and our income producing assets, which represented 92.4% of our total portfolio, had a weighted average annualized yield on a fair value basis of approximately 14.3%.

Recent Developments

New Credit Facility

On June 29, 2012, we entered into a new four-year \$485 million senior secured credit facility (the New Facility). The New Facility includes a \$450 million senior secured revolving loan tranche and a \$35 million senior secured term loan tranche, and replaces both our \$405 million senior secured revolving credit facility with Citibank, N.A. as administrative agent, and our Term Loan. The New Facility contains an accordion

feature whereby it can be expanded up to \$800 million with additional new lenders or increases in the commitments of current lenders. The New Facility, among other things, matures in July 2016, includes a ratable amortization in the fourth year, generally bears interest based on LIBOR plus 2.50% and has no LIBOR floor requirement. The New Facility includes customary covenants, including minimum asset coverage and minimum equity requirements, as well as customary events of default. Citibank N.A. acted as administrative agent, JPMorgan Chase Bank, N.A. acted as syndication agent, and SunTrust Bank acted as documentation agent for the New Facility. With the inclusion of the New Facility, our total borrowing capacity totals \$660 million.

Notes Issuance

On May 11, 2012, we issued \$75 million of five-year, senior secured notes in a private placement with a fixed interest rate of 5.875% and a maturity date of May 10, 2017. Interest on the Notes will be due semi-annually on

40

May 10th and November 10th. We may prepay the Notes, in whole or in part, at any time at a price equal to 100% of the principal amount being prepaid, plus accrued and unpaid interest and a make-whole prepayment premium. The proceeds from the issuance of the Notes were used to fund new portfolio investments, reduce outstanding borrowings and/or commitments on our credit facilities and for general corporate purposes.

Dividend

On May 1, 2012, our board of directors declared a quarterly dividend of \$0.60 per share, which was paid on July 3, 2012 to holders of record as of June 19, 2012. We expect the dividend to be paid from taxable earnings with specific tax characteristics reported to stockholders after the end of the calendar year.

DSW Group Inc.

Subsequent to March 31, 2012, DSW Group Inc. (DSW), our largest investment, completed its recapitalization. In April 2012, Solar and other Holdco note holders exchanged their PIK notes for preferred and common equity of DSW. The preferred equity has a dividend rate and liquidation preference consistent with the notes. In addition, Holdco note holders received a majority of the DSW s common equity, control of the board, and will have control over significant corporate actions including refinancing and exit alternatives. We do not believe that the valuation of the new assets would have differed materially from the valuation of the asset held at March 31, 2012, had this event occurred prior to the end of the quarter.

Critical Accounting Policies

The preparation of financial statements and related disclosures in conformity with GAAP requires management to make estimates and assumptions that affect the reported amounts of assets and liabilities, disclosure of contingent assets and liabilities at the date of the financial statements, and revenues and expenses during the periods reported. Actual results could materially differ from those estimates. We have identified the following items as critical accounting policies.

Valuation of Portfolio Investments

We conduct the valuation of our assets, pursuant to which our net asset value is determined, at all times consistent with GAAP, and the 1940 Act. Our valuation procedures are set forth in more detail below:

Securities for which market quotations are readily available on an exchange are valued at the closing price on the day of valuation. We may also obtain quotes with respect to certain of our investments from pricing services or brokers or dealers in order to value assets. When doing so, we determine whether the quote obtained is sufficient according to GAAP to determine the fair value of the security. If determined adequate, we use the quote obtained.

Securities for which reliable market quotations are not readily available or for which the pricing source does not provide a valuation or methodology or provides a valuation or methodology that, in the judgment of our investment adviser or board of directors, does not represent fair value, shall be valued as follows: (i) each portfolio company or investment is initially valued by the investment professionals responsible for the portfolio investment; (ii) preliminary valuation conclusions are documented and discussed with our senior management; (iii) independent

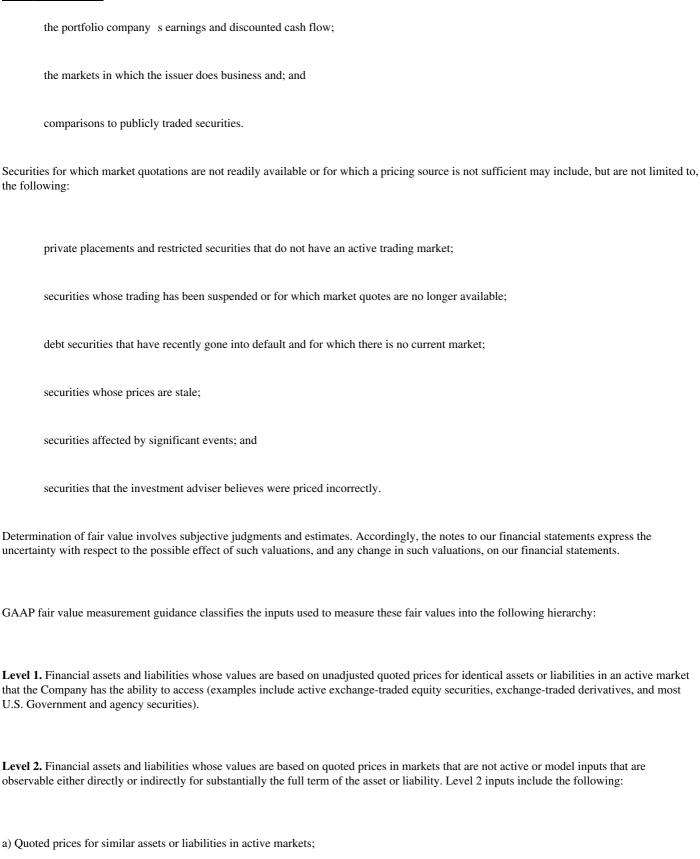
third-party valuation firms engaged by, or on behalf of, the board of directors will conduct independent appraisals and review management s preliminary valuations and make their own assessment for all material assets; (iv) the board of directors will discuss valuations and determine the fair value of each investment in our portfolio in good faith based on the input of the investment adviser and, where appropriate, the respective third-party valuation firms.

The recommendation of fair value will generally be based on the following factors, as relevant:

the nature and realizable value of any collateral including credit risk;

the portfolio company s ability to make payments;

41



- b) Quoted prices for identical or similar assets or liabilities in non-active markets (examples include corporate and municipal bonds, which trade infrequently);
- c) Pricing models whose inputs are observable for substantially the full term of the asset or liability (examples include most over-the-counter derivatives, including foreign exchange forward contracts); and
- d) Pricing models whose inputs are derived principally from or corroborated by observable market data through correlation or other means for substantially the full term of the asset or liability.

Level 3. Financial assets and liabilities whose values are based on prices or valuation techniques that require inputs that are both unobservable and significant to the overall fair value measurement. These inputs reflect management s own assumptions about the assumptions a market participant would use in pricing the asset or liability (examples include certain of our private debt and equity investments) and long-dated or complex derivatives (including certain equity and currency derivatives).

42

Fair Value Measurements

As of March 31, 2012

(in thousands)

	Level 1	Level 2	Level 3	Total
Assets:				
Bank Debt/Senior Secured Loans		\$47,810	\$ 360,112	\$ 407,922
Subordinated Debt / Corporate Notes		\$ 27,731	\$ 500,610	\$ 528,341
Preferred Equity			\$ 15,133	\$ 15,133
Common Equity / Partnership Interests / Warrants	\$ 10,120		\$ 46,999	\$ 57,119
Derivative assets interest rate cap		\$ 212		\$ 212
Derivative assets forward contracts		\$ 82		\$ 82
Liabilities:				
Derivative liabilities forward contracts		\$ 1,080		\$ 1,080

At March 31, 2012, the fair value of investments classified as Level 3 was approximately \$922.9 million or 87.1% of total assets. There were no investments transferred into or out of Level 3 during the first quarter of 2012.

The significant unobservable quantitative inputs typically used in the fair value measurement of the Company s Level 3 investments include current market yields as indicated by comparable publicly traded investments and loan indices and EBITDA multiples as indicated by current, comparable market transactions (see table below). However, due to the nature of certain investments, fair value measurements may be based on other criteria, such as third-party appraisals of collateral, and not presented in the table below.

The ranges of unobservable inputs used in the fair value measurement of the Company s Level 3 investments as of March 31, 2012 were as follows:

EBITDA Multiples (Enterprise Value)	3.6x to 12.0x
Market Yields	10.2% to 20.5%

Significant increases or decreases in any of the above inputs in isolation would result in a significantly lower or higher fair value measurement.

Fair Value Measurements

As of December 31, 2011

(in thousands)

Edgar Filing: Solar Capital Ltd. - Form 497

	Level 1	Level 2	Level 3	Total
Assets:				
Bank Debt/Senior Secured Loans		\$ 46,377	\$ 366,019	\$ 412,396
Subordinated Debt / Corporate Notes		\$ 10,508	\$ 536,351	\$ 546,859
Preferred Equity			\$ 14,664	\$ 14,664
Common Equity / Partnership Interests / Warrants	\$ 11,460		\$ 59,664	\$ 71,124
Derivative assets interest rate cap		\$ 469		\$ 469
Derivative assets forward contracts		\$ 180		\$ 180

At December 31, 2011 the fair value of investments classified as Level 3 was \$976.7 million or 93.5% of total investments. One asset with a fair value of \$41.1 million was transferred out of Level 3 to Level 2 during 2011 because of the increase in availability and reliability of third party market quotes for this investments. Subsequently, prior to end of 2011, this asset was repaid at par.

Additionally, during 2011, one asset with a December 31, 2011 fair value of \$9.9 million was transferred from Level 2 to Level 1 as trading restrictions expired on this publicly traded equity investment.

At December 31, 2010 the fair value of investments classified as Level 3 was \$823.9 million or 84% of total investments. Two assets with a combined fair value of \$94.7 million were transferred out of Level 3 to Level 2 during 2010 because of the increase in availability and reliability of third party market quotes for these investments.

Additionally, during 2010, one asset with a fair value of \$0.4 million was transferred from Level 2 to Level 1 when trading restrictions expired on a publicly traded equity investment.

Revenue Recognition

Our revenue recognition policies are as follows:

Sales: Gains or losses on the sale of investments are calculated by using the specific identification method.

Interest Income: Interest income, adjusted for amortization of premium and accretion of discount, is recorded on an accrual basis. Origination, closing and/or commitment fees associated with investments in portfolio companies are accreted into interest income over the respective terms of the applicable loans. Upon the prepayment of a loan or debt security, any prepayment penalties and unamortized loan origination, closing and commitment fees are recorded as part of interest income. We have loans in our portfolio that contain a PIK provision. PIK interest is accrued at the contractual rates and added to the loan principal on the reset dates.

Non-accrual: Loans are placed on non-accrual status when principal or interest payments are past due 30 days or more or when there is reasonable doubt that principal or interest will be collected. Accrued interest is generally reversed when a loan is placed on non-accrual status. Interest payments received on non-accrual loans may be recognized as income or applied to principal depending upon management s judgment about ultimate collectability of principal. Non-accrual loans are restored to accrual status when past due principal and interest is paid and, in management s judgment, are likely to remain current.

Payment-in-Kind Interest

We have investments in our portfolio which contain a PIK interest provision. Over time, PIK interest increases the principal balance of the investment, but is recorded as interest income. For us to maintain our status as a RIC, substantially all of this income must be paid out to stockholders in the form of dividends, even though we have not currently collected cash with respect to the PIK interest.

New Accounting Pronouncements and Accounting Standards Updates

In May 2011, the Financial Accounting Standards Board issued Accounting Standards Update (ASU) 2011-04, Fair Value Measurement (Topic 820): Amendments to Achieve Common Fair Value Measurement and Disclosure Requirements in U.S. GAAP and IFRSs (ASU 2011-04). ASU 2011-04 was issued concurrently with International Financial Reporting Standards No. 13 (IFRS 13), Fair Value Measurements, to provide largely identical guidance about fair value measurement and disclosure requirements as is currently required under ASU 2010-06, Fair Value Measurements and Disclosures (Topic 820). The new standards do not extend the use of fair value but, rather, provide guidance about how fair value should be applied where it already is required or permitted under IFRS or GAAP. For GAAP, most of the changes are clarifications of existing guidance or wording changes to

44

align with IFRS 13. ASU 2011-04 eliminates the concepts of in-use and in-exchange when measuring fair value of all financial instruments. For Level 3 fair value measurements, the ASU requires that our disclosure include quantitative information about significant unobservable inputs, a qualitative discussion about the sensitivity of the fair value measurement to changes in the unobservable inputs and the interrelationship between inputs, and a description of our valuation process. Public companies are required to apply ASU 2011-04 prospectively for interim and annual periods beginning after December 15, 2011. The adoption of ASU 2011-04 did not have a significant impact on the Company s financial statements or its disclosures.

Portfolio Investments

The total value of our investments was approximately \$1.01 billion and \$1.05 billion at March 31, 2012 and December 31, 2011, respectively. During the three months ended March 31, 2012, we invested approximately \$61.9 million in five existing portfolio companies. During the year ended December 31, 2011, we originated approximately \$318.8 million of new investments in 13 portfolio companies and approximately \$76.8 million was invested in six existing portfolio companies.

In certain instances, we receive payments on our debt investments based on scheduled amortization of the outstanding balances. In addition, we may receive repayments of certain debt investments prior to their scheduled maturity date. The frequency or volume of these repayments may fluctuate significantly from period to period. Our portfolio activity also reflects sales of securities. For the three months ended March 31, 2012, we had approximately \$106.4 million in debt repayments and sales of securities of two portfolio companies for approximately \$29.4 million. For the year ended December 31, 2011, we had approximately \$308.7 million in debt repayments and sales of securities of four portfolio companies for approximately \$29.4 million.

At March 31, 2012, we had investments in debt and preferred securities of 30 portfolio companies, totaling approximately \$951.4 million, and equity investments in six portfolio companies, totaling approximately \$57.1 million. At December 31, 2011, we had investments in debt and preferred securities of 34 portfolio companies, totaling approximately \$973.9 million, and equity investments in seven portfolio companies, totaling approximately \$71.1 million.

The following table shows the fair value of our portfolio of investments by asset class as of March 31, 2012 and December 31, 2011:

	March 3	,	D I .	21 2011
	(dited)	December 31, 2011	
	Cost	Fair Value	Cost	Fair Value
	(in thou	ısands)	(in tho	ısands)
Bank Debt/Senior Secured Loans	\$ 418,536	\$ 407,922	\$ 426,201	\$ 412,396
Subordinated Debt/Corporate Notes	572,388	528,341	604,157	546,859
Preferred Equity	15,433	15,133	15,107	14,664
Common Equity/Partnership Interests/Warrants	90,854	57,119	107,108	71,124
Total	\$ 1,097,211	\$ 1,008,515	\$ 1,152,573	\$ 1,045,043

As of March 31, 2012 and December 31, 2011, the weighted average yield on income producing investments in our portfolio was approximately 14.3% and 14.2%, respectively. We had one non-accrual asset with a total market value of \$4.4 million and \$5.9 million as of March 31, 2012 and December 31, 2011, respectively.

Results of Operations for the Quarter Ended March 31, 2012 compared to the Quarter Ended March 31, 2011

Revenue

	For the Three	Months Ended	
	Marc	ch 31,	
	(unau	dited)	
	2012	2011	% Change
	(in thou	ısands)	
Investment income	\$ 36,309	\$ 32,294	12%

Investment income was higher during the first quarter of 2012 primarily due to higher interest income earned on a larger earning asset balance and higher prepayment premiums and accelerated amortization of upfront fees related to early repayment of assets compared to the same period in 2011.

Expenses

	For the Three Months Ended March 31, (unaudited)		
	2012	2011	% Change
	(in t	housands)	
Investment advisory and management fees	\$ 5,278	\$ 4,987	6%
Performance-based incentive fee	5,275	4,788	10%
Interest and other credit facility expenses	2,695	2,037	32%
Administrative service fee	696	438	59%
Other general and administrative expenses	1,009	894	13%
Total operating expenses	\$ 14,953	\$ 13,144	14%

Both the performance-based incentive fee, which is calculated as a percentage of net investment income above certain hurdle rates, and investment advisory and management fees, which are calculated based on average gross assets, were higher during the first three months of 2012 due to higher investment income earned on larger average gross assets. Interest and other credit facility expenses for the three months ended March 31, 2012 were higher than during the comparable period in 2011 primarily due to higher average debt balances outstanding and higher LIBOR rates during 2012. Administrative service fees and other general and administrative expenses were higher for the first quarter of 2012 than for 2011 primarily due to increases in overhead expenses.

Net Realized and Unrealized Gains and Losses

For the Three Months Ended March 31,

Edgar Filing: Solar Capital Ltd. - Form 497

	(unaudited)	
	2012	2011
	(in thou	sands)
Net realized gain on investments	\$ 10,277	\$ 2,802
Net realized loss on derivatives	(944)	(4,363)
Net realized gain (loss) on foreign currency exchange	618	(72)
Net unrealized gain on investments	18,834	32,232
Net unrealized loss on derivatives	(1,435)	(259)
Net unrealized loss on foreign currency exchange	(1,506)	(472)
Total net realized and unrealized gain, excluding income tax expense	\$ 25,844	\$ 29,868

Total realized and unrealized gain, excluding income tax expense, was approximately \$25.8 million for the first quarter of 2012 compared to approximately \$29.9 million for the same period in 2011. The combined net gain during the first quarter of 2012 was primarily due to an increase in the fair value of our portfolio during the period due to improved market trends and realizations above prior period marks. The net gain during the first quarter of 2011 was primarily due to continued credit improvement in the portfolio. We analyze this section on a combined basis because offsets may exist in the individual line items due to foreign exchange fluctuations and movements from unrealized to realized, which may have impacted income in prior periods.

Our investments denominated in Euro, British Pounds and Australian dollars are converted into U.S. dollars at the balance sheet date, and as such, we are exposed to movements in exchange rates. To limit our exposure to movements in foreign currency exchange rates we enter into foreign exchange forward contracts or borrow in foreign currencies under our multi-currency revolving credit facility. For the three months ended March 31, 2012, the total net change in realized and unrealized gain on forward contracts was a loss of approximately \$2.1 million compared to a loss of \$4.6 million in 2011.

To partially mitigate this risk of rising interest rates on our floating rate debt exposure, we purchased two interest rate derivative contracts during 2011, which effectively cap the London Interbank Borrowing Rate (LIBOR) at 1.00% on \$100 million of notional amount through January 2014 and \$50 million of notional amount through May 2014. The interest rate caps were purchased for \$2.9 million and were valued at \$0.2 million on March 31, 2012. One interest rate cap was purchased for \$2.0 million and was valued at \$2.0 million on March 31, 2011.

Results of Operations for the Year Ended December 31, 2011 compared to the Year Ended December 31, 2010

Revenue

		ear Ended lber 31,	
	2011	2010	% Change
	(in tho	usands)	
Investment income	\$ 138,900	\$ 124,641	11%

The increase in investment income for the year ended December 31, 2011 compared to the year ended December 31, 2010 was primarily due to an increase of approximately \$18.3 million in interest and dividend income on a higher average invested balance during 2011. Increases were partially offset by decreases of approximately \$4.6 million in repayment related income (call premiums, accelerated fee amortization on prepaid loans, and other fees).

Expenses

	For the Year Ended December 31,			
	2011	% Change		
	(in thousands)			
Investment advisory and management fees	\$ 20,596	\$ 18,296	13%	
Performance-based incentive fee	20,476	17,305	18%	
Interest and other credit facility expenses	9,212	14,276	(35%)	

Edgar Filing: Solar Capital Ltd. - Form 497

Administrative service fee	1,638	1,294	27%
Other general and administrative expenses	4,326	3,930	10%
Total operating expenses	\$ 56,248	\$ 55,101	2%

Total operating expenses were relatively flat from 2010 to 2011. Both the performance-based incentive fee, which is calculated as a percentage of net investment income above certain hurdle rates, and investment advisory and management fees, which are calculated based on average gross assets, were higher during 2011 due to higher investment income earned on larger average gross assets. Interest and other credit facility expenses for 2011 were lower than 2010 primarily due to lower borrowing rates in 2011 subsequent to the repayment of higher priced fixed rate notes in late 2010. Administrative service fees and other general and administrative expenses were higher for 2011 than for 2010 primarily due to increases in overhead expenses.

Net Realized and Unrealized Gains and Losses

	For the Year Ended		
	December 31,		
	2011	2010	
	(in thou	ısands)	
Net realized gain (loss) on investments (net of taxes)	\$ 3,645	\$ (39,365)	
Net realized loss on derivatives	(5,620)	(3,124)	
Net realized gain (loss) on foreign currency exchange	(418)	3,521	
Net unrealized gain (loss) on investments	(20,190)	113,508	
Net unrealized loss on derivatives	(1,354)	(1,204)	
Net unrealized gain (loss) on foreign currency exchange	3,348	(663)	
Total realized and unrealized gain (loss)	\$ (20,589)	\$ 72,673	

The combination of the net realized and unrealized gains or losses resulted in a net loss of \$20.6 million for 2011 compared to a net gain of \$72.7 million for 2010. Unrealized losses on investments were primarily due to technical valuation reductions due to overall market weakness during the second half of the year. Whereas, the net gain for 2010 was primarily due to increases in the fair value of our portfolio assets during the year as well as realizations in excess of prior valuations, following recession valuation lows. We analyze this section on a combined basis because offsets may exist in the individual line items due to foreign exchange fluctuations and movements from unrealized to realized.

Our investments denominated in Euro, British Pounds and Australian dollars are converted into U.S. dollars at the balance sheet date, and as such, we are exposed to movements in exchange rates. To limit our exposure to movements in foreign currency exchange rates we enter into foreign exchange forward contracts or borrow in foreign currencies under our multi-currency revolving credit facility. For the year ended December 31, 2011, the total net realized and unrealized gain on forward contracts was a loss of \$4.5 million compared to a loss of \$4.3 million for the same line items for the year ended December 31, 2010.

To partially mitigate this risk of rising interest rates on our floating rate debt exposure, we purchased two interest rate derivative contracts during 2011, which effectively cap the London Interbank Borrowing Rate (LIBOR) at 1.00% on \$100 million of notional amount through January 2014 and \$50 million of notional amount through May 2014. The interest rate caps were purchased for \$2.94 million and were valued at \$0.47 million on December 31, 2011.

Results of Operations for the Year Ended December 31, 2010 compared to the Year Ended December 31, 2009

Revenue

	For the Ye Decemb		
	2010	2009	% Change
	(in thou	sands)	
Investment income	\$ 124,641	\$ 109,670	14%

The increase in investment income for the year ended December 31, 2010 compared to the year ended December 31, 2009 was primarily due to increased fee income resulting from the early repayment of assets and higher amortization income during 2010. Call premiums, accelerated fee amortization on prepaid loans, and other fee income was \$12.4 million in 2010 compared to \$1.6 million in 2009. Additionally, amortization of upfront fees was \$2.6 million higher during 2010.

Expenses

	For the Dece		
	2010 2009 (in thousands)		% Change
Investment advisory and management fees	\$ 18,296	\$ 16,738	9%
Performance-based incentive fee	17,305	16,815	3%
Interest and other credit facility expenses	14,276	2,636	442%
Administrative service fee	1,294	2,020	(36%)
Other general and administrative expenses	3,930	3,971	(1%)
Total operating expenses	\$ 55,101	\$ 42,180	31%

Investment advisory and management fees, which are calculated based on average gross assets, were higher in 2010 compared to 2009 primarily due to the increased average fair value of our investment portfolio. Total expenses increased by approximately \$13.0 million for the year ended December 31, 2010 compared to the same period in 2009.

Interest and other credit facility expenses were higher in 2010 compared to 2009 primarily due to higher average debt balances outstanding during 2010, including the Senior Unsecured Notes (outstanding from February 2010 through December 2010), Term Loan, and our credit facilities, higher loan fee amortization expense and higher unused credit facility fees.

Administrative service fees and other general and administrative expenses were lower during the 2010 because 2009 included costs related to pre-IPO private fund administration and reporting.

Net Realized and Unrealized Gains and Losses

	For the Year Ended December 31,	
	2010	2009
	(in thousands)	
Net realized loss on investments	\$ (39,365)	\$ (253,394)
Net realized loss on derivatives	(3,124)	(12,608)
Net realized gain on foreign currency exchange	3,521	1,104
Net unrealized gain on investments	113,508	287,671
Net unrealized loss on derivatives	(1,204)	(2,583)
Net unrealized loss on foreign currency exchange	(663)	(516)

Total realized and unrealized gain

\$ 72,673

\$ 19,674

The combination of the net realized and unrealized gains or losses resulted in a net gain of \$72.7 million for 2010 compared to \$19.7 million for 2009. The net gain for 2010 was primarily due to increases in the fair value of our portfolio assets during the year as well as realizations in excess of prior valuations. The net increase in the fair value of our portfolio assets was primarily due to continued credit improvement in the portfolio, the tightening of credit spreads in the high yield market and portfolio realizations. We analyze this section on a

49

combined basis because offsets may exist in the individual line items due to foreign exchange fluctuations and movements from unrealized to realized.

Our investments denominated in Euro, British Pounds and Australian dollars are converted into U.S. dollars at the balance sheet date, and as such, we are exposed to movements in exchange rates. To limit our exposure to movements in foreign currency exchange rates we enter into foreign exchange forward contracts or borrow in foreign currencies under our multi-currency revolving credit facility. For the year ended December 31, 2010, the total net realized and unrealized gain on forward contracts was a loss of \$4.3 million compared to a loss of \$15.2 million for the same line items for the year ended December 31, 2009. This is due to a higher relative weakening of the U.S. dollar during 2009 compared to the same period in 2010.

Income Taxes

Solar Capital Ltd., a U.S. corporation, has elected to be treated as a RIC under Subchapter M of the Code, as amended (See Taxation as a Regulated Investment Company in Material U.S. Federal Income Tax Considerations). In order to qualify as a RIC, among other things, the Company is required to timely distribute to its stockholders at least 90% of investment company taxable income, as defined by the Code, for each year. Depending on the level of taxable income earned in a given tax year, we may choose to carry forward taxable income in excess of current year dividend distributions into the next tax year and pay a 4% excise tax on such income, as required. To the extent that the Company determines that its estimated current year annual taxable income will be in excess of estimated current year dividend distributions, the Company accrues excise tax, if any, on estimated excess taxable income as taxable income is earned. For the years ended December 31, 2011 and 2010, U.S. federal excise tax of \$0.7 million and \$0.1 million was accrued, respectively.

We are also subject to taxes in Luxembourg, through Solar Capital Luxembourg I S.a.r.l., a wholly-owned subsidiary. Under the laws of Luxembourg, we pay a corporate income tax and a municipal business tax on our subsidiary s taxable income.

Prior to our initial public offering in February 2010, Solar Capital LLC was subject to New York City unincorporated business tax (UBT), which is imposed on the business income of every unincorporated business that is carried on in New York City. The UBT is imposed for each taxable year at a rate of 4 percent of taxable income that is allocable to New York City. There was no UBT for 2009 or 2010.

Liquidity and Capital Resources

As of March 31, 2012, the Company s liquidity and capital resources were generated and generally available through its \$405 million multi-currency credit facility maturing in February 2013 (the \$405 Million Facility), \$100 million credit facility maturing in December 2015 (the \$100 Million Facility) and together with the \$405 Million Facility, Credit Facilities), \$35 million Term Loan maturing in September 2013, from cash flows from operations, investment sales, repayments of senior and subordinated loans, income earned on investments and cash equivalents, and we expected periodic follow-on equity and/or debt offerings. We may from time to time issue such securities in either public or private offerings. The issuance of debt or equity securities will depend on future market conditions, funding needs and other factors and there can be no assurance that any such issuance will occur or be successful.

The primary use of existing funds and any funds raised in the future is expected to be for repayment of indebtedness, investments in portfolio companies, cash distributions to our shareholders or for other general corporate purposes.

At March 31, 2012 and 2011, we had cash and cash equivalents of approximately \$10.4 million and \$339.2 million, respectively. Cash provided by operating activities for the three months ended March 31, 2012 and 2011 was approximately \$70.2 million and \$50.4 million, respectively. At December 31, 2011, 2010 and

50

2009, we had cash and cash equivalents of approximately \$11.8 million, \$288.7 million and \$5.7 million, respectively. Cash provided by and (used in) operating activities for the years ended December 31, 2011, 2010 and 2009 was approximately \$4.1 million, \$20.6 million and \$17.2 million, respectively. We expect that all current liquidity needs will be met with cash flows from operations and other activities.

Credit Facilities. On February 12, 2010, Solar Capital Ltd. amended and restated Solar Capital LLC s \$250 million credit facility, extending the maturity to February 2013 and increasing the total commitments under the facility to \$270 million. Total commitments under the \$405 Million Facility have since been increased to \$405 million as a result of the addition of three new lenders on May 12, 2010, June 23, 2010 and December 19, 2011. The \$405 Million Facility generally bears interest at LIBOR plus 3.25%. The \$405 Million Facility size may be increased up to \$600 million with additional new lenders or increases in the commitments of current lenders. The \$405 Million Facility contains certain customary affirmative and negative covenants and events of default, including the occurrence of a change of control. In addition, the \$405 Million Facility contains certain financial covenants that among other things, require the Company to maintain a minimum shareholder s equity and a minimum asset coverage ratio.

On December 17, 2010, we established the \$100 Million Facility with Wells Fargo Securities, LLC acting as administrative agent. In connection with the \$100 Million Facility, our wholly-owned financing subsidiary, Solar Capital Funding II, LLC (SC Funding), as borrower, entered into a Loan and Servicing Agreement whereby we transferred certain loans we have originated or acquired or will originate or acquire from time to time to SC Funding via a Purchase and Sale Agreement. The \$100 Million Facility, as amended, among other things, matures on December 17, 2015 and generally bears interest based on LIBOR plus 2.75%. The \$100 Million Facility is secured by all of the assets held by SC Funding. Under the \$100 Million Facility, Solar and SC Funding, as applicable, have made certain customary representations and warranties, and are required to comply with various covenants, reporting requirements and other customary requirements for similar credit facilities. The \$100 Million Facility includes usual and customary events of default for credit facilities of this nature.

Term Loan. On September 2, 2010, Solar Capital Ltd. entered into the fully funded \$35 million Term Loan, which matures in September 2013, bears interest at a rate per annum equal to the base rate plus 3.25%, and has terms substantially similar to our revolving credit facilities.

Certain covenants may restrict our business activities, including limitations that could hinder our ability to finance additional loans and investments or to make the distributions required to maintain our status as a RIC under Subchapter M of the Code.

Contractual Obligations.

A summary of our significant contractual payment obligations is as follows as of March 31, 2012:

		Payments Due by Period			
	(unaudited)				
		Less than			More Than
(in millions)	Total	1 Year	1-3 Years	3-5 Years	5 Years
Senior secured revolving credit facilities(1)	\$ 128.6	\$	\$ 49.3	\$ 79.3	\$
Term loan	\$ 35.0	\$	\$ 35.0	\$	\$

(1) As of March 31, 2012, we had approximately \$376.4 million of unused borrowing capacity under our credit facilities.

We have certain commitments pursuant to our Investment Advisory and Management Agreement entered into with Solar Capital Partners. We have agreed to pay a fee for investment advisory and management services consisting of two components a base management fee and an incentive fee. Payments under the Investment Advisory and Management Agreement are equal to (1) a percentage of the value of our average gross assets and (2) a two-part incentive fee. See Investment Advisory and Management Agreement. We have also entered into

a contract with Solar Capital Management to serve as our administrator. Payments under the Administration Agreement are equal to an amount based upon our allocable portion of Solar Capital Management s overhead in performing its obligation under the agreement, including rent, fees, and other expenses inclusive of our allocable portion of the compensation of our chief financial officer and any administrative staff. See Administration Agreement.

Off-Balance Sheet Arrangements

In the normal course of its business, we trade various financial instruments and may enter into various investment activities with off-balance sheet risk, which include forward foreign currency contracts. Generally, these financial instruments represent future commitments to purchase or sell other financial instruments at specific terms at future dates. These financial instruments contain varying degrees of off-balance sheet risk whereby changes in the market value or our satisfaction of the obligations may exceed the amount recognized in our Consolidated Statement of Assets and Liabilities.

Borrowings

We had borrowings of approximately \$128.6 million and \$201.4 million outstanding as of March 31, 2012 and 2011, respectively, under the \$405 Million Facility and the \$100 Million Facility. See -Credit Facilities for a description of the \$405 Million Facility and the \$100 Million Facility. We also had \$35 million outstanding on the Term Loan as of March 31, 2012 and 2011.

Distributions and Dividends

The following table reflects the cash distributions, including dividends and returns of capital, if any, per share that we have declared on our common stock since our initial public offering:

Date Declared	Record Date	Record Date Payment Date	
Fiscal 2012			
May 1, 2012	June 19, 2012	July 3, 2012	\$ 0.60
February 22, 2012	March 20, 2012	April 3, 2012	0.60
Total 2012			\$ 1.20
Fiscal 2011			
November 1, 2011	December 15, 2011	December 29, 2011	\$ 0.60
August 2, 2011	September 20, 2011	October 4, 2011	0.60
May 2, 2011	June 17, 2011	July 5, 2011	0.60
March 1, 2011	March 17, 2011	April 4, 2011	0.60
Total 2011			\$ 2.40
Fiscal 2010			
November 2, 2010	December 17, 2010	December 30, 2010	\$ 0.60

Edgar Filing: Solar Capital Ltd. - Form 497

August 3, 2010	September 17, 2010	October 4, 2010	0.60
May 4, 2010	June 17, 2010	July 2, 2010	0.60
January 26, 2010	March 18, 2010	April 1, 2010	0.34*

Total 2010 \$ 2.14

* Partial period dividend of \$0.60 per share prorated for the number of days that remained in the quarter after our initial public offering.

Tax characteristics of all dividends will be reported to shareholders on Form 1099 after the end of the calendar year. Future quarterly dividends, if any, will be determined by our board of directors.

We have elected to be taxed as a RIC under Subchapter M of the Code. To maintain our RIC status, we must distribute at least 90% of our ordinary income and realized net short-term capital gains in excess of realized net long-term capital losses, if any, out of the assets legally available for distribution. In addition, although we currently intend to distribute net realized capital gains (net long-term capital gains in excess of short-term capital losses), if any, at least annually, out of the assets legally available for such distributions, we may in the future decide to retain such capital gains for investment.

We maintain an opt out dividend reinvestment plan for our common stockholders. As a result, if we declare a dividend, then stockholders cash dividends will be automatically reinvested in additional shares of our common stock, unless they specifically opt out of the dividend reinvestment plan so as to receive cash dividends.

Related Parties

We have entered into a number of business relationships with affiliated or related parties, including the following:

We have entered into an Investment Advisory and Management Agreement with Solar Capital Partners. Mr. Gross, our chairman and chief executive officer, is the managing member and a senior investment professional of, and has financial and controlling interests in, Solar Capital Partners. In addition, Mr. Spohler, our chief operating officer is a partner and a senior investment professional of, and has financial interests in, Solar Capital Partners.

Solar Capital Management provides us with the office facilities and administrative services necessary to conduct day-to-day operations pursuant to our Administration Agreement. We reimburse Solar Capital Management for the allocable portion of overhead and other expenses incurred by it in performing its obligations under the Administration Agreement, including rent, the fees and expenses associated with performing compliance functions, and the compensation of our chief compliance officer, our chief financial officer and any administrative support staff. Solar Capital Partners, our investment adviser, is the sole member of and controls Solar Capital Management.

We have entered into a license agreement with Solar Capital Partners, pursuant to which Solar Capital Partners has granted us a non-exclusive, royalty-free license to use the name Solar Capital.

Solar Capital Partners and its affiliates may also manage other funds in the future that may have investment mandates that are similar, in whole and in part, to ours. For example, Solar Capital Partners presently serves as investment adviser to Solar Senior, a publicly traded BDC, which focuses on investing primarily in senior secured loans, including first lien, unitranche and second lien debt instruments. In addition, Michael S. Gross, our chairman and chief executive officer, Bruce Spohler, our chief operating officer, and Richard Peteka, our chief financial officer, serve in similar capacities for Solar Senior.

Solar Capital Partners and its affiliates may determine that an investment is appropriate for us and for one or more of those other funds. In such event, depending on the availability of such investment and other appropriate factors, Solar Capital Partners or its affiliates may determine that we should invest side-by-side with one or more other funds. Any such investments will be made only to the extent permitted by applicable law

and interpretive positions of the SEC and its staff, and consistent with Solar Capital Partners allocation procedures.

In addition, we have adopted a formal code of ethics that governs the conduct of our officers and directors. Our officers and directors also remain subject to the duties imposed by both the 1940 Act and the Maryland General Corporation Law.

53

SENIOR SECURITIES

Information about our senior securities is shown in the following tables as of December 31, 2011, 2010, 2009, 2008 and 2007. The report of our independent registered public accounting firm on the senior securities table as of December 31, 2011, 2010 and 2009 is attached as an exhibit to the registration statement of which this prospectus is a part.

(in thousands) Class and Year	Ou Ex T	tal Amount atstanding acclusive of Freasury curities(1)	Ra	Coverage tio Per (nit(2)	Involuntary Liquidation Preference Per Unit(3)	Average Market Value Per Unit(4)
Senior Secured Revolving Credit Facilities						
2011	\$	201,355	\$	4,410		N/A
2010	\$	400,000	\$	2,901		N/A
2009	\$	88,114	\$	8,920		N/A
2008						N/A
2007						N/A
Senior Secured Term Loan						
2011	\$	35,000	\$	4,410		N/A
2010	\$	35,000	\$	2,901		N/A

- (1) Total amount of each class of senior securities outstanding at the end of the period presented.
- (2) Asset coverage per unit is the ratio of the carrying value of our total consolidated assets, less all liabilities and indebtedness not represented by senior securities, to the aggregate amount of senior securities representing indebtedness. Asset coverage per unit is expressed in terms of dollar amounts per \$1,000 of indebtedness.
- (3) The amount to which such class of senior security would be entitled upon the voluntary liquidation of the issuer in preference to any security junior to it. The in this column indicates that the Securities and Exchange Commission expressly does not require this information to be disclosed for certain types of senior securities.
- (4) Not applicable because senior securities are not registered for public trading.

54

BUSINESS

Solar Capital

Solar Capital Ltd., a Maryland corporation formed in November 2007, is a closed-end, externally managed, non-diversified management investment company that has elected to be treated as a BDC under the 1940 Act. In addition, for tax purposes we have elected to be treated as a RIC under Subchapter M of the Code.

On February 9, 2010 we priced our initial public offering, selling 5.68 million shares of our common stock. Concurrent with our initial public offering, management purchased an additional 0.6 million shares of our common stock through the Concurrent Private Placement. Solar Capital Ltd. issued an aggregate of approximately 26.65 million shares of common stock and \$125 million in Senior Unsecured Notes to the existing Solar Capital LLC unit holders in connection with the Solar Capital Merger. Solar Capital Ltd. had no assets or operations prior to completion of the Solar Capital Merger and as a result, the books and records of Solar Capital LLC have become the books and records of the surviving entity. As of December 17, 2010, the Senior Unsecured Notes have been repaid from proceeds of a private placement transaction that we completed on November 30, 2010 and from borrowings under our credit facility established in December 2010.

We invest primarily in U.S. middle-market companies, where we believe the supply of primary capital is limited and the investment opportunities are most attractive. Our investment objective is to generate both current income and capital appreciation through debt and equity investments. We invest primarily in leveraged middle-market companies in the form of senior secured loans, mezzanine loans and equity securities. From time to time, we may also invest in public companies. Our business model is focused primarily on the direct origination of investments through portfolio companies or their financial sponsors. Our investments generally range between \$20 million and \$100 million each, although we expect that this investment size will vary proportionately with the size of our capital base. We are managed by Solar Capital Partners. Solar Capital Management provides the administrative services necessary for us to operate. In addition, we may invest a portion of our portfolio in other types of investments, which we refer to as opportunistic investments, which are not our primary focus but are intended to enhance our overall returns. These investments may include, but are not limited to, direct investments in public companies that are not thinly traded and securities of leveraged companies located in select countries outside of the United States.

As of March 31, 2012, our long-term investments totaled \$1.0 billion and our net asset value was \$830.1 million. Our portfolio was comprised of debt and equity investments in 34 portfolio companies and our income producing assets, which represented 92.4% of our total portfolio, had a weighted average annualized yield on a fair value basis of approximately 14.3%.

About Solar Capital Partners

Solar Capital Partners, our investment adviser, is controlled and led by Michael S. Gross, our chairman and chief executive officer, and Bruce Spohler, our chief operating officer. They are supported by a team of dedicated investment professionals, including senior team members Brian Gerson, Cedric Henley, David Mait and Suhail Shaikh. We refer to Messrs. Gross, Spohler, Gerson, Henley, Mait and Shaikh as Solar Capital Partners senior investment professionals. Solar Capital Partners investment team has extensive experience in the private equity and leveraged lending industries, as well as significant contacts with financial sponsors operating in those industries.

In addition, Solar Capital Partners presently serves as the investment adviser for Solar Senior, a publicly traded business development company with more than \$300 million of investable capital that invests in the senior debt securities of leveraged middle-market companies similar to those we intend to target for investment. The investment team led by Messrs. Gross and Spohler has invested in approximately 95 different portfolio companies for Solar Capital and Solar Senior, which investments involved an aggregate of approximately 80 different financial sponsors, through March 31, 2012. Since Solar Capital s inception, these investment professionals have used their

relationships in the middle-market financial sponsor and financial intermediary community to generate deal flow. As of July 3, 2012, Mr. Gross and Mr. Spohler beneficially owned, either directly or indirectly, approximately 5.79% and 5.61%, respectively, of our outstanding common stock.

Mr. Gross has 25 years of experience in the private equity, distressed debt and mezzanine lending businesses and has been involved in originating, structuring, negotiating, consummating and managing private equity, distressed debt and mezzanine lending transactions. Prior to his current role as our chairman, chief executive officer and president, Mr. Gross founded Apollo Investment Corporation, a publicly traded BDC. He served as its chairman from February 2004 to July 2006 and its chief executive officer from February 2004 to February 2006. Under his management, Apollo Investment Corporation raised approximately \$930 million in gross proceeds in an initial public offering in April 2004, built a dedicated investment team and infrastructure and invested approximately \$2.3 billion in over 65 companies in conjunction with 50 different private equity sponsors. Mr. Gross is also a founder and a former senior partner of Apollo Management, L.P., a leading private equity firm. During his tenure at Apollo Management, L.P., Mr. Gross was a member of the investment committee that was responsible for overseeing more than \$13 billion of investments in over 150 companies.

Mr. Gross also currently serves on the boards of directors of three public companies, and in the past has served on the boards of directors of more than 20 public and private companies. As a result, Mr. Gross has developed an extensive network of private equity sponsor relationships as well as relationships with management teams of public and private companies, investment bankers, attorneys and accountants that we believe should provide us with significant business opportunities.

We also rely on the 25 years of experience of Mr. Spohler, who has served as our chief operating officer and a partner of Solar Capital Partners since its inception. Previously, Mr. Spohler was a managing director and a former co-head of U.S. Leveraged Finance for CIBC World Markets. He held numerous senior roles at CIBC World Markets, including serving on the U.S. Management Committee, Global Executive Committee and the Deals Committee, which approves all of CIBC World Markets U.S. corporate finance debt capital decisions. During Mr. Spohler s tenure, he was responsible for senior loan, high yield and mezzanine origination and execution, as well as CIBC World Markets below investment grade loan portfolio in the United States. As a co-head of U.S. Leveraged Finance, Mr. Spohler oversaw over 300 capital raising and merger and acquisition transactions, comprising over \$40 billion in market capitalization.

In addition to Messrs. Gross and Spohler, Solar Capital Partners senior investment professionals include Messrs. Gerson, Henley, Mait and Shaikh each of whom has extensive experience in originating, evaluating and structuring investments in the types of middle-market companies we currently target. Solar Capital Partners senior investment professionals have an average of over 20 years of experience in the private equity and leveraged lending industries.

Solar Capital Partners senior investment professionals have been active participants in the primary and secondary leveraged credit markets throughout their careers. They have effectively managed portfolios of distressed and mezzanine debt as well as other investment types. The depth of their experience and credit market expertise has led them through various stages of the economic cycle as well as several market disruptions.

Market Opportunity

Solar Capital invests primarily in senior secured loans, mezzanine loans and equity securities of middle-market leveraged companies. We believe that the size of this market, coupled with leveraged companies need for flexible sources of capital at attractive terms and rates, creates an attractive investment environment for us.

Middle-market companies have faced increasing difficulty in accessing the capital markets. While many middle-market companies were formerly able to raise funds by issuing high-yield bonds, we believe this approach to financing has become more difficult in recent years as institutional investors have sought to

56

invest in larger, more liquid offerings. In addition, many private finance companies that historically financed their lending and investing activities through securitization transactions have lost that source of funding and reduced lending significantly. Moreover, consolidation and the illiquid nature of investments have resulted in fewer middle-market lenders and market participants.

There is a large pool of uninvested private equity capital likely to seek additional capital to support their investments. There is currently over \$520 billion of uninvested private equity capital seeking debt financing to support acquisitions. We expect that middle-market private equity firms will continue to invest the approximately \$185 billion raised since 2000 in middle-market companies and that those private equity firms will seek to support their investments with mezzanine loans from sources such as Solar Capital. Additionally, over \$17.4 billion was raised by middle-market sponsors during 2011, which we believe demonstrates the continued appetite for middle-market acquisitions that require debt financing.

The significant amount of debt maturing through 2018 should provide additional demand for capital. A high volume of financings were completed between the years 2004 and 2007, which are expected to mature over the next few years. We believe that this supply of prospective lending opportunities coupled with a lack of available credit in the middle-market lending space may offer attractive risk-adjusted returns to investors.

Investing in private middle-market debt provides an attractive risk reward profile. In general, terms for illiquid, middle-market subordinated debt have been more attractive than those for larger corporations which are typically more liquid. We believe this is because fewer institutions are able to invest in illiquid asset classes. In 2011, on average, the total debt to EBITDA ratio for middle-market LBOs was 4.3x, versus 5.4x for large capitalization LBOs. This reduced leverage provides further cushion for borrowers to meet debt service obligations.

Therefore, we believe that there is an attractive opportunity to invest in senior secured loans, mezzanine loans and equity securities of leveraged companies, and that we are well positioned to serve this market.

Competitive Advantages and Strategy

We believe that we have the following competitive advantages over other providers of financing to leveraged companies:

Management Expertise

As managing partner, Mr. Gross has principal management responsibility for Solar Capital Partners, to which he currently dedicates substantially all of his time. Mr. Gross has 25 years of experience in leveraged finance, private equity and distressed debt investing. Mr. Spohler, our chief operating officer and a partner of Solar Capital Partners, has 25 years of experience in evaluating and executing leverage finance transactions. We believe that Messrs. Gross and Spohler have developed a strong reputation in the capital markets, and that this experience provides us with a competitive advantage in identifying and investing in leveraged companies with the potential to generate returns. We believe that our investment team has extensive experience in the private equity and leveraged lending industries, as well as significant contacts with financial sponsors operating in those industries. We believe that our investment team has a proven track record of valuing companies and assets and negotiating transactions.

In addition to Messrs. Gross and Spohler, Solar Capital Partners senior investment team includes Messrs. Gerson, Henley, Mait and Shaikh, each of whom has extensive experience in originating, evaluating and structuring investments in the types of middle-market companies we currently

target. Solar Capital Partners senior investment professionals have an average of over 20 years of experience in the private equity and leveraged lending industries.

Solar Capital Partners senior investment professionals have been active participants in the primary and secondary leveraged credit markets throughout their careers. They have effectively managed portfolios of

57

distressed and mezzanine debt as well as other investment types. The depth of their experience and credit market expertise has led them through various stages of the economic cycle as well as several market disruptions.

Investment Portfolio

Our portfolio investments consist of portfolio companies that have strong cash flows and have maintained financial and operating performance despite the recent economic climate. As of March 31, 2012, 99.5% of our total portfolio value of income producing assets, measured at fair value, was comprised of performing assets.

Investment Capacity

The proceeds from our initial public offering and the Concurrent Private Placement, the borrowing capacity under our credit facilities and our Notes, and the expected repayments of existing investments provide us with a substantial amount of capital available for deployment into new investment opportunities. We believe we are well positioned for the current marketplace. We believe that in the current economic environment financing needs of many companies will increase while funding options are limited, allowing us to capitalize on favorable investment opportunities.

Solar Capital s Limited Leverage

As of March 31, 2012, we had total outstanding borrowings of \$163.6 million. We believe our relatively low level of leverage provides us with a competitive advantage, allowing us to anticipate providing a consistent dividend to our investors, as proceeds from our investments are available for reinvestment as opposed to being consumed by debt repayment. To the extent borrowing conditions improve and leverage becomes available on more attractive terms, we may increase our relative level of debt in the future. However, we do not currently anticipate operating with a substantial amount of debt relative to our total assets. Furthermore, by maintaining prudent leverage levels, we believe we will be better positioned to weather future market downturns.

Proprietary Sourcing and Origination

We believe that Solar Capital Partners—senior investment professionals—longstanding relationships with financial sponsors, commercial and investment banks, management teams and other financial intermediaries provide us with a strong pipeline of proprietary origination opportunities. We believe the broad expertise of Solar Capital Partners—senior investment team and their ability to draw upon their average of over 20 years of investment experience enable us to identify, assess and structure investments successfully. We expect to continue leveraging the relationships Mr. Gross established while sourcing and originating investments at Apollo Investment Corporation as well as the financial sponsor relationships Mr. Spohler developed while he was a co-head of CIBC World Markets—U.S. Leveraged Finance Group.

Our senior investment team s strong relationship network is enhanced by the collaborative role Solar Capital plays in the private equity industry. We offer tailored solutions to our portfolio companies, and we believe that this role provides us with greater deal flow as opposed to being

viewed as a competitor bidding for control stakes. Because Solar Capital is not associated with a private equity firm, we are not precluded from partnering with most of the top tier financial sponsors.

These direct investments enable us to perform more in-depth due diligence and play an active role in structuring financings. We believe that effectuating the transaction terms and having greater insight into a portfolio company s operations and financial picture assist Solar Capital in minimizing downside potential, while reinforcing Solar Capital as a trusted partner who delivers comprehensive financing solutions. Since its inception, Solar Capital Partners has sourced investments in approximately 95 different portfolio companies for both Solar Capital and Solar Senior, collectively, which investments involved an aggregate of approximately 80 different financial sponsors, through March 31, 2012.

Versatile Transaction Structuring and Flexibility of Capital

We believe Solar Capital Partners—senior investment team—s broad expertise and ability to draw upon its extensive experience enable us to identify, assess and structure investments successfully across all levels of a company—s capital structure and to manage potential risk and return at all stages of the economic cycle. While we are subject to significant regulation as a BDC, we are not subject to many of the regulatory limitations that govern traditional lending institutions such as banks. As a result, we believe that we can be more flexible than such lending institutions in selecting and structuring investments, adjusting investment criteria, transaction structures and, in some cases, the types of securities in which we invest. We believe financial sponsors, management teams and investment banks see this flexibility as a benefit, making us an attractive financing partner. We believe that this approach enables us to procure attractive investment opportunities throughout the economic cycle so that we can make investments consistent with our stated investment objective even during turbulent periods in the capital markets.

Emphasis on Achieving Strong Risk-Adjusted Returns

Solar Capital Partners uses a disciplined investment and risk management process that emphasizes a rigorous fundamental research and analysis framework. Solar Capital Partners seeks to build our portfolio on a bottom-up basis, choosing and sizing individual positions based on their relative risk/reward profiles as a function of the associated downside risk, volatility, correlation with the existing portfolio and liquidity. At the same time, Solar Capital Partners takes into consideration a variety of factors in managing our portfolio and imposes portfolio-based risk constraints promoting a more diverse portfolio of investments and limiting issuer and industry concentration. Our value-oriented investment philosophy focuses on preserving capital and ensuring that our investments have an appropriate return profile in relation to risk. When market conditions make it difficult for us to invest according to our criteria, we are highly selective in deploying our capital. We do not pursue short-term origination targets. We believe this approach enables us to build an attractive investment portfolio that meets our return and value criteria over the long term.

We believe it is critical to conduct extensive due diligence on investment targets. In evaluating new investments we, through Solar Capital Partners, conduct a rigorous due diligence process that draws upon the investment experience, industry expertise and network of contacts of our senior investment professionals, as well as the other members of our investment team. Among other things, our due diligence is designed to ensure that a prospective portfolio company will be able to meet its debt service obligations.

We have the ability to invest across an issuer s capital structure, which we believe enables us to provide comprehensive financing solutions for our portfolio companies, as well as access the best risk-adjusted opportunities. The overall transaction size and product mix is based upon the needs of the customer, as well as our risk-return hurdles. We also focus on downside protection and preservation of capital throughout the structuring process.

Deep Industry Focus with Substantial Information Flow

We concentrate our investing activities in industries characterized by strong cash flow and in which Solar Capital Partners investment professionals have deep investment experience. During his time with the Apollo entities, Mr. Gross oversaw investments in over 200 companies in 20 industries. As a result of their investment experience, Messrs. Gross and Spohler, together with Solar Capital Partners other senior investment professionals, have long-term relationships with management consultants and management teams in the industries we target, as well as substantial information concerning those industries. Solar Capital Partners investment team also has significant experience in evaluating and making investments in the industries we target. We believe that the in-depth experience of Solar Capital Partners investment team in investing throughout various stages of the economic cycle provides our investment adviser with access to ongoing market insights in addition to a

powerful asset for investment sourcing. See Business Investments.

59

Longer Investment Horizon

Unlike private equity and venture capital funds, we will not be subject to standard periodic capital return requirements. Such requirements typically stipulate that the capital of these funds, together with any capital gains on such invested funds, can only be invested once and must be returned to investors after a pre-agreed time period. We believe that our flexibility to make investments with a long-term view and without the capital return requirements of traditional private investment vehicles provides us with the opportunity to generate favorable returns on invested capital and enables us to be a better long-term partner for our portfolio companies.

Investments

Solar Capital seeks to create a diverse portfolio that includes senior secured loans, mezzanine loans and equity securities by investing approximately \$20 to \$100 million of capital, on average, in the securities of leveraged companies, including middle-market companies. Our portfolio includes both senior secured loans and mezzanine loans. Structurally, mezzanine loans usually rank subordinate in priority of payment to senior debt, such as senior bank debt, and are often unsecured. As such, other creditors may rank senior to us in the event of insolvency. However, mezzanine loans rank senior to common and preferred equity in a borrowers—capital structure. Mezzanine loans may have elements of both debt and equity instruments, offering fixed returns in the form of interest payments associated with senior debt, while providing lenders an opportunity to participate in the capital appreciation of a borrower, if any, through an equity interest. This equity interest may take the form of warrants. Due to its higher risk profile and often less restrictive covenants as compared to senior loans, mezzanine loans generally earn a higher return than senior secured loans. The warrants, if any, associated with mezzanine loans are typically detachable, which allows lenders to receive repayment of their principal on an agreed amortization schedule while retaining their equity interest in the borrower. Mezzanine loans also may include a put feature, which permits the holder to sell its equity interest back to the borrower at a price determined through an agreed formula. We believe that mezzanine loans offer an attractive investment opportunity based upon their historic returns and resilience during economic downturns.

In addition to senior secured loans and mezzanine loans, we may invest a portion of our portfolio in opportunistic investments, which are not our primary focus, but are intended to enhance our returns to our investors. These investments may include direct investments in public companies that are not thinly traded and securities of leveraged companies located in select countries outside of the United States.

Additionally, we may in the future seek to securitize our loans to generate cash for funding new investments. To securitize loans, we may create a wholly owned subsidiary and contribute a pool of loans to the subsidiary. This could include the sale of interests in the subsidiary on a non-recourse basis to purchasers who we would expect to be willing to accept a lower interest rate to invest in investment grade loan pools, and we would retain a portion of the equity in the securitized pool of loans.

Moreover, we may acquire investments in the secondary market and, in analyzing such investments, we will employ the same analytical process as we use for our primary investments.

60

Our principal focus is to provide senior secured loans and mezzanine loans to leveraged companies in a variety of industries. We generally seek to target companies that generate positive cash flows. We generally seek to invest in companies from the broad variety of industries in which our investment adviser has direct expertise. The following is a representative list of the industries in which we may invest.

Aerospace & Defense

Automobile Home, Office Furnishings & Durable Consumer Prds

Banking Hotels, Motels, Inns and Gaming

Beverage, Food & Tobacco Insurance

Buildings & Real Estate Leisure, Amusement, Entertainment

Broadcasting & Entertainment Machinery

Cargo Transport Mining, Steel, Iron & Nonprecious Metals

Chemicals, Plastics & Rubber Oil & Gas

Containers, Packaging & Glass Personal, Food & Misc. Services

Diversified/Conglomerate Manufacturing Personal & Nondurable Consumer Products

Diversified/Conglomerate Service Personal Transportation

Electronics Printing & Publishing

Farming & Agriculture Retail Stores

Finance Telecommunications

Grocery Textiles & Leather

Healthcare, Education & Childcare Utilities

We may invest in other industries if we are presented with attractive opportunities.

Set forth below is a list of our ten largest portfolio company investments as of March 31, 2012, as well as the top ten industries in which we were invested as of March 31, 2012, in each case calculated as a percentage of our total assets as of such date.

Portfolio Company	% of Total Assets
DSW Group, Inc.	13.2%
Midcap Financial Intermediate Holdings, LLC	8.0%
Earthbound Farm	5.4%
Asurion Corporation	5.0%

Rug Doctor L.P.	4.7%
Adams Outdoor Advertising	4.0%
Weetabix Group	4.1%
Isotoner Corporation	3.6%
Ark Real Estate Partners LP	3.4%
Vision Holdings Corp.	3.3%
Industry	% of Total Assets
Beverage, Food & Tobacco	19.4%
Insurance	11.4%
Banking	10.3%
Personal, Food & Misc. Services	8.4%
Farming & Agriculture	5.4%
Healthcare, Education & Childcare	5.2%
Leisure, Amusement, Entertainment	4.8%
Retail Stores	4.3%
Diversified/Conglomerate Service	4.0%
Personal & Nondurable Consumer Products	3.6%

Investment Selection Process

Solar Capital Partners utilizes a value-oriented investment philosophy with a focus on the preservation of capital and a commitment to managing downside exposure.

Portfolio Company Characteristics

We have identified several criteria that we believe are important in identifying and investing in prospective portfolio companies. These criteria provide general guidelines for our investment decisions; however, not all of these criteria will be met by each prospective portfolio company in which we choose to invest.

61

Stable Earnings and Strong Free Cash Flow. We seek to invest in companies who have demonstrated stable earnings through economic cycles. We target companies that can de-lever through consistent generation of cash flows rather than relying solely on growth to service and repay our loans.

Value Orientation. Our investment philosophy places a premium on fundamental analysis from an investor s perspective and has a distinct value orientation. We focus on companies in which we can invest at relatively low multiples of operating cash flow and that are profitable at the time of investment on an operating cash flow basis.

Value of Assets. The prospective value of the assets, if any, that collateralizes the loans in which we invest, is an important factor in our credit analysis. Our analysis emphasizes both tangible assets, such as accounts receivable, inventory, equipment and real estate, and intangible assets, such as intellectual property, customer lists, networks and databases. In some of our transactions the company s fundings may be derived from a borrowing base determined by the value of the company s assets.

Strong Competitive Position in Industry. We seek to invest in target companies that have developed leading market positions within their respective markets and are well positioned to capitalize on growth opportunities. We seek companies that demonstrate significant competitive advantages versus their competitors, which we believe should help to protect their market position and profitability. Typically, we would not invest in start-up companies or companies having speculative business plans.

Diversified Customer and Supplier Base. We seek to acquire businesses that have a diversified customer and supplier base. We believe that companies with a diversified customer and supplier base are generally better able to endure economic downturns, industry consolidation, changing business preferences and other factors that may negatively impact their customers, suppliers and competitors.

Exit Strategy. We predominantly invest in companies which provide multiple alternatives for an eventual exit. We look for opportunities that provide an exit typically within three years of the initial capital commitment.

We seek companies that we believe will provide a steady stream of cash flow to repay our loans and reinvest in their respective businesses. We believe that such internally generated cash flow, leading to the payment of interest on, and the repayment of the principal of, our investments in portfolio companies represents a key means by which we will be able to exit from our investments over time.

In addition, we also seek to invest in companies whose business models and expected future cash flows offer attractive exit possibilities. These companies include candidates for strategic acquisition by other industry participants and companies that may repay our investments through an initial public offering of common stock or another capital market transaction. We underwrite our investments on a held-to-maturity basis, but expensive capital is often repaid prior to stated maturity.

Experienced and Committed Management. We generally require that portfolio companies have an experienced management team. We also require portfolio companies have in place proper incentives to induce management to succeed and to act in concert with our interests as investors, including having significant equity interests.

Strong Sponsorship. We aim to invest alongside other sophisticated investors. We seek to partner with successful financial sponsors who have historically generated high returns. We believe that investing in these sponsors portfolio companies enables us to benefit from their direct involvement and due diligence.

62

The illustration below depicts Solar Capital	s typical target portfolio companies and the targeted position of its investment in a company s	capital
structure.		

(1) Investment size may vary proportionally as the size of the capital base changes.

Solar Capital s investment team works in concert with sponsors to proactively manage investment opportunities by acting as a partner throughout the investment process. We actively focus on the middle-market financial sponsor community, with a particular focus on the upper-end of the middle-market (sponsors with equity funds of \$800 million to \$3 billion). We favor such sponsors because they typically:

buy larger companies with strong business franchises;

invest significant amounts of equity in their portfolio companies;

value flexibility and creativity in structuring their transactions;

possess longer track records over multiple investment funds;

have a deeper management bench;

have better ability to withstand downturns; and

possess the ability to support portfolio companies with additional capital.

We divide our coverage of these sponsors among our more senior investment professionals, who are responsible for day-to-day interaction with financial sponsors. Our coverage approach aims to act proactively, consider all investments in the capital structure, provide quick feedback, deliver on commitments, and be constructive throughout the life cycle of an investment.

Due Diligence

Our private equity approach to credit investing incorporates extensive in-depth due diligence often alongside the private equity sponsor. In conducting due diligence, we use publicly available information as well as information from relationships with former and current management teams, consultants, competitors and

63

nvestment bankers. Our due diligence methodology allows us to screen a high volume of potential investment opportunities on a consistent and
thorough basis and typically can last two to three months.

Our due diligence typically includes:
review of historical and prospective financial information;
research relating to the company s management, industry, markets, products and services and competitors;
on-site visits;
discussions with management, employees, customers or vendors of the potential portfolio company;
review of senior loan documents; and
background investigations.
We also evaluate the private equity sponsor making the investment. Further, due to Solar Capital Partners considerable repeat business with sponsors, we have direct experience with the management teams of many sponsors. A private equity sponsor is typically the controlling shareholder upon completion of an investment and as such is considered critical to the success of the investment. The equity sponsor is evaluated along several key criteria, including:
Investment track record;
Industry experience;
Capacity and willingness to provide additional financial support to the company through additional capital contributions, if necessary; and
Reference checks.
Throughout the diligence process, a deal team is in constant dialogue with the investment team to ensure that any concerns are addressed as early

as possible through the process and that unsuitable investments are filtered out before considerable time has been invested. In total, due to our

thorough diligence process, we only complete under 5% of all opportunities that we review annually.

Upon the completion of due diligence and a decision to proceed with an investment in a company, the investment professionals leading the investment present the investment opportunity to Solar Capital Partners investment committee, which then determines whether to pursue the potential investment. Additional due diligence with respect to any investment may be conducted on our behalf by attorneys and independent accountants prior to the closing of the investment, as well as other outside advisers, as appropriate.

The Investment Committee

All new investments are required to be approved by a consensus of the investment committee of Solar Capital Partners, which is led by Messrs. Gross and Spohler. The members of Solar Capital Partners investment committee receive no compensation from us. Such members may be employees or partners of Solar Capital Partners and may receive compensation or profit distributions from Solar Capital Partners.

Investment Structure

Once we determine that a prospective portfolio company is suitable for investment, we work with the management of that company and its other capital providers, including senior, junior and equity capital providers, to structure an investment. We negotiate among these parties to agree on how our investment is expected to perform relative to the other capital in the portfolio company s capital structure.

We structure our mezzanine investments primarily as unsecured, subordinated loans that provide for relatively high, fixed interest rates that provide us with significant current interest income. These loans typically have interest-only payments in the early years, with amortization of principal, if any, deferred to the later years.

64

In some cases, we may enter into loans that, by their terms, convert into equity or additional debt securities or defer payments of interest for the first few years after our investment. Also, in some cases our mezzanine loans may be collateralized by a subordinated lien on some or all of the assets of the borrower. Typically, our mezzanine loans have maturities of five to ten years.

We also invest in portfolio companies in the form of senior secured loans. These senior secured loans typically provide for principal amortization payments in the first few years of the term of the loan. We generally obtain security interests in the assets of our portfolio companies that serve as collateral in support of the repayment of these loans. This collateral may take the form of first or second priority liens on the assets of a portfolio company.

Typically, our mezzanine and senior secured loans have final maturities of five to ten years. However, we expect that our portfolio companies often may repay these loans early, generally within three years from the date of initial investment. To preserve an acceptable return on investment, we seek to structure these loans with prepayment premiums.

In the case of our mezzanine loan and senior secured loan investments, we tailor the terms of the investment to the facts and circumstances of the transaction and the prospective portfolio company, negotiating a structure that protects our rights and manages our risk while creating incentives for the portfolio company to achieve its business plan and improve its profitability. For example, in addition to seeking a senior position in the capital structure of our portfolio companies, we will seek to limit the downside potential of our investments by:

requiring a total return on our investments (including both interest and potential capital appreciation) that compensates us for credit risk;

incorporating put rights and call protection into the investment structure; and

negotiating covenants in connection with our investments that afford our portfolio companies as much flexibility in managing their businesses as possible, consistent with preservation of our capital. Such restrictions may include affirmative and negative covenants, default penalties, lien protection, change of control provisions and board rights, including either observation or participation rights.

Our investments may include equity features, such as warrants or options to buy a minority interest in the portfolio company. Any warrants we receive with our debt securities generally require only a nominal cost to exercise, and thus, as a portfolio company appreciates in value, we may achieve additional investment return from this equity interest. We may structure the warrants to provide provisions protecting our rights as a minority interest holder, as well as puts, or rights to sell such securities back to the company, upon the occurrence of specified events. In many cases, we also obtain registration rights in connection with these equity securities, which may include demand and piggyback registration rights. In addition, we may from time to time make direct equity investments in portfolio companies.

We seek to hold most of our investments to maturity or repayment, but may sell our investments earlier if we have fundamental credit concerns or if a liquidity event takes place, such as the sale or recapitalization of a portfolio company.

Ongoing Relationships with Portfolio Companies

Monitoring. Solar Capital Partners monitors our portfolio companies on an ongoing basis. Solar Capital Partners monitors the financial trends of each portfolio company to determine if it is meeting its business plan and to assess the appropriate course of action for each company.

Solar Capital Partners has several methods of evaluating and monitoring the performance and fair value of our investments, which include the following:

Assessment of success in adhering to each portfolio company s business plan and compliance with covenants;

65

Periodic and regular contact with portfolio company management and, if appropriate, the financial or strategic sponsor, to discuss financial position, requirements and accomplishments;

Comparisons to other Solar Capital portfolio companies in the industry, if any;

Attendance at and participation in board meetings; and

Review of monthly and quarterly financial statements and financial projections for portfolio companies.

In addition to various risk management and monitoring tools, Solar Capital Partners also uses an investment rating system to characterize and monitor our expected level of returns on each investment in our portfolio.

We use an investment rating scale of 1 to 4. The following is a description of the conditions associated with each investment rating:

Investment

Rating Summary Description

- Involves the least amount of risk in our portfolio, the portfolio company is performing above expectations, and the trends and risk factors are generally favorable (including a potential exit)
- 2 Risk that is similar to the risk at the time of origination, the portfolio company is performing as expected, and the risk factors are neutral to favorable; all new investments are initially assessed a grade of 2
- 3 The portfolio company is performing below expectations, may be out of compliance with debt covenants, and requires procedures for closer monitoring
- 4 The investment is performing well below expectations and is not anticipated to be repaid in full

Solar Capital Partners monitors and, when appropriate, changes the investment ratings assigned to each investment in our portfolio. As of March 31, 2012, the weighted average investment rating on the fair market value of our portfolio was 2.1. In connection with our valuation process, Solar Capital Partners reviews these investment ratings on a quarterly basis.

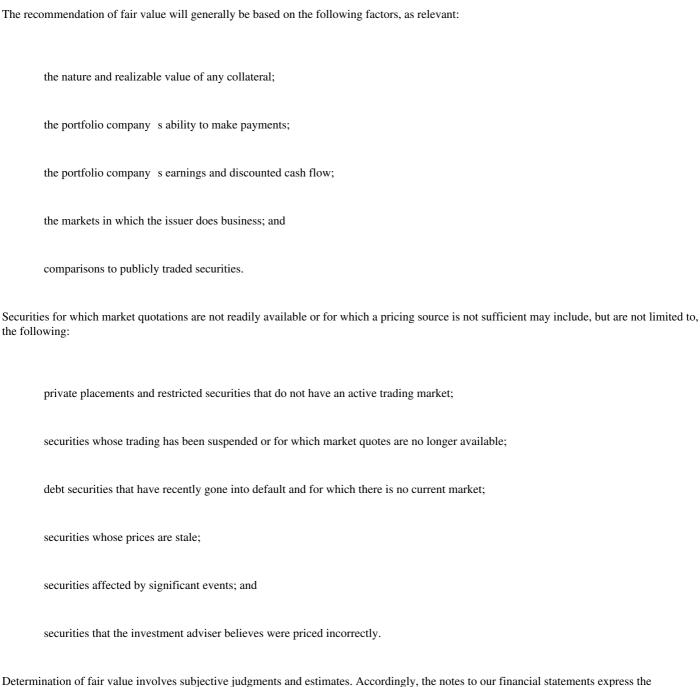
Valuation Procedures

We will conduct the valuation of our assets, pursuant to which our net asset value shall be determined, at all times consistent with GAAP and the 1940 Act. Our valuation procedures are set forth in more detail below:

Securities for which market quotations are readily available on an exchange shall be valued at the closing price on the day of valuation. We may also obtain quotes with respect to certain of our investments from pricing services or brokers or dealers in order to value assets. When doing so, we determine whether the quote obtained is sufficient according to GAAP to determine the fair value of the security. If determined adequate, we use the quote obtained.

Securities for which reliable market quotations are not readily available or for which the pricing source does not provide a valuation or methodology or provides a valuation or methodology that, in the judgment of our investment adviser or board of directors, does not represent fair value, shall each be valued as follows: (i) each portfolio company or investment is initially valued by the investment professionals responsible for the portfolio investment; (ii) preliminary valuation conclusions are documented and discussed with our senior management; (iii) independent third-party valuation firms engaged by, or on behalf of, the board of directors will conduct independent appraisals and review management s preliminary valuations and make their own assessment for all material assets; (iv) the board of directors will discuss valuations and determine the fair value of each investment in our portfolio in good faith based on the input of the investment adviser and, where appropriate, the respective third-party valuation firms.

66



uncertainty with respect to the possible effect of such valuations, and any change in such valuations, on our financial statements.

Competition

Our primary competitors provide financing to middle-market companies and include other BDCs, commercial and investment banks, commercial financing companies and, to the extent they provide an alternative form of financing, private equity funds. Additionally, alternative

investment vehicles, such as hedge funds, frequently invest in middle-market companies. As a result, competition for investment opportunities at middle-market companies can be intense. However, we believe that there has been a reduction in the amount of debt capital available since the downturn in the credit markets, which began in mid-2007, and that this has resulted in a less competitive environment for making new investments. Many of our competitors are substantially larger and have considerably greater financial, technical and marketing resources than we do. For example, some competitors may have a lower cost of funds and access to funding sources that are not available to us. In addition, some of our competitors may have higher risk tolerances or different risk assessments, which could allow them to consider a wider variety of investments and establish more relationships than us. Furthermore, many of our competitors are not subject to the regulatory restrictions that the 1940 Act imposes on us as a BDC. We use the industry information available to Messrs. Gross and Spohler and other senior investment professionals of Solar Capital Partners to assess investment risks and determine appropriate pricing for our investments in portfolio companies. In addition, we believe that the relationships of Messrs. Gross and Spohler and the other investment professionals of our investment adviser enable us to learn about, and compete effectively for, financing opportunities with attractive leveraged companies in the industries in which we seek to invest.

Staffing

We do not currently have any employees. Mr. Gross, our chief executive officer, and Mr. Spohler, our chief operating officer, currently serve as partners of our investment adviser, Solar Capital Partners. Richard Peteka, our chief financial officer, is employed by Solar Capital Management, and performs his functions as chief financial officer under the terms of our Administration Agreement. Guy Talarico, our chief compliance officer, is

67

the chief executive officer of Alaric Compliance Services, LLC, and performs his functions as our chief compliance officer under the terms of an agreement between Solar Capital Management and Alaric Compliance Services, LLC. Solar Capital Management has retained Mr. Talarico and Alaric Compliance Services, LLC pursuant to its obligations under our Administration Agreement.

Our day-to-day investment operations are managed by Solar Capital Partners. Solar Capital Partners investment personnel currently consists of its senior investment professionals, Messrs. Gross, Spohler, Gerson, Henley, Mait and Shaikh, and a team of additional experienced investment professionals. Based upon its needs, Solar Capital Partners may hire additional investment professionals. In addition, we will reimburse Solar Capital Management for the allocable portion of overhead and other expenses incurred by it in performing its obligations under the Administration Agreement, including rent, the fees and expenses associated with performing compliance functions, and the compensation of our chief financial officer and any administrative support staff.

Properties

Our executive offices are located at 500 Park Avenue, New York, New York 10022, and are provided by Solar Capital Management in accordance with the terms of the Administration Agreement. We believe that our office facilities are suitable and adequate for our business as it is contemplated to be conducted.

Legal Proceedings

None of us, our investment adviser or administrator, is currently subject to any material legal proceedings, nor, to our knowledge, is any material legal proceeding threatened against us, or against our investment adviser or administrator. From time to time, we, our investment adviser or administrator, may be a party to certain legal proceedings in the ordinary course of business, including proceedings relating to the enforcement of our rights under contracts with our portfolio companies. While the outcome of these legal proceedings cannot be predicted with certainty, we do not expect that these proceedings will have a material effect upon our financial condition or results of operations.

68

PORTFOLIO COMPANIES

The following table sets forth certain information as of March 31, 2012 for each portfolio company in which we had a debt or equity investment. The general terms of our debt and equity investments are described in Business Investments. Other than these investments, our only formal relationships with our portfolio companies are the managerial assistance we may provide upon request and the board observer or participation rights we may receive in connection with our investment. Other than Ark Real Estate Partners LP, SOCAY Corp., SODAY Corp., and USAW 767, we do not control and are not an affiliate of any of our portfolio companies, each as defined in the 1940 Act. In general, under the 1940 Act, we would control a portfolio company if we owned more than 25% of its voting securities and would be an affiliate of a portfolio company if we owned more than 5% of its voting securities.

Name and Address of		Type of			% of Class		Value
Portfolio Company: AOA Top Tier Holding Co., L.P. (Adams Outdoor Advertising) 2808 Fer Road Atlanta, GA 30339	Industry Diversified/ conglomerate services	Investment Subordinated notes	Interest (1) 18.00%	Maturity 12/8/2015	Held	(in the	ousands) 42,500
Airvana Network Solutions Inc. 19 Alpha Road Chelmsford, MA 01824	Telecommunications	Senior secured loan	10.00% (L+800/Q)	3/25/2015			7,133(4)
Ark Real Estate Partners LP LP 505 Park Ave., 21st Floor New York, NY 10022	Real estate	Partnership Interest			24.80%	,	36,540
Asurion Corporation	Insurance	Senior secured loan Subordinated	9.00% (L+650/Q or M)	5/24/2019 3/2/2019			40,600(4)
648 Grassmere Park, Suite 300 Nashville, TN 37211		notes	9.50% (L+150/Q)				12,189(2)
AviatorCap SII, LLC I 18851 Northeast 29th Avenue, Suite 518 Aventure, FL 33180	Aerospace & defense	Senior secured loan	12.00%	12/31/2014			3,569
AviatorCap SII, LLC II 18851 Northeast 29th Avenue, Suite 518 Aventure, FL 33180	Aerospace & defense	Senior secured loan	11.00%	12/31/2014			5,394
AviatorCap SII, LLC III 18851 Northeast 29th Avenue, Suite 518 Aventure, FL 33180	Aerospace & defense	Senior secured loan	13.00%	12/31/2014			7,601
CIBT Solutions 1650 Tysons Blvd Suite 1350 McLean, VA 22102	Leisure, amusement, entertainment	Subordinated notes	13.50%	6/15/2018			35,838
Crosman Corporation	Leisure, amusement, entertainment	Subordinated notes	13.00%	10/15/2016			14,913(2)

Edgar Filing: Solar Capital Ltd. - Form 497

7629 Route 5 & 20 East Bloomfield, NY 14443			(11.00% Cash/2.00% PIK)		
Direct Buy Inc.	Home, Office Furnishing, &	Senior secured	12.00%	2/1/2017	4,375
18851 Northeast 29th Avenue, Suite 518 Merrillville, IN 46410	Durable Consumer products				
DSW Group, Inc. (DS Waters)	Beverage, Food & Tobacco	Subordinated notes Senior secured	15.00% (PIK)	4/24/2012 2/28/2018	110,372(2)
4170 Tanners Creek Drive Flowery Branch, GA 30542		loan	15% (11% Cash & 4% PIK)		29,691(2)
Earthbound Farm	Farming & Agriculture	Subordinated notes	14.25%	6/21/2017	57,474
1721 San Juan Highway San Juan Bautista, CA 95045					

Table of Contents						
Name and Address of					% of	
Portfolio Company:	Industry	Type of Investment	Interest (1)	Maturity	Class Held	Fair Value (in thousands)
Fulton Holding Corp	Retail stores	Senior secured loan	13.57%	5/28/2016		\$ 35,000
299 Park Avenue, 20th Floor New York, NY 10171						
Good Sam Enterprise, LLC	Insurance	Senior secured loan	11.50%	12/1/2016		7,210
2575 Vista Del Mar Venture, CA 93001						
Grakon, LLC	Machinery	Senior secured loan Subordinated	12.00%	12/31/2015 12/31/2015	2.48%	9,429 1,627(2)
1911 S. 218th St. P.O. Box 98984 Seattle, WA 98198		notes Subordinated notes Common	14.00% (PIK)	12/31/2015		9,343(2)
		Stock Warrants	12.00% (PIK)			
Granite Global Solutions	Insurance	Subordinated notes	13.50%	5/31/2016		29,092(2)(5)(7)
Corp.			(12.00% Cash/1.50% PIK)			
113 King Street East, 3rd Floor Toronto, Ontario M5C1G6 Canada						
Great American Group Inc.	Personal, food & misc. services	Common stock			2.54%	92(7)
21860 Burbank Blvd. Suite 300 South Woodland Hills, CA 91367						
Grocery Outlet Inc.	Grocery	Senior secured loan	10.50%	12/15/2017		33,432(4)
2000 Fifth Street Berkeley, CA 94710			(L+900/Q)			
Interactive Health Solutions,	Healthcare, education &	Senior secured loan	11.50%	10/4/2016		20,013(4)(6)
Inc.	childcare		(L+950/Q)			
3800 North Wilke Road, Suite 155 Arlington Heights, IL 6004						
Isotoner Corporation	Personal & nondurable	Senior secured loan	10.75%	1/8/2018		38,610(4)
9655 International Blvd. Cincinnati, OH 45246	consumer products		(L+925/Q)			
Midcap Financial	Banking	Subordinated notes	14.25%	7/9/2015 7/9/2015		75,000(7)
Intermediate Holdings, LLC.			13.00%			10,000(7)(8)
7735 Old Georgetown Road Suite 400 Bethesda, Maryland 20814						
MYI Acquiror Corporation	Insurance	Senior secured loan	13.00%	3/13/2017		31,578(2)(3)(7)
5555 Triangle Parkway Suite 200 Norcross GA 30092			(12.00% Cash/1.00% PIK)			

Nuveen Investments, Inc.	Finance	Common stock			1.08%	10,459
333 W. Wacker Dr. Chicago, IL 60606						
NXP Semiconductors N.V.	Electronics	Common stock			<1%	8,256(7)
Netherlands B.V. High Tech Campus 60 AG Eindhoven 5656 The Netherlands						
ProSieben Sat.1 Media AG.	Broadcasting & entertainment	Subordinated notes	8.83%	3/6/2017		15,543(2)(7)
Medienallee 7 85774 Unterfoöhring Germany			(E+350/S Cash/3.50% PIK)			
Richelieu Foods, Inc.	Beverage, food & tobacco	Subordinated notes	13.75%	5/18/2016		21,786(2)
15 Pacella Park Drive Suite 210 Randolph, MA 02368			(12.00% Cash/1.75% PIK)			

70

Table of Contents						
Name and Address of					% of Class	Fair Value
Portfolio Company:	Industry	Type of Investment	Interest (1)	Maturity	Held	(in thousands)
Rug Doctor L.P.	Personal, food & misc. services	Subordinated notes	15.50% to 20.00%	10/31/2014		\$ 49,240(2)(9)
4701 Old Shepard Place Plano, TX 75093	mise. services					
Seven Media Group Pty Limited	Broadcasting & entertainment	Common stock			<1%	1,772(7)
38-42 Pirrama Road Pyrmont, New South Wales 2009 Australia						
SOCAY Corp.	Aerospace & defense	Preferred/Common stock	8.59% (PIK)		100%	13,075(2)(7)
500 Park Avenue New York, NY 10022						
SODAY Corp.	Aerospace & defense	Preferred/Common stock	8.43% (PIK)		100%	2,011(2)
500 Park Avenue						
New York, NY 10022						
Southern Auto Finance Company	Banking	Senior secured loan	13.50%	10/19/2017		24,625(7)
6700 North Andrews Avenue Suite 500						
Fort Lauderdale, FL 33309						
Spencer Spirit Holdings, Inc.	Retail stores	Senior secured loan	11.00%	5/1/2017		10,300
6826 Black Horse Pike Egg Harbor Township, NJ 08234						
Transplace Texas, LP	Cargo transport	Senior secured loan	11.00% (L+900/Q)	4/12/2017		19,700(4)
3010 Gaylord Parkaway, Suite 200						
Suite 200 Frisco, TX 75034						
USAW 767	Aerospace & defense	Senior secured loan	14.50%	12/31/2012		4,381
18851 Northeast 29th Avenue, Suite 518 Aventure, FL 33180						
ViaWest, Inc.	Personal, food & misc. services	Senior secured loan	13.50% (12.00% Cash/1.50% PIK)	5/20/2016		39,981(2)
1200 Seventeenth St. Suite 1150 Denver, CO 80202			,			
Vision Holding Corp.	Healthcare,	Senior secured loan	12.00% (L+1,000/M)	11/23/2016		35,300(4)
296 Grayson Highway Lawrenceville, GA 30046	education & childcare					
Weetabix Group	Beverage, food & tobacco	Subordinated notes Subordinated notes	9.13% (L+950/S/PIK) 10.03% (L(UK)+900/S/	9/14/2016 5/3/2017		14,638(2)(7)
			PIK)			28,786(2)(7)

Burton Latimer Kettering Northants NN 15 5JR United Kingdom					
Wyle Laboratories	Aerospace & defense	Preferred stock	8.00%	7/17/2015	47
1960 East Grand Ave. El Segundo, CA 90245-5023					
Total					\$ 1.008.515

- (1) All interest is payable in cash unless otherwise indicated. A majority of the variable rate debt investments bear interest at a rate that may be determined by reference to LIBOR or EURIBOR, and which reset daily, quarterly (Q), monthly (M), or semi-annually (S). For each debt investment we have provided the current interest rate in effect as of March 31, 2012.
- (2) All or a portion of interest may be deferred through a payment-in-kind interest option.
- (3) Includes an unfunded par commitment of \$6.0 million.
- (4) Pays on a variable rate, subject to a base rate floor.
- (5) Includes an unfunded par commitment of \$12.2 million.
- (6) Includes an unfunded par commitment of \$1.3 million.
- (7) Denotes an investment that we believe does not meet the requirements to be considered a qualifying asset under Section 55(a) of the 1940 Act. Under the 1940 Act, we may not acquire any asset other than assets of the type listed in Section 55(a) of the 1940 Act, which are referred to as qualifying assets, unless, at the time the acquisition is made, qualifying assets represent at least 70% of our total assets.

71

Table of Contents

- (8) Unfunded par commitment of \$10.0 million.
- (9) Includes PIK payable on \$12,586 of par at 4.50% PIK, \$14,572 of par at 5.25% PIK, \$15,090 of par at 8.00% PIK, and \$9,583 of par at 3.50% PIK.

Set forth below is a brief description of each portfolio company in which we have made an investment that represents greater than 5% of our total assets as of March 31, 2012.

DS Waters

DS Waters produces and distributes bottled water products in the U.S. DS Waters commands a leading market presence in the HOD (home and office delivery) space, particularly in the 3 gallon, 5 gallon and ½ liter bottled water segments. Water is bottled at DS Waters manufacturing facilities and then delivered by its fleet of delivery trucks to homes and offices across the country. DS Waters operates in most major markets in the U.S. based on population, and the company maintains a significant market share position in most of the markets in which it operates.

Earthbound Farm

Earthbound is a provider of organic value-added produce in the United States, with a market share in the organic packaged salad category. This company sells organic packaged salads, fruits and vegetables under the Earthbound Farm brand name and also sells under private label to select customers. Earthbound s customer base includes retail grocers, natural food retailers, club stores, mass merchants, and food service distributors.

Midcap Financial Intermediate Holdings, LLC

Midcap Financial is a commercial finance firm that focuses exclusively on providing debt solutions to middle market health care companies. Midcap Financial provides a broad array of products intended to finance the growth and manage the working capital of companies spanning the breadth of the healthcare industry.

72

MANAGEMENT

Our board of directors oversees our management. The board of directors currently consists of five members, three of whom are not interested persons of Solar Capital Ltd. as defined in Section 2(a)(19) of the 1940 Act. We refer to these individuals as our independent directors. Our board of directors elects our officers, who serve at the discretion of the board of directors. The responsibilities of each director will include, among other things, the oversight of our investment activity, the quarterly valuation of our assets, and oversight of our financing arrangements. The board of directors has also established an audit committee and a nominating and corporate governance committee and may establish additional committees in the future.

Board of Directors and Executive Officers

Directors

Information regarding the board of directors is as follows:

Name Interested Director	Age	Position	Director Since	Expiration of Term
Michael S. Gross	50	Chief Executive Officer, President and		
		Chairman of the Board of Directors	2007	2015
Bruce Spohler	51	Chief Operating Officer and Director	2009	2014
Independent Directors				
Steven Hochberg	50	Director	2007	2014
David S. Wachter	48	Director	2007	2013
Leonard A. Potter	50	Director	2009	2015

The address for each of our directors is 500 Park Avenue, New York, New York 10022.

Executive Officers Who Are Not Directors

Name	Age	Position
Richard L. Peteka	51	Chief Financial Officer, Treasurer and Secretary
Guy Talarico	56	Chief Compliance Officer

The address for each of our executive officers is 500 Park Avenue, New York, New York 10022.

Biographical Information

Directors

Our directors have been divided into two groups interested directors and independent directors. An interested director is an interested person as defined in Section 2(a)(19) of the 1940 Act. As described below under Committees of the Board of Directors Nominating and Corporate Governance Committee, the board of directors has identified certain desired attributes for director nominees. Each of our directors has demonstrated high character and integrity, superior credentials and recognition in his respective field and the relevant expertise and experience upon which to be able to offer advice and guidance to our management. Each of our directors also has sufficient time available to devote to the affairs of Solar Capital, is able to work with the other members of the board of directors and contribute to the success of Solar Capital and can represent the long-term interests of Solar Capital s stockholders as a whole. Our directors have been selected such that the board of directors represents a range of backgrounds and experience. Set forth below is biographical information of each director, including a discussion of such director s particular experience, qualifications, attributes or skills that lead us to

73

conclude, as of the date of this prospectus, that such individual should serve as a director of Solar Capital, in light of Solar Capital s business and structure.

Interested Directors

Michael S. Gross was the managing member, the chairman of the board of directors and the chief executive officer of Solar Capital LLC since its inception in February 2007, and has been the chairman of the board of directors since December 2007, and chief executive officer and president since November 2007, of Solar Capital Ltd. Mr. Gross also currently serves as the managing member of our investment adviser, Solar Capital Partners. In addition, Mr. Gross has served as chairman of the board of directors, chief executive officer and president of Solar Senior Capital Ltd., a BDC managed by Solar Capital Partners, since its inception in December 2010. From July 2006 through approximately the first quarter of 2009, Mr. Gross was a partner in Magnetar Capital Partners, LP. Between February 2004 and February 2006, Mr. Gross was the president and chief executive officer of Apollo Investment Corporation, a publicly traded BDC that he founded and on whose board of directors and investment committee he served as chairman from February 2004 to July 2006, and was the managing partner of Apollo Investment Management, L.P., the investment adviser to Apollo Investment Corporation. Apollo Investment Corporation invests primarily in middle-market companies in the form of senior secured and mezzanine loans as well as by making direct equity investments in such companies. Under his management, Apollo Investment Corporation raised approximately \$930 million in gross proceeds in an initial public offering in April 2004 and invested approximately \$2.3 billion in over 65 companies in conjunction with 50 different private equity sponsors. From 1990 to February 2006, Mr. Gross was a senior partner at Apollo Management, L.P., a leading private equity firm which he founded in 1990 with five other persons. Since its inception, Apollo Management, L.P. has invested more than \$13 billion in over 150 companies in the United States and Western Europe, During his tenure at Apollo Management, L.P., Mr. Gross was a member of an investment committee that was responsible for overseeing such investments. In addition, from 2003 to February 2006, Mr. Gross was the managing partner of Apollo Distressed Investment Fund, an investment fund he founded to invest principally in non-control oriented distressed debt and other investment securities of leveraged companies. Prior to his time at Apollo Management, L.P., Mr. Gross was employed by Drexel Burnham Lambert Incorporated. From June 2006 to August 2008, Mr. Gross served as the chief executive officer, chairman of the board of directors and secretary of Marathon Acquisition Corp., a publicly traded special purpose acquisition company. Mr. Gross currently serves on the boards of directors of Saks, Inc., Global Ship Lease Inc. and Jarden Corporation. From January 1999 to June 2008, Mr. Gross served on the board of directors of United Rentals, Inc., and in the past has served on the boards of directors, including in certain cases, in the capacity as a lead director, of more than 20 public and private companies. He is a founding member, and serves on the executive committee, of the Youth Renewal Fund, is the chairman of the board of Mt. Sinai Children s Center Foundation, and serves on the Board of Trustees of The Trinity School and the Board of Directors of New York Road Runners. Mr. Gross holds a B.B.A. in accounting from the University of Michigan and an M.M. from the J.L. Kellogg Graduate School of Management at Northwestern University. Mr. Gross intimate knowledge of the business and operations of Solar Capital Partners, extensive familiarity with the financial industry and the investment management process in particular, and experience as a director of other public and private companies not only gives the board of directors valuable insight but also positions him well to continue to serve as the chairman of our board of directors.

Bruce Spohler was a senior vice president of Solar Capital LLC from its inception in February 2007, and has been a director since September 2009, and the chief operating officer since December 2007, of Solar Capital Ltd. Mr. Spohler also currently serves as a partner of our investment adviser, Solar Capital Partners. In addition, Mr. Spohler has served as chief operating officer and a member of the board of directors of Solar Senior Capital Ltd., a BDC managed by Solar Capital Partners, since its inception in December 2010. Previously, Mr. Spohler was a managing director and a former co-head of U.S. Leveraged Finance for CIBC World Markets. He held numerous senior roles at CIBC World Markets, including serving on the U.S. Management Committee, Global Executive Committee and the Deals Committee, which approves all of CIBC World Markets

U.S. corporate finance debt capital decisions. During his tenure, he was responsible for senior loan, high yield and mezzanine

74

origination and execution, as well as CIBC World Markets below investment grade loan portfolio in the U.S. As a co-head of U.S. Leveraged Finance, he oversaw over 300 capital raising and merger and acquisition transactions, comprising over \$40 billion in market capitalization. He joined CIBC World Markets in 1995 when it acquired The Argosy Group, of which Mr. Spohler was a founding member and managing director. Founded in 1990, The Argosy Group was a middle-market financing business, in which Mr. Spohler and other principals of The Argosy Group raised third party capital as well as invested alongside their financial sponsor clients. Prior to The Argosy Group, Mr. Spohler was employed by Drexel Burnham Lambert Incorporated. Mr. Spohler earned a B.S. from Syracuse University and an M.M. from the J.L. Kellogg Graduate School of Management at Northwestern University. Mr. Spohler s depth of experience in managerial positions in investment management, leveraged finance and financial services, as well as his intimate knowledge of Solar Capital s business and operations, gives the board of directors valuable industry-specific knowledge and expertise on these and other matters.

Independent Directors

Steven Hochberg was a director of Solar Capital LLC from its inception in February 2007, and has been a director of Solar Capital Ltd. since November 2007. Mr. Hochberg is the founder of Ascent Biomedical Ventures, a New York based venture investor in biomedical technology companies including medical devices and drugs. Since 1992, Mr. Hochberg has also been an active founder of early-stage medical technology companies, including Biomerix Corporation, Eminent Research Systems Inc., Clinsights, Inc., Med-E-Systems/AHT Corporation, and Physicians Online. Mr. Hochberg is the chairman of the board of directors of Biomerix Corporation, Crosstrees Medical, Inc. and Ouroboros, Inc., and serves on the board of directors of Synecor, LLC and SpineView, Inc. Previously, Mr. Hochberg was an investment banker with Alex. Brown & Sons and a strategy consultant with Bain & Company in the technology and healthcare areas. Currently, Mr. Hochberg is a member of the Board of Trustees and Vice Chairman of Continuum Health Partners, one of the largest non-profit hospital systems in New York City. Mr. Hochberg is also a member of the Board of Governors of the New York Academy of Sciences. In addition, Mr. Hochberg presently serves as a member of the board of directors of Solar Senior Capital Ltd., a BDC managed by Solar Capital Partners. Mr. Hochberg holds a B.B.A. from the University of Michigan and an M.B.A. from Harvard Business School. Mr. Hochberg s varied experience in investing in medical technology companies provides the board of directors with particular knowledge of this field, and his role as chairman of other companies board of directors brings the perspective of a knowledgeable corporate leader.

Leonard A. Potter has been a director of Solar Capital Ltd. since September 2009. Mr. Potter has served as the President of Wildcat Capital Management, LLC, a private family investment office, since September 2011. From August 2009 through August 2011, Mr. Potter served as the Chief Investment Officer of Salt Creek Hospitality, a private acquirer and owner of hospitality related assets. From December 2002 through July 2009, Mr. Potter was a Managing Director Soros Private Equity at Soros Fund Management LLC (SFM) where, from May 2005 through July 2009, Mr. Potter served as co-head of the Private Equity group and a member of the Private Equity Investment Committee. From September 1998 until joining SFM in 2002, Mr. Potter was a Managing Director of Alpine Consolidated LLC, a private merchant bank, and from April 1996 through September 1998, Mr. Potter founded and served as a Managing Director of Capstone Partners LLC, a private merchant bank. Prior to founding Capstone Partners, Mr. Potter was an attorney specializing in mergers, acquisitions and corporate finance at Morgan, Lewis & Bockius and Willkie Farr & Gallagher. Mr. Potter is currently a member of the board of directors of GSV Capital Corp., a publicly-traded BDC, Crumbs Bake Shop Inc., a neighborhood bakery and a retailer of cup cakes, and Solar Senior Capital Ltd., a BDC managed by Solar Capital Partners; and has previously served as a board member of several public companies and currently serves on the boards of several private companies. Mr. Potter has a B.A. from Brandeis University and a J.D. from the Fordham University School of Law. Mr. Potter s experience practicing as a corporate lawyer provides valuable insight to the board of directors on regulatory and risk management issues. In addition, his tenure in private equity investments and service as a director of both public and private companies provide industry-specific knowledge and expertise to the board of directors.

75

David S. Wachter was a director of Solar Capital LLC from its inception in February 2007, and has been a director of Solar Capital Ltd. since November 2007. Mr. Wachter has been a founding partner, managing director and president of W Capital Partners since 2001. W Capital Partners is a private equity fund manager that acquires direct private equity portfolios in the secondary market. W Capital Partners manages over \$1 billion of capital and is a leading participant in providing private equity firms, financial institutions and corporations with a liquidity alternative for their private equity investments. Prior to founding W Capital Partners, Mr. Wachter was a managing director at Jefferies & Co. from 1999 to 2001, a founding partner and managing director at C.E. Unterberg, Towbin from 1990 to 1999 and an investment banker at Lehman Brothers from 1986 to 1990. In addition, Mr. Wachter presently serves as a member of the board of directors of Solar Senior Capital Ltd., a BDC managed by Solar Capital Partners. Mr. Wachter has a B.S. in Engineering, with a major in Computer Science and Applied Mathematics, from Tufts University and an M.B.A. from New York University Graduate School of Business. Mr. Wachter s extensive knowledge of private equity and investment banking provides the board of directors with the valuable insight of an experienced financial manager.

Executive Officers Who Are Not Directors

Richard L. Peteka has been the chief financial officer, treasurer and secretary of Solar Capital Ltd. since May 2012. In addition, Mr. Peteka has served as chief financial officer, treasurer and secretary of Solar Senior Capital Ltd., a BDC managed by Solar Capital Partners, since May 2012. Mr. Peteka joined Solar Capital from Apollo Investment Corporation, a publicly-traded BDC, where he served from 2004 to 2012 as the Chief Financial Officer and Treasurer. Prior to that, Mr. Peteka was Chief Financial Officer and Treasurer of various closed-end and open-end registered investment companies for Citigroup Asset Management. He joined Citigroup Asset Management as a Director in July 1999. Mr. Peteka holds a B.S. in Finance from The College at Old Westbury and an MBA in International Finance from St. John s University.

Guy Talarico has been the chief compliance officer of Solar Capital Ltd. since July 2008. In addition, Mr. Talarico has served as chief compliance officer of Solar Senior Capital Ltd., a BDC managed by Solar Capital Partners, since its inception in December 2010. Mr. Talarico founded and has served as chief executive officer of Alaric Compliance Services, LLC, (successor to EOS Compliance Services LLC) since June 2004. Mr. Talarico currently serves as chief compliance officer for a number of funds and investment advisers, including Keeley Funds Inc., The FBR Funds and PennantPark Investment Corporation. Prior to founding EOS Compliance Services LLC, Mr. Talarico served as the Senior Director of the Institutional Custody Division at Investors Bank & Trust Company from 2001 to 2004. Immediately prior to that, Mr. Talarico worked at JPMorgan Chase Bank where he was a Division Executive for Commercial Investment and Retirement Services in its Investment Services Group from 1995 to 2001. Mr. Talarico holds a B.S. ChE from Lehigh University, an M.B.A. from Fairleigh Dickinson University and a J.D. from New York Law School.

Director Independence

In accordance with rules of the NASDAQ Stock Market, our board of directors annually determines each director s independence. We do not consider a director independent unless the board of directors has determined that he has no material relationship with us. We monitor the relationships of our directors and officers through a questionnaire each director completes no less frequently than annually and updates periodically as information provided in the most recent questionnaire changes.

Our governance guidelines require any director who has previously been determined to be independent to inform the Chairman of the board of directors, the Chairman of the Nominating and Corporate Governance committee and our secretary of any change in circumstance that may cause his or her status as an independent director to change. The board of directors limits membership on the audit committee and the nominating and corporate governance committee to independent directors.

In order to evaluate the materiality of any such relationship, the board of directors uses the definition of director independence set forth in the rules promulgated by the NASDAQ Stock Market. Rule 5605(a)(2)

76

provides that a director of a BDC shall be considered to be independent if he or she is not an interested person of such BDC, as defined in Section 2(a)(19) of the 1940 Act.

The board of directors has determined that each of the directors is independent and has no relationship with us, except as a director and stockholder, with the exception of Michael S. Gross, as a result of his positions as the chief executive officer and president of Solar Capital and the managing member of Solar Capital Partners, Solar Capital s investment adviser, and Bruce Spohler, as a result of his position as chief operating officer of Solar Capital and a partner of Solar Capital Partners.

Board Leadership Structure

Our board of directors monitors and performs an oversight role with respect to the business and affairs of Solar Capital, including with respect to investment practices and performance, compliance with regulatory requirements and the services, expenses and performance of service providers to Solar Capital. Among other things, our board of directors approves the appointment of our investment adviser and officers, reviews and monitors the services and activities performed by our investment adviser and executive officers and approves the engagement, and reviews the performance of, our independent public accounting firm.

Under Solar Capital s bylaws, our board of directors may designate a chairman to preside over the meetings of the board of directors and meetings of the stockholders and to perform such other duties as may be assigned to him by the board. We do not have a fixed policy as to whether the chairman of the board should be an independent director and believe that we should maintain the flexibility to select the chairman and reorganize the leadership structure, from time to time, based on the criteria that is in the best interests of Solar Capital and its stockholders at such times.

Presently, Mr. Gross serves as the chairman of our board of directors. Mr. Gross is an interested person of Solar Capital as defined in Section 2(a)(19) of the 1940 Act because he is the president and chief executive officer of Solar Capital, serves on the investment committee of our investment adviser and is the managing member of our investment adviser. We believe that Mr. Gross history with Solar Capital, familiarity with its investment platform, and extensive knowledge of the financial services industry and the investment valuation process in particular qualify him to serve as the chairman of our board of directors. We believe that Solar Capital is best served through this existing leadership structure, as Mr. Gross relationship with Solar Capital s investment adviser provides an effective bridge and encourages an open dialogue between management and the board of directors, ensuring that both groups act with a common purpose.

Our board of directors does not currently have a designated lead independent director. We are aware of the potential conflicts that may arise when a non-independent director is chairman of the board, but believe these potential conflicts are offset by our strong corporate governance policies. Our corporate governance policies include regular meetings of the independent directors in executive session without the presence of interested directors and management, the establishment of audit and nominating and corporate governance committees comprised solely of independent directors and the appointment of a chief compliance officer, with whom the independent directors meet regularly without the presence of interested directors and other members of management, for administering our compliance policies and procedures.

We recognize that different board leadership structures are appropriate for companies in different situations. We re-examine our corporate governance policies on an ongoing basis to ensure that they continue to meet Solar Capital s needs.

Board s Role In Risk Oversight

Our board of directors performs its risk oversight function primarily through (a) its two standing committees, which report to the entire board of directors and are comprised solely of independent directors, and (b) active monitoring of our chief compliance officer and our compliance policies and procedures.

77

As described below in more detail under Committees of the Board of Directors, the audit committee and the nominating and corporate governance committee assist the board of directors in fulfilling its risk oversight responsibilities. The audit committee s risk oversight responsibilities include overseeing Solar Capital s accounting and financial reporting processes, Solar Capital s systems of internal controls regarding finance and accounting, and audits of Solar Capital s financial statements. The nominating and corporate governance committee s risk oversight responsibilities include selecting, researching and nominating directors for election by our stockholders, developing and recommending to the board a set of corporate governance principles and overseeing the evaluation of the board and our management.

Our board of directors also performs its risk oversight responsibilities with the assistance of the chief compliance officer. The board of directors annually reviews a written report from the chief compliance officer discussing the adequacy and effectiveness of the compliance policies and procedures of Solar Capital and its service providers. The chief compliance officer s annual report addresses at a minimum (a) the operation of the compliance policies and procedures of Solar Capital and its service providers since the last report; (b) any material changes to such policies and procedures since the last report; (c) any recommendations for material changes to such policies and procedures as a result of the chief compliance officer s annual review; and (d) any compliance matter that has occurred since the date of the last report about which the board of directors would reasonably need to know to oversee our compliance activities and risks. In addition, the chief compliance officer meets separately in executive session with the independent directors at least once each year.

We believe that our board s role in risk oversight is effective, and appropriate given the extensive regulation to which we are already subject as a BDC. As a BDC, we are required to comply with certain regulatory requirements that control the levels of risk in our business and operations. For example, our ability to incur indebtedness is limited such that our asset coverage must equal at least 200% immediately after each time we incur indebtedness, we generally have to invest at least 70% of our total assets in qualifying assets and we are not generally permitted to invest in any portfolio company in which one of our affiliates currently has an investment.

We recognize that different board roles in risk oversight are appropriate for companies in different situations. We re-examine the manners in which the board administers its oversight function on an ongoing basis to ensure that they continue to meet Solar Capital s needs.

Committees of the Board of Directors

An audit committee and a nominating and corporate governance committee have been established by our board of directors. During 2011, our board of directors held six board meetings and four audit committee meetings. All directors attended at least 75% of the aggregate number of meetings of the board of directors and of the respective committees on which they serve. We require each director to make a diligent effort to attend all board and committee meetings as well as each annual meeting of our stockholders.

Audit Committee

The audit committee operates pursuant to a charter approved by our board of directors, a copy of which is available on our website at http://www.solarcapltd.com. The charter sets forth the responsibilities of the audit committee. The audit committee is responsibilities include selecting the independent registered public accounting firm for Solar Capital, reviewing with such independent registered public accounting firm the planning, scope and results of their audit of Solar Capital is financial statements, pre-approving the fees for services performed, reviewing with the independent registered public accounting firm the adequacy of internal control systems, reviewing Solar Capital is annual financial statements and periodic filings and receiving Solar Capital is audit reports and financial statements. The audit committee also establishes guidelines and makes recommendations to our board of directors regarding the valuation of our investments. The audit committee is responsible for aiding our board of directors in determining the fair value of debt and equity securities that are not publicly traded or for which current

market values are not readily available. The board of directors and audit committee utilize the

78

services of nationally recognized third-party valuation firms to help determine the fair value of these securities. The audit committee is currently composed of Messrs. Hochberg, Wachter and Potter, all of whom are considered independent under the rules of the NASDAQ Stock Market and are not interested persons of Solar Capital as that term is defined in Section 2(a)(19) of the 1940 Act. Mr. Hochberg serves as chairman of the audit committee. Our board of directors has determined that Mr. Hochberg is an audit committee financial expert as that term is defined under Item 407 of Regulation S-K, as promulgated under the Exchange Act. Mr. Hochberg meets the current independence and experience requirements of Rule 10A-3 of the Exchange Act.

Nominating and Corporate Governance Committee

The nominating and corporate governance committee operates pursuant to a charter approved by our board of directors, a copy of which is available on our website at http://www.solarcapltd.com. The members of the nominating and corporate governance committee are Messrs. Hochberg, Wachter and Potter, all of whom are considered independent under the rules of the NASDAQ Stock Market and are not interested persons of Solar Capital as that term is defined in Section 2(a)(19) of the 1940 Act. Mr. Wachter serves as chairman of the nominating and corporate governance committee. The nominating and corporate governance committee is responsible for selecting, researching and nominating directors for election by our stockholders, selecting nominees to fill vacancies on the board of directors or a committee thereof, developing and recommending to the board of directors a set of corporate governance principles and overseeing the evaluation of the board of directors and our management. The nominating and corporate governance committee currently does not consider nominees recommended by our stockholders.

The nominating and corporate governance committee seeks candidates who possess the background, skills and expertise to make a significant contribution to the board of directors, Solar Capital and its stockholders. In considering possible candidates for election as a director, the nominating and corporate governance committee takes into account, in addition to such other factors as it deems relevant, the desirability of selecting directors who:

are of high character and integrity;

are accomplished in their respective fields, with superior credentials and recognition;

have relevant expertise and experience upon which to be able to offer advice and guidance to management;

have sufficient time available to devote to the affairs of Solar Capital;

are able to work with the other members of the board of directors and contribute to the success of Solar Capital;

can represent the long-term interests of Solar Capital s stockholders as a whole; and

are selected such that the board of directors represents a range of backgrounds and experience.

The nominating and corporate governance committee has not adopted a formal policy with regard to the consideration of diversity in identifying director nominees. In determining whether to recommend a director nominee, the nominating and corporate governance committee considers and discusses diversity, among other factors, with a view toward the needs of the board of directors as a whole. The nominating and corporate

governance committee generally conceptualizes diversity expansively to include, without limitation, concepts such as race, gender, national origin, differences of viewpoint, professional experience, education, skill and other qualities that contribute to the board of directors, when identifying and recommending director nominees. The nominating and corporate governance committee believes that the inclusion of diversity as one of many factors considered in selecting director nominees is consistent with the nominating and corporate governance committee s goal of creating a board of directors that best serves the needs of Solar Capital and the interest of its shareholders.

Compensation Committee

Solar Capital does not have a compensation committee because our executive officers do not receive any direct compensation from Solar Capital.

Compensation of Directors

The following table sets forth compensation of Solar Capital s directors, for the year ended December 31, 2011.

Fees Earned					
Name	Paid i	or in Cash(1)	Stock Awards(2)	All Other Compensation	Total
Interested Directors				•	
Michel S. Gross					
Bruce Spohler					
Independent Directors					
Steven Hochberg	\$	122,000			\$ 122,000
David S. Wachter	\$	115,500			\$ 115,500
Leonard A. Potter	\$	114,500			\$ 114,500

- (1) For a discussion of the independent directors compensation, see below.
- (2) We do not maintain a stock or option plan, non-equity incentive plan or pension plan for our directors. However, our independent directors have the option to receive all or a portion of the directors fees to which they would otherwise be entitled in the form of shares of our common stock issued at a price per share equal to the greater of our then-current net asset value per share or the market price at the time of payment. No shares were issued to any of our independent directors in lieu of cash during 2011.

Our independent directors annual fee is \$100,000. The independent directors also receive \$2,500 (\$1,500 if participate telephonically) plus reimbursement of reasonable out-of-pocket expenses incurred in connection with attending each board meeting and \$1,000 plus reimbursement of reasonable out-of-pocket expenses incurred in connection with each committee meeting attended. In addition, the chairman of the audit committee receives an annual fee of \$7,500 and the chairman of the nominating and corporate governance committee receives an annual fee of \$2,500. Further, we purchase directors and officers liability insurance on behalf of our directors and officers. Our independent directors also have the option to receive all or a portion of the directors fees to which they would otherwise be entitled in the form of shares of our common stock issued at a price per share equal to the greater of our then-current net asset value per share or the market price at the time of payment. No shares were issued to any of our independent directors in lieu of cash during 2011. In addition, no compensation was paid to directors who are interested persons of Solar Capital as defined in the 1940 Act.

Compensation of Executive Officers

None of our officers receives direct compensation from Solar Capital. Mr. Gross, our chief executive officer and president, and Mr. Spohler, our chief operating officer, through their ownership interest in Solar Capital Partners, our investment adviser, are entitled to a portion of any profits earned by Solar Capital Partners, which includes any fees payable to Solar Capital Partners under the terms of our Investment Advisory and

Management Agreement, less expenses incurred by Solar Capital Partners in performing its services under the Investment Advisory and Management Agreement. Messrs. Gross and Spohler do not receive any additional compensation from Solar Capital Partners in connection with the management of our portfolio.

Mr. Peteka, our chief financial officer and, through Alaric Compliance Services, LLC, Guy Talarico, our chief compliance officer, are paid by Solar Capital Management, our administrator, subject to reimbursement by us of an allocable portion of such compensation for services rendered by such persons to Solar Capital. To the extent that Solar Capital Management outsources any of its functions we will pay the fees associated with such functions on a direct basis without profit to Solar Capital Management.

80

Indemnification Agreements

We have entered into indemnification agreements with our directors. The indemnification agreements are intended to provide our directors the maximum indemnification permitted under Maryland law and the 1940 Act. Each indemnification agreement provides that Solar Capital shall indemnify the director who is a party to the agreement (an Indemnitee), including the advancement of legal expenses, if, by reason of his or her corporate status, the Indemnitee is, or is threatened to be, made a party to or a witness in any threatened, pending, or completed proceeding, to the maximum extent permitted by Maryland law and the 1940 Act.

81

PORTFOLIO MANAGEMENT

The management of our investment portfolio is the responsibility of our investment adviser, Solar Capital Partners, and its investment committee, which is led by Messrs. Gross and Spohler. For more information regarding the business experience of Messrs. Gross and Spohler, see Management Board of Directors and Executive Officers Interested Directors. Solar Capital Partners investment committee must approve each new investment that we make. The members of Solar Capital Partners investment committee are not employed by us, and receive no compensation from us in connection with their portfolio management activities. However, Messrs. Gross and Spohler, through their financial interests in Solar Capital Partners, will be entitled to a portion of any investment advisory fees paid by Solar Capital to Solar Capital Partners.

Investment Personnel

Solar Capital Partners senior investment team currently consists of its senior investment professionals, Messrs. Gross, Spohler, Gerson, Henley, Mait and Shaikh, and a team of additional experienced investment professionals. We consider Messrs. Gross and Spohler, who lead Solar Capital Partners investment committee, to be our portfolio managers.

In addition to managing our investments, our portfolio managers also currently manage the following entity:

Name	Entity	Investment Focus	Gross Assets
Solar Senior Capital Ltd.	BDC	Senior secured loans and other senior	\$ 218.7 million(1)
		debt instruments	

(1) As of March 31, 2012.

The table below shows the dollar range of shares of our common stock to be beneficially owned by each of our portfolio managers.

Dollar Range of Equity

Name of Portfolio Manager	Securities in Solar Capital(1)(2)
Michael S. Gross	Over \$1 million
Bruce Spohler	Over \$1 million

- (1) Dollar ranges are as follows: None, \$1 \$10,000, \$10,001 \$50,000, \$50,001 \$100,000, \$100,001 \$500,000; \$500,001 \$1,000,000 or Over \$1,000,000.
- (2) The dollar range of equity securities beneficially owned in us is based on the closing price for our common stock of \$22.79 on July 3, 2012 on the NASDAQ Global Select Market.

Compensation

None of Solar Capital Partners investment professionals receive any direct compensation from us in connection with the management of our portfolio. Messrs. Gross and Spohler, through their financial interests in Solar Capital Partners, are entitled to a portion of any profits earned by Solar Capital Partners, which includes any fees payable to Solar Capital Partners under the terms of our Investment Advisory and Management Agreement, less expenses incurred by Solar Capital Partners in performing its services under our Investment Advisory and Management Agreement.

INVESTMENT ADVISORY AND MANAGEMENT AGREEMENT

Management Services

Solar Capital Partners serves as our investment adviser. Solar Capital Partners is an investment adviser that is registered as an investment adviser under the Advisers Act. Subject to the overall supervision of our board of directors, our investment adviser manages the day-to-day operations of, and provides investment advisory and management services to, Solar Capital. Under the terms of our Investment Advisory and Management Agreement, Solar Capital Partners:

determines the composition of our portfolio, the nature and timing of the changes to our portfolio and the manner of implementing such changes;

identifies, evaluates and negotiates the structure of the investments we make (including performing due diligence on our prospective portfolio companies);

closes and monitors the investments we make; and

provides us with other investment advisory, research and related services as we may from time to time require.

Solar Capital Partners services under the Investment Advisory and Management Agreement are not exclusive, and it is free to furnish similar services to other entities so long as its services to us are not impaired. For example, Solar Capital Partners presently serves as investment adviser to Solar Senior Capital Ltd., a publicly-traded BDC which focuses on investing primarily in senior secured loans, including first lien, unitranche and second lien debt instruments.

Management Fee

Pursuant to the Investment Advisory and Management Agreement, we have agreed to pay Solar Capital Partners a fee for investment advisory and management services consisting of two components a base management fee and an incentive fee.

The base management fee is calculated at an annual rate of 2.00% of our gross assets. For services rendered under the Investment Advisory and Management Agreement, the base management fee is payable quarterly in arrears. The base management fee is calculated based on the average value of our gross assets at the end of the two most recently completed calendar quarters, and appropriately adjusted for any share issuances or repurchases during the current calendar quarter.

The incentive fee has two parts, as follows: one is calculated and payable quarterly in arrears based on our pre-incentive fee net investment income for the immediately preceding calendar quarter. For this purpose, pre-incentive fee net investment income means interest income, dividend income and any other income (including any other fees (other than fees for providing managerial assistance), such as commitment,

origination, structuring, diligence and consulting fees or other fees that we receive from portfolio companies) accrued during the calendar quarter, minus our operating expenses for the quarter (including the base management fee, expenses payable under the Administration Agreement to Solar Capital Management, and any interest expense and dividends paid on any issued and outstanding preferred stock, but excluding the incentive fee). Pre-incentive fee net investment income includes, in the case of investments with a deferred interest feature (such as original issue discount, debt instruments with pay in kind interest and zero coupon securities), accrued income that we have not yet received in cash. Pre-incentive fee net investment income does not include any realized capital gains, computed net of all realized capital losses or unrealized capital appreciation or depreciation. Pre-incentive fee net

83

investment income, expressed as a rate of return on the value of our net assets at the end of the immediately preceding calendar quarter, is compared to a hurdle of 1.75% per quarter (7.00% annualized). Our net investment income used to calculate this part of the incentive fee is also included in the amount of our gross assets used to calculate the 2.00% base management fee. We pay Solar Capital Partners an incentive fee with respect to our pre-incentive fee net investment income in each calendar quarter as follows:

no incentive fee in any calendar quarter in which our pre-incentive fee net investment income does not exceed the hurdle of 1.75%;

100% of our pre-incentive fee net investment income with respect to that portion of such pre-incentive fee net investment income, if any, that exceeds the hurdle but is less than 2.1875% in any calendar quarter (8.75% annualized). We refer to this portion of our pre-incentive fee net investment income (which exceeds the hurdle but is less than 2.1875%) as the catch-up. The catch-up is meant to provide our investment adviser with 20% of our pre-incentive fee net investment income as if a hurdle did not apply if this net investment income exceeds 2.1875% in any calendar quarter; and

20% of the amount of our pre-incentive fee net investment income, if any, that exceeds 2.1875% in any calendar quarter (8.75% annualized) is payable to Solar Capital Partners (once the hurdle is reached and the catch-up is achieved, 20% of all pre-incentive fee investment income thereafter is allocated to Solar Capital Partners).

The following is a graphical representation of the calculation of the income-related portion of the incentive fee:

Quarterly Incentive Fee Based on Net Investment Income

Pre-incentive fee net investment income

(expressed as a percentage of the value of net assets)

Percentage of pre-incentive fee net investment income

allocated to Solar Capital Partners

These calculations are appropriately pro-rated for any period of less than three months and adjusted for any share issuances or repurchases during the relevant quarter. You should be aware that a rise in the general level of interest rates can be expected to lead to higher interest rates applicable to our debt investments. Accordingly, an increase in interest rates would make it easier for us to meet or exceed the incentive fee hurdle rate and may result in a substantial increase of the amount of incentive fees payable to our investment adviser with respect to pre-incentive fee net investment income.

The second part of the incentive fee is determined and payable in arrears as of the end of each calendar year (or upon termination of the Investment Advisory and Management Agreement, as of the termination date), and equals 20% of our realized capital gains, if any, on a

cumulative basis from inception through the end of each calendar year, computed net of all realized capital losses and unrealized capital depreciation on a cumulative basis, less the aggregate amount of any previously paid capital gain incentive fees with respect to each of the investments in our portfolio.

84

Example 1: Income Related Portion of Incentive Fee (*):

Alternative 1:

Assumptions

Investment income (including interest, dividends, fees, etc.) = 1.25%

Hurdle rate (1) = 1.75%

Management fee (2) = 0.50%

Other expenses (legal, accounting, custodian, transfer agent, etc.) (3) = 0.20%

Pre-incentive fee net investment income

(investment income (management fee + other expenses)) = 0.55%

Pre-incentive net investment income does not exceed hurdle rate, therefore there is no incentive fee.

Alternative 2:

Assumptions

Investment income (including interest, dividends, fees, etc.) = 2.70%

Hurdle rate (1) = 1.75%

Management fee (2) = 0.50%

Other expenses (legal, accounting, custodian, transfer agent, etc.) (3) = 0.20%

Pre-incentive fee net investment income

(investment income (management fee + other expenses)) = 2.00%

Incentive fee = $100\% \times \text{pre-incentive}$ fee net investment income, subject to the catch-up (4)

```
= 100\% \times (2.00\% \quad 1.75\%)= 0.25\%
```

Alternative 3:

Assumptions

Investment income (including interest, dividends, fees, etc.) = 3.00%

Hurdle rate (1) = 1.75%

Management fee (2) = 0.50%

Other expenses (legal, accounting, custodian, transfer agent, etc.) (3) = 0.20%

Pre-incentive fee net investment income

(investment income (management fee + other expenses)) = 2.30%

Incentive fee = $20\% \times \text{pre-incentive fee}$ net investment income, subject to catch-up (4)

Incentive fee = $100\% \times \text{catch-up} + (20\% \times \text{(pre-incentive fee net investment income} 2.1875\%))$

Catch-up = 2.1875% 1.75%

= 0.4375%

Incentive fee = $(100\% \times 0.4375\%) + (20\% \times (2.3\% 2.1875\%))$

- $= 0.4375\% + (20\% \times 0.1125\%)$
- = 0.4375% + 0.0225%
- = 0.46%
- (*) The hypothetical amount of pre-incentive fee net investment income shown is based on a percentage of total net assets.
- (1) Represents 7% annualized hurdle rate.
- (2) Represents 2% annualized management fee.
- (3) Excludes organizational and offering expenses.
- (4) The catch-up provision is intended to provide our investment adviser with an incentive fee of 20% on all of our pre-incentive fee net investment income as if a hurdle rate did not apply when our net investment income exceeds 2.1875% in any calendar quarter.

Example 2: Capital Gains Portion of Incentive Fee: Alternative 1: Assumptions Year 1: \$20 million investment made in Company A (Investment A), and \$30 million investment made in Company B (Investment B) Year 2: Investment A sold for \$50 million and fair market value (FMV) of Investment B determined to be \$32 million Year 3: FMV of Investment B determined to be \$25 million Year 4: Investment B sold for \$31 million The capital gains portion of the incentive fee would be: Year 1: None Year 2: Capital gains incentive fee of \$6 million (\$30 million realized capital gains on sale of Investment A multiplied by 20%) Year 3: None \$5 million (20% multiplied by (\$30 million cumulative capital gains less \$5 million cumulative capital depreciation)) less \$6 million (previous capital gains fee paid in Year 2) Year 4: Capital gains incentive fee of \$200,000 \$6.2 million (\$31 million cumulative realized capital gains multiplied by 20%) less \$6 million (capital gains fee taken in Year 2) Alternative 2:

Assumptions

Year 1: \$20 million investment made in Company A (Investment A), \$30 million investment made in Company B (Investment B) and \$25 million investment made in Company C (Investment C) Year 2: Investment A sold for \$50 million, FMV of Investment B determined to be \$25 million and FMV of Investment C determined to be \$25 million Year 3: FMV of Investment B determined to be \$27 million and Investment C sold for \$30 million Year 4: FMV of Investment B determined to be \$24 million Year 5: Investment B sold for \$20 million The capital gains incentive fee, if any, would be: Year 1: None Year 2: \$5 million capital gains incentive fee 20% multiplied by \$25 million (\$30 million realized capital gains on Investment A less unrealized capital depreciation on Investment B) Year 3: \$1.4 million capital gains incentive fee⁽¹⁾

\$6.4 million (20% multiplied by \$32 million (\$35 million cumulative realized capital gains less \$3 million unrealized capital depreciation)) less \$5 million capital gains fee received in Year 2

86

(1)	As illustrated in Year 3 of Alternative 2 above, if Solar Capital were to be wound up on a date other than December 31 of any year, Solar Capital may have paid aggregate capital gain incentive fees that are more than the amount of such fees that would be payable if Solar Capital had been wound up on December 31 of such year.
	Year 4: None
	Year 5: None
	nillion (20% multiplied by \$25 million (cumulative realized capital gains of \$35 million less realized capital losses of \$10 million)) less \$6.4 ion cumulative capital gains fee paid in Year 2 and Year 3
Payı	ment of Our Expenses
advi prov	investment professionals of the investment adviser and their respective staffs, when and to the extent engaged in providing investment sory and management services, and the compensation and routine overhead expenses of such personnel allocable to such services, are rided and paid for by Solar Capital Partners. We bear all other costs and expenses of our operations and transactions, including (without tation):
	the cost of our organization and public offerings;
	the cost of calculating our net asset value, including the cost of any third-party valuation services;
	the cost of effecting sales and repurchases of our shares and other securities;
	interest payable on debt, if any, to finance our investments;
	fees payable to third parties relating to, or associated with, making investments, including fees and expenses associated with performing due diligence reviews of prospective investments and advisory fees;
	transfer agent and custodial fees;
	fees and expenses associated with marketing efforts;
	federal and state registration fees, any stock exchange listing fees;
	federal, state and local taxes;

independent directors fees and expenses;
brokerage commissions;
fidelity bond, directors and officers errors and omissions liability insurance and other insurance premiums;
direct costs and expenses of administration, including printing, mailing, long distance telephone and staff;
fees and expenses associated with independent audits and outside legal costs;
costs associated with our reporting and compliance obligations under the 1940 Act and applicable federal and state securities laws; and
all other expenses incurred by either Solar Capital Management or us in connection with administering our business, including payments under the Administration Agreement that will be based upon our allocable portion of overhead and other expenses incurred

all other expenses incurred by either Solar Capital Management or us in connection with administering our business, including payments under the Administration Agreement that will be based upon our allocable portion of overhead and other expenses incurred by Solar Capital Management in performing its obligations under the Administration Agreement, including rent, the fees and expenses associated with performing compliance functions, and our allocable portion of the costs of compensation and related expenses of our chief compliance officer and our chief financial officer and any administrative support staff.

87

Duration and Termination

The Investment Advisory and Management Agreement was initially approved by the board of directors of Solar Capital LLC on March 6, 2007 and subsequently approved in its current form by our board of directors on September 29, 2009. Unless earlier terminated as described below, the Investment Advisory and Management Agreement will remain in effect from year to year if approved annually by our board of directors or by the affirmative vote of the holders of a majority of our outstanding voting securities, including, in either case, approval by a majority of our directors who are not parties to such agreement or who are not interested persons of Solar Capital, as such term is defined in Section 2(a)(19) of the 1940 Act. The Investment Advisory and Management Agreement will automatically terminate in the event of its assignment. The Investment Advisory and Management Agreement may also be terminated by either party without penalty upon 60 days written notice to the other. See Risk Factors Risks Relating to Our Business and Structure Our investment adviser can resign on 60 days notice, and we may not be able to find a suitable replacement within that time, resulting in a disruption in our operations that could adversely affect our financial condition, business and results of operations.

Indemnification

The Investment Advisory and Management Agreement provides that, absent willful misfeasance, bad faith or gross negligence in the performance of its duties or by reason of the reckless disregard of its duties and obligations, Solar Capital Partners and its officers, managers, partners, agents, employees, controlling persons, members and any other person or entity affiliated with it are entitled to indemnification from Solar Capital for any damages, liabilities, costs and expenses (including reasonable attorneys fees and amounts reasonably paid in settlement) arising from the rendering of Solar Capital Partners services under the Investment Advisory and Management Agreement or otherwise as an investment adviser of Solar Capital.

Organization of the Investment Adviser

Solar Capital Partners is a Delaware limited liability company. The principal executive offices of Solar Capital Partners are located at 500 Park Avenue, New York, New York 10022.

Board Approval of the Investment Advisory and Management Agreement

A discussion regarding the basis for our board of director s approval of our Investment Advisory and Management Agreement will be included in our first annual report on Form 10-K filed subsequent to any such board approval, or incorporated by reference therein.

88

ADMINISTRATION AGREEMENT

Solar Capital Management, LLC, a Delaware limited liability company, serves as our administrator. The principal executive offices of Solar Capital Management are located at 500 Park Avenue, New York, New York 10022. Pursuant to an Administration Agreement, Solar Capital Management furnishes us with office facilities, equipment and clerical, bookkeeping and record keeping services at such facilities. Under the Administration Agreement, Solar Capital Management also performs, or oversees the performance of, our required administrative services, which include, among other things, being responsible for the financial records which we are required to maintain and preparing reports to our stockholders. In addition, Solar Capital Management assists us in determining and publishing our net asset value, oversees the preparation and filing of our tax returns and the printing and dissemination of reports to our stockholder, and generally oversees the payment of our expenses and the performance of administrative and professional services rendered to us by others. Payments under the Administration Agreement are equal to an amount based upon our allocable portion of Solar Capital Management s overhead in performing its obligations under the Administration Agreement, including rent, the fees and expenses associated with performing compliance functions and our allocable portion of the compensation of our chief financial officer and any administrative support staff. Under the Administration Agreement, Solar Capital Management will also provide on our behalf managerial assistance to those portfolio companies that request such assistance. The Administration Agreement may be terminated by either party without penalty upon 60 days written notice to the other party.

The Administration Agreement provides that, absent willful misfeasance, bad faith or negligence in the performance of its duties or by reason of the reckless disregard of its duties and obligations, Solar Capital Management and its officers, managers, partners, agents, employees, controlling persons, members and any other person or entity affiliated with it are entitled to indemnification from Solar Capital for any damages, liabilities, costs and expenses (including reasonable attorneys fees and amounts reasonably paid in settlement) arising from the rendering of Solar Capital Management services under the Administration Agreement or otherwise as administrator for Solar Capital.

LICENSE AGREEMENT

We have entered into a license agreement with Solar Capital Partners pursuant to which Solar Capital Partners has agreed to grant us a non-exclusive, royalty-free license to use the name Solar Capital. Under this agreement, we have a right to use the Solar Capital name for so long as the Investment Advisory and Management Agreement with our investment adviser is in effect. Other than with respect to this limited license, we will have no legal right to the Solar Capital name.

89

CERTAIN RELATIONSHIPS AND TRANSACTIONS

We have entered into the Investment Advisory and Management Agreement with Solar Capital Partners. Mr. Gross, our chairman and chief executive officer, is the managing member and a senior investment professional of, and has financial and controlling interests in, Solar Capital Partners. In addition, Mr. Spohler, our chief operating officer and board member and Mr. Peteka, our chief financial officer, serve as a partner and chief financial officer, respectively, for Solar Capital Partners. Mr. Spohler also has financial interests in Solar Capital Partners.

Solar Capital Partners and it affiliates may also manage other funds in the future that may have investment mandates that are similar, in whole and in part, with ours. For example, Solar Capital Partners presently serves as investment adviser to Solar Senior Capital Ltd., a publicly-traded BDC which focuses on investing primarily in senior secured loans, including first lien, unitranche and second lien debt instruments. In addition, Michael S. Gross, our chairman and chief executive officer, Bruce Spohler, our chief operating officer, and Richard Peteka, our chief financial officer, serve in similar capacities for Solar Senior Capital Ltd. Solar Capital Partners and its affiliates may determine that an investment is appropriate for us and for one or more of those other funds. In such event, depending on the availability of such investment and other appropriate factors, Solar Capital Partners or its affiliates may determine that we should invest side-by-side with one or more other funds. Any such investments will be made only to the extent permitted by applicable law and interpretive positions of the SEC and its staff, and consistent with Solar Capital Partners allocation procedures.

We have entered into a license agreement with Solar Capital Partners, pursuant to which Solar Capital Partners has agreed to grant us a non-exclusive, royalty-free license to use the name Solar Capital. In addition, pursuant to the terms of the Administration Agreement, Solar Capital Management provides us with the office facilities and administrative services necessary to conduct our day-to-day operations. Solar Capital Partners is the sole member of and controls Solar Capital Management.

90

CONTROL PERSONS AND PRINCIPAL STOCKHOLDERS

The following table sets forth certain ownership information as of July 3, 2012 with respect to Solar Capital Ltd. s common stock for those persons who, directly or indirectly, own, control or hold with the power to vote, 5% or more of Solar Capital Ltd. s common stock, and all officers and directors as a group.

Name	Type of Ownership	Shares Owned(1)	Percentage(2)
Thornburg Investment Management Inc.(3)	Indirect	3,750,000	10.23%
Clough Capital Partners L.P.(4)	Indirect	1,845,264	5.03%
Michael S. Gross(5)	Direct and Indirect	2,121,844	5.79%
Bruce J. Spohler(5)	Indirect	2,055,649	5.61%
All officers and directors as a group (7 persons)(6)	Direct and Indirect	2,154,844	5.88%

- (1) Beneficial ownership is determined in accordance with Rule 13d-3 under the Securities Exchange Act of 1934. Assumes no other purchases or sales of our common stock since the most recently available SEC filings. This assumption has been made under the rules and regulations of the SEC and does not reflect any knowledge that we have with respect to the present intent of the beneficial owners of our common stock listed in this table.
- (2) Percentages are based on 36,667,197 shares of common stock outstanding as of July 3, 2012.
- (3) Such securities are held by certain investment vehicles controlled and/or managed by Thornburg Investment Management Inc. or its affiliates. The address for Thornburg Investment Management Inc. is 2300 North Ridgetop Road, Santa Fe, New Mexico 87506.
- (4) Such securities are held by certain investment vehicles controlled and/or managed by Clough Capital Partners L.P. or its affiliates. The address for Clough Capital Partners L.P. is One Post Office Square, 40th Floor, Boston, MA, 02109.
- (5) Includes 1,340,649 shares held by Solar Capital Investors, LLC and 715,000 shares held by Solar Capital Investors II, LLC, both of which may be deemed to be beneficially owned by Michael S. Gross and by Bruce J. Spohler by virtue of their collective ownership interest therein. The address for each of Solar Capital Investors, LLC and Solar Capital Investors II, LLC is 500 Park Avenue, New York, NY 10022
- (6) The address for all officers and directors is 500 Park Avenue, New York, NY 10022.

The following table sets forth the dollar range of our equity securities beneficially owned by each of our directors as of July 3, 2012.

Dollar Range of Equity

Name of Director	Securities in Solar Capital(1)(2)
Interested Directors	
Michael S. Gross	Over \$100,000
Bruce Spohler	Over \$100,000
Independent Directors	
Steven Hochberg	Over \$100,000
David S. Wachter	Over \$100,000
Leonard A. Potter	Over \$100,000

(1) The dollar ranges are: None, \$1-\$10,000, \$10,001-\$50,000, \$50,001-\$100,000, or Over \$100,000.

(2) The dollar range of equity securities beneficially owned in us is based on the closing price for our common stock of \$22.79 on July 3, 2012 on the NASDAQ Global Select Market. Beneficial ownership has been determined in accordance with Rule 16a-1(a)(2) of the Securities Exchange Act of 1934.

91

REGULATION AS A BUSINESS DEVELOPMENT COMPANY

General

A BDC is regulated by the 1940 Act. A BDC must be organized in the United States for the purpose of investing in or lending to primarily private companies and making significant managerial assistance available to them. A BDC may use capital provided by public stockholders and from other sources to make long-term, private investments in businesses. A business development company provides stockholders the ability to retain the liquidity of a publicly-traded stock while sharing in the possible benefits, if any, of investing in primarily privately owned companies.

We may not change the nature of our business so as to cease to be, or withdraw our election as, a BDC unless authorized by vote of a majority of the outstanding voting securities, as required by the 1940 Act. A majority of the outstanding voting securities of a company is defined under the 1940 Act as the lesser of: (a) 67% or more of such company s voting securities present at a meeting if more than 50% of the outstanding voting securities of such company are present or represented by proxy, or (b) more than 50% of the outstanding voting securities of such company. We do not anticipate any substantial change in the nature of our business.

As with other companies regulated by the 1940 Act, a BDC must adhere to certain substantive regulatory requirements. A majority of our directors must be persons who are not interested persons, as that term is defined in the 1940 Act. Additionally, we are required to provide and maintain a bond issued by a reputable fidelity insurance company to protect the BDC. Furthermore, as a BDC, we are prohibited from protecting any director or officer against any liability to us or our stockholders arising from willful misfeasance, bad faith, gross negligence or reckless disregard of the duties involved in the conduct of such person s office.

As a BDC, we are required to meet a coverage ratio of the value of total assets to total senior securities, which include all of our borrowings and any preferred stock we may issue in the future, of at least 200%. We may also be prohibited under the 1940 Act from knowingly participating in certain transactions with our affiliates without the prior approval of our directors who are not interested persons and, in some cases, prior approval by the SEC.

We are generally not be able to issue and sell our common stock at a price below net asset value per share. See Risk Factors Risks Relating to Our Business and Structure Regulations governing our operation as a BDC affect our ability to, and the way in which we, raise additional capital. As a BDC, the necessity of raising additional capital may expose us to risks, including the typical risks associated with leverage. We may, however, sell our common stock, or warrants, options or rights to acquire our common stock, at a price below the then-current net asset value of our common stock if our board of directors determines that such sale is in our best interests and the best interests of our stockholders, and our stockholders approve such sale. In addition, we may generally issue new shares of our common stock at a price below net asset value in rights offerings to existing stockholders, in payment of dividends and in certain other limited circumstances.

As a BDC, we are generally limited in our ability to invest in any portfolio company in which our investment adviser or any of its affiliates currently have an investment or to make any co-investments with our investment adviser or its affiliates without an exemptive order from the SEC, subject to certain exceptions. We may seek an order from the SEC to permit us to co-invest with certain of our affiliates under certain circumstances. There can be no assurance when, or if, such an order may be obtained.

We are periodically examined by the SEC for compliance with the 1940 Act.

As a BDC, we are subject to certain risks and uncertainties. See Risk Factors Risks Relating to Our Business and Structure.

92

Qualifying Assets

Under the 1940 Act, a BDC may not acquire any asset other than assets of the type listed in Section 55(a) of the 1940 Act, which are referred to as qualifying assets, unless, at the time the acquisition is made, qualifying assets represent at least 70% of the BDC s total assets. The principal categories of qualifying assets relevant to our proposed business are the following:
(1) Securities purchased in transactions not involving any public offering from the issuer of such securities, which issuer (subject to certain limited exceptions) is an eligible portfolio company, or from any person who is, or has been during the preceding 13 months, an affiliated person of an eligible portfolio company, or from any other person, subject to such rules as may be prescribed by the SEC. An eligible portfolio company is defined in the 1940 Act as any issuer which:
(a) is organized under the laws of, and has its principal place of business in, the United States;
(b) is not an investment company (other than a small business investment company wholly owned by the BDC); and
(c) satisfies any of the following:
i. does not have any class of securities that is traded on a national securities exchange;
ii. has a class of securities listed on a national securities exchange, but has an aggregate market value of outstanding voting and non-voting common equity of less then \$250 million;
iii. is controlled by a BDC or a group of companies including a BDC and the BDC has an affiliated person who is a director of the eligible portfolio company; or
iv. is a small and solvent company having total assets of not more than \$4.0 million and capital and surplus of not less than \$2.0 million.

(3) Securities purchased in a private transaction from a U.S. issuer that is not an investment company or from an affiliated person of the issuer, or in transactions incident thereto, if the issuer is in bankruptcy and subject to reorganization or if the issuer, immediately prior to the purchase of its securities, was unable to meet its obligations as they came due without material assistance other than conventional lending or financing arrangements.

(2) Securities of any eligible portfolio company which we control.

- (4) Securities of an eligible portfolio company purchased from any person in a private transaction if there is no ready market for such securities and we already own 60% of the outstanding equity of the eligible portfolio company.
- (5) Securities received in exchange for or distributed on or with respect to securities described in (1) through (4) above, or pursuant to the exercise of warrants or rights relating to such securities.
- (6) Cash, cash equivalents, U.S. government securities or high-quality debt securities maturing in one year or less from the time of investment.

Managerial Assistance to Portfolio Companies

In addition, a BDC must have been organized and have its principal place of business in the United States and must be operated for the purpose of making investments in the types of securities described in (1), (2) or (3) above. However, in order to count portfolio securities as qualifying assets for the purpose of the 70% test, the BDC must either control the issuer of the securities or must offer to make available to the issuer of the securities (other than small and solvent companies described above) significant managerial assistance; except that, where the BDC purchases such securities in conjunction with one or more other persons acting together, one of the other persons in the group may make available such managerial assistance. Making available managerial

93

assistance means, among other things, any arrangement whereby the BDC, through its directors, officers or employees, offers to provide, and, if accepted, does so provide, significant guidance and counsel concerning the management, operations or business objectives and policies of a portfolio company.

Temporary Investments

Pending investment in other types of qualifying assets, as described above, our investments may consist of cash, cash equivalents, U.S. government securities or high-quality debt securities maturing in one year or less from the time of investment, which we refer to, collectively, as temporary investments, so that 70% of our assets are qualifying assets. Typically, we will invest in U.S. Treasury bills or in repurchase agreements, provided that such agreements are fully collateralized by cash or securities issued by the U.S. government or its agencies. A repurchase agreement involves the purchase by an investor, such as us, of a specified security and the simultaneous agreement by the seller to repurchase it at an agreed-upon future date and at a price which is greater than the purchase price by an amount that reflects an agreed-upon interest rate. There is no percentage restriction on the proportion of our assets that may be invested in such repurchase agreements. However, if more than 25% of our total assets constitute repurchase agreements from a single counterparty, we would not meet the diversification tests in order to qualify as a RIC for federal income tax purposes. Thus, we do not intend to enter into repurchase agreements with a single counterparty in excess of this limit. Our investment adviser will monitor the creditworthiness of the counterparties with which we enter into repurchase agreement transactions.

Senior Securities

We are permitted, under specified conditions, to issue multiple classes of indebtedness and one class of stock senior to our common stock if our asset coverage, as defined in the 1940 Act, is at least equal to 200% immediately after each such issuance. In addition, while any senior securities remain outstanding, we must make provisions to prohibit any distribution to our stockholders or the repurchase of such securities or shares unless we meet the applicable asset coverage ratios at the time of the distribution or repurchase. We may also borrow amounts up to 5% of the value of our total assets for temporary or emergency purposes without regard to asset coverage. For a discussion of the risks associated with leverage, see Risk Factors Risks Relating to Our Business and Structure We may borrow money, which would magnify the potential for gain or loss on amounts invested and may increase the risk of investing in us.

Code of Ethics

We and Solar Capital Partners have each adopted a code of ethics pursuant to Rule 17j-1 under the 1940 Act and Rule 204A-1 under the Advisers Act, respectively, that establishes procedures for personal investments and restricts certain transactions by our personnel. Our codes of ethics generally do not permit investments by our employees in securities that may be purchased or held by us. You may read and copy these codes of ethics at the SEC s Public Reference Room in Washington, D.C. You may obtain information on the operation of the Public Reference Room by calling the SEC at (202) 551-8090. In addition, each code of ethics is attached as an exhibit to the registration statement of which this prospectus is a part, and is available on the EDGAR Database on the SEC s Internet site at http://www.sec.gov. You may also obtain copies of the codes of ethics, after paying a duplicating fee, by electronic request at the following Email address: publicinfo@sec.gov, or by writing the SEC s Public Reference Section, 100 F Street, N.E., Washington, D.C. 20549.

Compliance Policies and Procedures

We and our investment adviser have adopted and implemented written policies and procedures reasonably designed to detect and prevent violation of the federal securities laws and are required to review these compliance policies and procedures annually for their adequacy and the effectiveness of their implementation and designate a chief compliance officer to be responsible for administering the policies and procedures. Guy Talarico currently serves as our chief compliance officer.

Sarbanes-Oxley Act of 2002

The Sarbanes-Oxley Act of 2002 imposes a wide variety of new regulatory requirements on publicly-held companies and their insiders. Many of these requirements affect us. For example:

pursuant to Rule 13a-14 of the Exchange Act, our chief executive officer and chief financial officer must certify the accuracy of the financial statements contained in our periodic reports;

pursuant to Item 307 of Regulation S-K, our periodic reports must disclose our conclusions about the effectiveness of our disclosure controls and procedures;

pursuant to Rule 13a-15 of the Exchange Act, our management is required to prepare an annual report regarding its assessment of our internal control over financial reporting and to obtain an audit of the effectiveness of internal control over financial reporting performed by our independent registered public accounting firm; and

pursuant to Item 308 of Regulation S-K and Rule 13a-15 of the 1934 Act, our periodic reports must disclose whether there were significant changes in our internal controls over financial reporting or in other factors that could significantly affect these controls subsequent to the date of their evaluation, including any corrective actions with regard to significant deficiencies and material weaknesses.

The Sarbanes-Oxley Act requires us to review our current policies and procedures to determine whether we comply with the Sarbanes-Oxley Act and the regulations promulgated thereunder. We will continue to monitor our compliance with all regulations that are adopted under the Sarbanes-Oxley Act and will take actions necessary to ensure that we are in compliance therewith.

Proxy Voting Policies and Procedures

We have delegated our proxy voting responsibility to our investment adviser. The Proxy Voting Policies and Procedures of our investment adviser are set forth below. The guidelines will be reviewed periodically by our investment adviser and our non-interested directors, and, accordingly, are subject to change. For purposes of these Proxy Voting Policies and Procedures described below, we, our and us refers to our investment adviser.

Introduction

An investment adviser registered under the Advisers Act has a fiduciary duty to act solely in the best interests of its clients. As part of this duty, we recognize that we must vote client securities in a timely manner free of conflicts of interest and in the best interests of our clients.

These policies and procedures for voting proxies for our investment advisory clients are intended to comply with Section 206 of, and Rule 206(4)-6 under, the Advisers Act.

Proxy Policies

We will vote proxies relating to our portfolio securities in what we perceive to be the best interest of our clients—stockholders. We will review on a case-by-case basis each proposal submitted to a stockholder vote to determine its impact on the portfolio securities held by our clients. Although we will generally vote against proposals that may have a negative impact on our clients—portfolio securities, we may vote for such a proposal if there exist compelling long-term reasons to do so.

Our proxy voting decisions will be made by the senior officers who are responsible for monitoring each of the clients investments. To ensure that our vote is not the product of a conflict of interest, we will require that: (1) anyone involved in the decision making process disclose to our managing member any potential conflict that

95

he or she is aware of and any contact that he or she has had with any interested party regarding a proxy vote; and (2) employees involved in the decision making process or vote administration are prohibited from revealing how we intend to vote on a proposal in order to reduce any attempted influence from interested parties.

Proxy Voting Records

You may obtain information about how we voted proxies by making a written request for proxy voting information to: Solar Capital Partners at 500 Park Avenue, New York, New York 10022.

Privacy Principles

We are committed to maintaining the privacy of our stockholders and to safeguarding their non-public personal information. The following information is provided to help you understand what personal information we collect, how we protect that information and why, in certain cases, we may share information with select other parties.

Generally, we do not receive any non-public personal information relating to our stockholders, although certain non-public personal information of our stockholders may become available to us. We do not disclose any non-public personal information about our stockholders or former stockholders to anyone, except as permitted by law or as is necessary in order to service stockholder accounts (for example, to a transfer agent or third party administrator).

We restrict access to non-public personal information about our stockholders to employees of our investment adviser and its affiliates with a legitimate business need for the information. We will maintain physical, electronic and procedural safeguards designed to protect the non-public personal information of our stockholders.

96

DETERMINATION OF NET ASSET VALUE

We determine the net asset value of our investment portfolio each quarter by subtracting our total liabilities from the fair value of our total assets.

We conduct the valuation of our assets, pursuant to which our net asset value shall be determined, at all times consistent with GAAP and the 1940 Act. Our valuation procedures are set forth in more detail below:

Securities for which market quotations are readily available on an exchange shall be valued at such price as of the closing price on the day of valuation. We may also obtain quotes with respect to certain of our investments from pricing services or brokers or dealers in order to value assets. When doing so, we determine whether the quote obtained is sufficient according to GAAP to determine the fair value of the security. If determined adequate, we use the quote obtained.

Securities for which reliable market quotations are not readily available or for which the pricing source does not provide a valuation or methodology or provides a valuation or methodology that, in the judgment of our investment adviser or board of directors, does not represent fair value, shall each be valued as follows: (i) each portfolio company or investment is initially valued by the investment professionals responsible for the portfolio investment; (ii) preliminary valuation conclusions are documented and discussed with our senior management; (iii) independent third-party valuation firms engaged by, or on behalf of, the board of directors will conduct independent appraisals and review management s preliminary valuations and make their own assessment for all material assets; and (iv) the board of directors will discuss valuations and determine the fair value of each investment in our portfolio in good faith based on the input of the investment adviser and, where appropriate, the respective third-party valuation firms.

The recommendation of fair value will generally be based on the following factors, as relevant:

the nature and realizable value of any collateral;

the portfolio company s ability to make payments;

the portfolio company s earnings and discounted cash flow;

the markets in which the issuer does business; and

comparisons to publicly traded securities.

Securities for which market quotations are not readily available or for which a pricing source is not sufficient may include, but are not limited to, the following:

private placements and restricted securities that do not have an active trading market;

securities whose trading has been suspended or for which market quotes are no longer available;

debt securities that have recently gone into default and for which there is no current market;

securities whose prices are stale;

securities affected by significant events; and

securities that the investment adviser believes were priced incorrectly.

Determination of fair value involves subjective judgments and estimates. Accordingly, the notes to our financial statements express the uncertainty with respect to the possible effect of such valuations, and any change in such valuations, on our financial statements.

97

Determinations in Connection with Offerings

In connection with future offering of shares of our common stock, to the extent we do not have stockholder approval to sell below NAV, our board of directors or a committee thereof will be required to make the determination that we are not selling shares of our common stock at a price below the then current net asset value of our common stock at the time at which the sale is made. Our board of directors will consider the following factors, among others, in making such determination:

the net asset value of our common stock disclosed in the most recent periodic report that we filed with the SEC;

our management s assessment of whether any material change in the net asset value of our common stock has occurred (including through the realization of gains on the sale of our portfolio securities) during the period beginning on the date of the most recently disclosed net asset value of our common stock and ending two days prior to the date of the sale of our common stock; and

the magnitude of the difference between (i) the net asset value of our common stock disclosed in the most recent periodic report that we filed with the SEC and our management s assessment of any material change in the net asset value of our common stock since the date of the most recently disclosed net asset value of our common stock, and (ii) the offering price of the shares of our common stock in the proposed offering.

Importantly, this determination will not require that we calculate the net asset value of our common stock in connection with each offering of shares of our common stock, but instead it will involve the determination by our board of directors or a committee thereof that we are not selling shares of our common stock at a price below the then current net asset value of our common stock at the time at which the sale is made.

Moreover, to the extent that there is even a remote possibility that we may (i) issue shares of our common stock at a price below the then current net asset value of our common stock at the time at which the sale is made or (ii) trigger the undertaking (which we provide in certain registration statements we file with the SEC) to suspend the offering of shares of our common stock pursuant to this prospectus if the net asset value of our common stock fluctuates by certain amounts in certain circumstances until the prospectus is amended, our board of directors will elect, in the case of clause (i) above, either to postpone the offering until such time that there is no longer the possibility of the occurrence of such event or to undertake to determine the net asset value of our common stock within two days prior to any such sale to ensure that such sale will not be below our then current net asset value, and, in the case of clause (ii) above, to comply with such undertaking or to undertake to determine the net asset value of our common stock to ensure that such undertaking has not been triggered.

These processes and procedures are part of our compliance policies and procedures. Records will be made contemporaneously with all determinations described in this section and these records will be maintained with other records that we are required to maintain under the 1940 Act.

98

DIVIDEND REINVESTMENT PLAN

We have adopted a dividend reinvestment plan that provides for reinvestment of our dividends and other distributions on behalf of our stockholders, unless a stockholder elects to receive cash as provided below. As a result, if our board of directors authorizes, and we declare, a cash distribution, then our stockholders who have not opted out of our dividend reinvestment plan will have their cash distributions automatically reinvested in additional shares of our common stock, rather than receiving the cash distributions.

No action will be required on the part of a registered stockholder to have his cash distribution reinvested in shares of our common stock. A registered stockholder may elect to receive an entire distribution in cash by notifying American Stock Transfer & Trust Company, the plan administrator and our transfer agent and registrar, in writing so that such notice is received by the plan administrator no later than the record date for distributions to stockholders. The plan administrator will set up an account for shares acquired through the plan for each stockholder who has not elected to receive distributions in cash and hold such shares in non-certificated form. Upon request by a stockholder participating in the plan, received in writing not less than 10 days prior to the record date, the plan administrator will, instead of crediting shares to the participant s account, issue a certificate registered in the participant s name for the number of whole shares of our common stock and a check for any fractional share.

Those stockholders whose shares are held by a broker or other financial intermediary may receive distributions in cash by notifying their broker or other financial intermediary of their election.

We may use newly issued shares to implement the plan, whether our shares are trading at a premium or at a discount to our net asset value per share. However, we reserve the right to purchase shares in the open market in connection with our implementation of the plan. If we declare a distribution to stockholders, the plan administrator may be instructed not to credit accounts with newly-issued shares and instead to buy shares in the market if (i) the price at which newly-issued shares are to be credited does not exceed 110% of the last determined net asset value of the shares; or (ii) we have advised the plan administrator that since such net asset value was last determined, we have become aware of events that indicate the possibility of a material change in per share net asset value as a result of which the net asset value of the shares on the payment date might be higher than the price at which the plan administrator would credit newly-issued shares to stockholders. The number of shares to be issued to a stockholder is determined by dividing the total dollar amount of the distribution payable to such stockholder by the market price per share of our common stock at the close of regular trading on the valuation date for such distribution. Market price per share on that date will be the closing price for such shares on the national securities exchange on which our shares are then listed or, if no sale is reported for such day, at the average of their reported bid and asked prices. The number of shares of our common stock to be outstanding after giving effect to payment of the distribution cannot be established until the value per share at which additional shares will be issued has been determined and elections of our stockholders have been tabulated.

There will be no brokerage charges or other charges to stockholders who participate in the plan. The plan administrator s fees under the plan will be paid by us. If a participant elects by written notice to the plan administrator to have the plan administrator sell part or all of the shares held by the plan administrator in the participant s account and remit the proceeds to the participant, the plan administrator is authorized to deduct a transaction fee of \$15 plus a per share brokerage commissions from the proceeds.

Stockholders who receive distributions in the form of stock are subject to the same federal, state and local tax consequences as are stockholders who elect to receive their distributions in cash. A stockholder s basis for determining gain or loss upon the sale of stock received in a distribution from us will be equal to the amount of cash they would have received if they had elected to receive the distribution in cash, or the fair market value of the distributed shares if such shares have a fair market value equal to or greater than net asset value. Any stock

99

received in a distribution will have a new holding period for tax purposes commencing on the day following the day on which the shares are credited to the U.S. stockholder s account.

The plan may be terminated by us upon notice in writing mailed to each participant at least 30 days prior to any record date for the payment of any distribution by us. All correspondence concerning the plan should be directed to the plan administrator by mail at 6201 15th Avenue, Brooklyn, NY 11219 or by phone at (800) 937-5449.

100

MATERIAL U.S. FEDERAL INCOME TAX CONSIDERATIONS

The following discussion is a general summary of the material U.S. federal income tax considerations applicable to us and to an investment in our common stock. This summary does not purport to be a complete description of the income tax considerations applicable to such an investment. For example, we have not described tax consequences that we assume to be generally known by investors or certain considerations that may be relevant to certain types of holders subject to special treatment under U.S. federal income tax laws, including stockholders subject to the alternative minimum tax, tax-exempt organizations, insurance companies, dealers in securities, pension plans and trusts, and financial institutions. This summary assumes that investors hold our common stock as capital assets (within the meaning of the Code). The discussion is based upon the Code, Treasury regulations, and administrative and judicial interpretations, each as in effect as of the date of this registration statement and all of which are subject to change, possibly retroactively, which could affect the continuing validity of this discussion. We have not sought and will not seek any ruling from the Internal Revenue Service regarding this offering. This summary does not discuss any aspects of U.S. estate or gift tax or foreign, state or local tax. It does not discuss the special treatment under U.S. federal income tax laws that could result if we invested in tax-exempt securities or certain other investment assets in which we do not currently intend to invest.

This summary does not discuss the consequences of an investment in shares of our preferred stock, debt securities or warrants representing rights to purchase shares of our common stock, preferred stock or debt securities. The U.S. federal income tax consequences of such an investment will be discussed in a relevant prospectus supplement.

A U.S. stockholder generally is a beneficial owner of shares of our common stock who is for U.S. federal income tax purposes:

a citizen or individual resident of the United States including an alien individual who is a lawful permanent resident of the United States or meets the substantial presence test under Section 7701(b) of the Code;

a corporation or other entity taxable as a corporation, for U.S. federal income tax purposes, created or organized in or under the laws of the United States or any political subdivision thereof;

a trust, if a court in the United States has primary supervision over its administration and one or more U.S. persons have the authority to control all decisions of the trust, or the trust has a valid election in effect under applicable U.S. Treasury regulations to be treated as a U.S. person; or

an estate, the income of which is subject to U.S. federal income taxation regardless of its source.

A non-U.S. stockholder is a beneficial owner of shares of our common stock that is an individual, corporation, trust or estate and is not a U.S. stockholder.

If a partnership (including an entity treated as a partnership for U.S. federal income tax purposes) holds shares of our common stock, the tax treatment of a partner in the partnership will generally depend upon the status of the partner and the activities of the partnership. A prospective stockholder who is a partner of a partnership holding shares of our common stock should consult its tax advisors with respect to the purchase, ownership and disposition of shares of our common stock.

Tax matters are very complicated and the tax consequences to an investor of an investment in our shares will depend on the facts of its particular situation. We encourage investors to consult their own tax advisors regarding the specific consequences of such an investment, including tax reporting requirements, the applicability of federal, state, local and foreign tax laws, eligibility for the benefits of any applicable tax treaty and the effect of any possible changes in the tax laws.

101

As a BDC, we have elected to be treated, and intend to qualify annually thereafter, as a RIC under Subchapter M of the Code, beginning with our 2010 taxable year. As a RIC, we generally will not have to pay corporate-level federal income taxes on any ordinary income or capital gains that we distribute to our stockholders as dividends. To continue to qualify as a RIC, we must, among other things, meet certain source-of-income and asset diversification requirements (as described below). In addition, to qualify for RIC tax treatment we must distribute to our stockholders, for each taxable year, at least 90% of our investment company taxable income, which is generally our ordinary income plus the excess of our realized net short-term capital gains over our realized net long-term capital losses (the Annual Distribution Requirement).

Taxation as a Regulated Investment Company

If we:

qualify as a RIC; and

satisfy the Annual Distribution Requirement;

then we will not be subject to federal income tax on the portion of our investment company taxable income and net capital gain (i.e., realized net long-term capital gains in excess of realized net short-term capital losses) we distribute to stockholders. We will be subject to U.S. federal income tax at the regular corporate rates on any income or capital gain not distributed (or deemed distributed) to our stockholders.

We will be subject to a 4% nondeductible federal excise tax on certain undistributed income unless we distribute in a timely manner an amount at least equal to the sum of (1) 98% of our ordinary income for each calendar year, (2) 98.2% of our capital gain net income for the one-year period ending October 31 in that calendar year and (3) any income realized, but not distributed, and on which we paid no federal income tax, in preceding years (the Excise Tax Avoidance Requirement).

In order to qualify as a RIC for federal income tax purposes, we must, among other things:

at all times during each taxable year, have in effect an election to be treated as a BDC under the 1940 Act;

derive in each taxable year at least 90% of our gross income from (a) dividends, interest, payments with respect to certain securities loans, gains from the sale of stock or other securities or currencies, or other income derived with respect to our business of investing in such stock, securities or currencies and (b) net income derived from an interest in a qualified publicly traded partnership; and

diversify our holdings so that at the end of each quarter of the taxable year:

at least 50% of the value of our assets consists of cash, cash equivalents, U.S. government securities, securities of other RICs, and other securities if such other securities of any one issuer do not represent more than 5% of the value of our assets or more than 10% of the outstanding voting securities of the issuer; and

no more than 25% of the value of our assets is invested in (i) the securities, other than U.S. government securities or securities of other RICs, of one issuer, (ii) the securities of two or more issuers that are controlled, as determined under applicable tax rules, by us and that are engaged in the same or similar or related trades or businesses or (iii) the securities of one or more qualified publicly traded partnerships.

We may be required to recognize taxable income in circumstances in which we do not receive cash. For example, if we hold debt obligations that are treated under applicable tax rules as having original issue discount (such as debt instruments with PIK interest or, in certain cases, increasing interest rates or debt instruments issued with warrants), we must include in income each year a portion of the original issue discount that accrues over the life of the obligation, regardless of whether cash representing such income is received by us in the same

102

taxable year. Because any original issue discount accrued will be included in our investment company taxable income for the year of accrual, we may be required to make a distribution to our stockholders in order to satisfy the Annual Distribution Requirement, even though we will not have received any corresponding cash amount.

Because we may use debt financing, we will be subject to certain asset coverage ratio requirements under the 1940 Act and financial covenants under loan and credit agreements that could, under certain circumstances, restrict us from making distributions necessary to satisfy the Annual Distribution Requirement. If we are unable to obtain cash from other sources or are otherwise limited in our ability to make distributions, we could fail to qualify for RIC tax treatment and thus become subject to corporate-level income tax.

Certain of our investment practices may be subject to special and complex U.S. federal income tax provisions that may, among other things: (i) disallow, suspend or otherwise limit the allowance of certain losses or deductions; (ii) convert lower taxed long-term capital gain into higher taxed short-term capital gain or ordinary income; (iii) convert an ordinary loss or a deduction into a capital loss (the deductibility of which is more limited); (iv) cause us to recognize income or gain without a corresponding receipt of cash; (v) adversely affect the time as to when a purchase or sale of securities is deemed to occur; (vi) adversely alter the characterization of certain complex financial transactions; and (vii) produce income that will not be qualifying income for purposes of the 90% gross income test described above. We will monitor our transactions and may make certain tax elections in order to mitigate the potential adverse effect of these provisions.

Gain or loss realized by us from the sale or exchange of warrants acquired by us as well as any loss attributable to the lapse of such warrants generally will be treated as capital gain or loss. The treatment of such gain or loss as long-term or short-term will depend on how long we held a particular warrant. Upon the exercise of a warrant acquired by us, our tax basis in the stock purchased under the warrant will equal the sum of the amount paid for the warrant plus the strike price paid on the exercise of the warrant. Except as set forth below in Failure to Qualify as a Regulated Investment Company, the remainder of this discussion assumes we will qualify as a RIC for each taxable year.

Taxation of U.S. Stockholders

Distributions by us generally will be taxable to U.S. stockholders as ordinary income or capital gains. Distributions of our investment company taxable income will be taxable as ordinary income to U.S. stockholders to the extent of our current or accumulated earnings and profits, whether paid in cash or reinvested in additional common stock. Distributions of our net capital gains (that is, the excess of our realized net long-term capital gains in excess of realized net short-term capital losses) properly reported by us as capital gain dividends will be taxable to a U.S. stockholder as long-term capital gains, regardless of the U.S. stockholder s holding period for its common stock and regardless of whether paid in cash or reinvested in additional common stock. For taxable years beginning on or before December 31, 2012, distributions of investment company taxable income that are reported by us as being derived from qualified dividend income will be taxed in the hands of non-corporate stockholders at the rates applicable to long-term capital gain, provided that holding period and other requirements are met by both the stockholders and us. Dividends distributed by us will generally not be attributable to qualified dividend income. Distributions in excess of our current and accumulated earnings and profits first will reduce a U.S. stockholder s adjusted tax basis in such U.S. stockholder s common stock and, after the adjusted basis is reduced to zero, will constitute capital gains to such U.S. stockholder. For a summary of the tax rates applicable to capital gains, including capital gain dividends, see the discussion below.

Under the dividend reinvestment plan, if a U.S. stockholder owns shares of common stock registered in its own name, the U.S. stockholder will have all cash distributions automatically reinvested in additional shares of common stock unless the U.S. stockholder opts out of our dividend reinvestment plan by delivering a written notice to our dividend paying agent prior to the record date of the next dividend or distribution. See Dividend Reinvestment Plan. Any distributions reinvested under the plan will nevertheless remain taxable to the U.S. stockholder. The U.S. stockholder will have an adjusted basis in the additional common shares purchased

through the plan equal to the amount of cash they would have received if they had elected to receive the distribution in cash, or the fair market value of the distributed shares if such shares have a fair market value equal to or greater than net asset value. The additional shares will have a new holding period commencing on the day following the day on which the shares are credited to the U.S. stockholder s account.

Although we currently intend to distribute realized net capital gains (i.e., net realized long-term capital gains in excess of net realized short-term capital losses), if any, at least annually, we may in the future decide to retain some or all of our net capital gains, but to designate the retained amount as a deemed distribution. In that case, among other consequences, we will pay corporate-level tax on the retained amount, each U.S. stockholder will be required to include its share of the deemed distribution in income as if it had been actually distributed to the U.S. stockholder, and the U.S. stockholder will be entitled to claim a credit or refund equal to its allocable share of the corporate-level tax we pay on the retained capital gain. The amount of the deemed distribution net of such tax will be added to the U.S. stockholder s cost basis for its common stock. Since we expect to pay tax on any retained capital gains at our regular corporate capital gain tax rate, and since that rate is in excess of the maximum rate currently payable by non-corporate U.S. stockholders on long-term capital gains, the amount of tax that non-corporate U.S. stockholders will be treated as having paid will exceed the tax they owe on the capital gain dividend. Such excess generally may be claimed as a credit or refund against the U.S. stockholder s other U.S. federal income tax obligations. A U.S. stockholder that is not subject to U.S. federal income tax or otherwise required to file a U.S. federal income tax return would be required to file a U.S. federal income tax return on the appropriate form in order to claim a refund for the taxes we paid. In order to utilize the deemed distribution approach, we must provide written notice to our stockholders prior to the expiration of 60 days after the close of the relevant tax year.

As a RIC, we will be subject to the alternative minimum tax (AMT), but any items that are treated differently for AMT purposes must be apportioned between us and our stockholders and this may affect the stockholders. AMT liabilities. Although regulations explaining the precise method of apportionment have not yet been issued by the Internal Revenue Service, we intend in general to apportion these items in the same proportion that dividends paid to each stockholder bear to our taxable income (determined without regard to the dividends paid deduction), unless we determine that a different method for a particular item is warranted under the circumstances.

For purposes of determining (i) whether the Annual Distribution Requirement is satisfied for any year and (ii) the amount of dividends paid for that year, we may, under certain circumstances, elect to treat a dividend that is paid during the following taxable year as if it had been paid during the taxable year in question. If we make such an election, the U.S. stockholder generally will still be treated as receiving the dividend in the taxable year in which the distribution is made. However, any dividend declared by us in October, November, or December of any calendar year, payable to stockholders of record on a specified date in such a month and actually paid during January of the following year, will be treated as if it had been received by our U.S. stockholders on December 31 of the year in which the dividend was declared.

You should consider the tax implications of buying common stock just prior to a distribution. Even if the price of the common stock includes the amount of the forthcoming distribution, and the distribution economically represents a return of your investment, you will be taxed upon receipt of the distribution and will not be entitled to offset the distribution against the tax basis in your common stock.

You may recognize taxable gain or loss if you sell or exchange your common stock. The amount of the gain or loss will be measured by the difference between your adjusted tax basis in your common stock and the amount of the proceeds you receive in exchange for such stock. Any gain or loss arising from the sale or exchange of our common stock (or, in the case of distributions in excess of the sum of our current and accumulated earnings and profits and your tax basis in the stock, treated as arising from the sale or exchange of our common stock) generally will be a capital gain or loss if the common stock is held as a capital asset. This capital gain or loss normally will be treated as a long-term capital gain or loss if you have held your common stock for more than

104

one year. Otherwise, it will be classified as short-term capital gain or loss. However, any capital loss arising from the sale or exchange of common stock held for six months or less generally will be treated as a long-term capital loss to the extent of the amount of capital gain dividends received, or treated as deemed distributed, with respect to such stock. For this purpose, certain special rules, including rules relating to periods when your risk of loss with respect to your common stock has been diminished, generally apply in determining the holding period of such stock. The ability to deduct capital losses may be subject to other limitations under the Code.

In addition, all or a portion of any loss recognized upon a disposition of shares of our common stock may be disallowed if other shares of our common stock are purchased (whether through reinvestment of distributions or otherwise) within 30 days before or after the disposition. In such a case, the basis of the newly purchased shares will be adjusted to reflect the disallowed loss. In general, individual U.S. stockholders currently are subject to a maximum U.S. federal income tax rate of 15% (20% for years beginning after December 31, 2012) on their net capital gain, i.e., the excess of net long-term capital gain over net short-term capital loss for a taxable year, including a long-term capital gain derived from an investment in our common stock. In addition, for taxable years beginning after December 31, 2012, individuals with income in excess of \$200,000 (\$250,000 in the case of married individuals filing jointly or \$125,000 in the case of married individuals filing separately) and certain estates and trusts are subject to an additional 3.8% tax on their net investment income, which generally includes net income from interest, dividends, annuities, royalties, and rents, and net capital gains (other than certain amounts earned from trades or businesses). Corporate U.S. stockholders currently are subject to U.S. federal income tax on net capital gain at the maximum 35% rate also applied to ordinary income. Dividends distributed by us to corporate stockholders generally will not be eligible for the dividends-received deduction. Tax rates imposed by states and local jurisdictions on capital gain and ordinary income may differ.

We will send to each of our U.S. stockholders, as promptly as possible after the end of each calendar year, a report detailing the amounts includible in such U.S. stockholder s taxable income for such year as ordinary income, long-term capital gain and qualified dividend income, if any. In addition, the U.S. federal tax status of each year s distributions generally will be reported to the Internal Revenue Service. Distributions may also be subject to additional state, local, and foreign taxes depending on a U.S. stockholder s particular situation.

Backup withholding may apply to distributions on the common stock with respect to certain non-exempt U.S. stockholders. Such U.S. stockholders generally will be subject to backup withholding unless the U.S. stockholder provides its correct taxpayer identification number and certain other information, certified under penalties of perjury, to the dividend paying agent, or otherwise establishes an exemption from backup withholding. Any amount withheld under backup withholding is allowed as a credit against the U.S. stockholder s U.S. federal income tax liability, provided the proper information is provided to the Internal Revenue Service.

Taxation of Non-U.S. Stockholders

Whether an investment in our common stock is appropriate for a non-U.S. stockholder will depend upon that stockholder s particular circumstances. Non-U.S. stockholders should consult their tax advisors before investing in our common stock.

Distributions of our investment company taxable income to stockholders that are non-U.S. stockholders will currently be subject to withholding of U.S. federal income tax at a 30% rate (or lower rate provided by an applicable treaty) to the extent of our current and accumulated earnings and profits unless the distributions are effectively connected with a U.S. trade or business of the non-U.S. stockholders, and, if an income tax treaty applies, attributable to a permanent establishment in the United States. In that case, the distributions will be subject to U.S. federal income tax at the ordinary income rates applicable to U.S. stockholders and we will not have to withhold U.S. federal withholding tax if the non-U.S. stockholder complies with applicable certification and disclosure requirements. Special certification requirements apply to a non-U.S. stockholder that is a foreign partnership or a foreign trust and such entities are urged to consult their own tax advisors.

105

In addition, for taxable years beginning prior to January 1, 2012, U.S. source withholding taxes were not imposed on dividends paid by us to the extent the dividends were reported as interest-related dividends or short-term capital gain dividends. Under this exemption, interest-related dividends and short-term capital gain dividends generally represented distributions of interest or short-term capital gains that would not have been subject to U.S. withholding tax at the source if they had been received directly by a foreign person, and that satisfied certain other requirements. No assurance can be given, however, as to whether this exemption will be extended for tax years beginning on or after January 1, 2012 or whether any of our distributions will be reported as eligible for this exemption (if extended) from withholding tax.

Actual or deemed distributions of our net capital gains to a stockholder that is a non-U.S. stockholder, and gains realized by a non-U.S. stockholder upon the sale or redemption of our common stock, will not be subject to U.S. federal income tax unless the distributions or gains, as the case may be, are effectively connected with a U.S. trade or business of the non-U.S. stockholder and, if an income tax treaty applies, are attributable to a permanent establishment maintained by the non-U.S. stockholder in the United States, or, in the case of an individual, the non-U.S. stockholder was present in the United States for 183 days or more during the taxable year and certain other conditions are met.

If we distribute our net capital gains in the form of deemed rather than actual distributions, a non-U.S. stockholder will be entitled to a U.S. federal income tax credit or tax refund equal to the stockholder s allocable share of the corporate-level tax we pay on the capital gains deemed to have been distributed; however, in order to obtain the refund, the non-U.S. stockholder must obtain a U.S. taxpayer identification number and file a U.S. federal income tax return even if the non-U.S. stockholder would not otherwise be required to obtain a U.S. taxpayer identification number or file a U.S. federal income tax return.

For a corporate non-U.S. stockholder, distributions (both actual and deemed), and gains realized upon the sale or redemption of our common stock that are effectively connected to a U.S. trade or business may, under certain circumstances, be subject to an additional branch profits tax at a 30% rate (or at a lower rate if provided for by an applicable treaty). Accordingly, investment in our stock may not be appropriate for a non-U.S. stockholder.

Under our dividend reinvestment plan, if a non-U.S. stockholder owns shares of common stock registered in its own name, the non-U.S. stockholder will have all cash distributions automatically reinvested in additional shares of common stock unless it opts out of our dividend reinvestment plan by delivering a written notice to our dividend paying agent prior to the record date of the next dividend or distribution. See Dividend Reinvestment Plan. If the distribution is a distribution of our investment company taxable income, is not reported by us as a short-term capital gains dividend or interest-related dividend and it is not effectively connected with a U.S. trade or business of the non-U.S. stockholder (or, if a treaty applies, is not attributable to a permanent establishment), the amount distributed (to the extent of our current and accumulated earnings and profits) will be subject to withholding of U.S. federal income tax at a 30% rate (or lower rate provided by an applicable treaty) and only the net after-tax amount will be reinvested in common shares. If the distribution is effectively connected with a U.S. trade or business of the non-U.S. stockholder, generally the full amount of the distribution will be reinvested in the plan and will nevertheless be subject to U.S. federal income tax at the ordinary income rates applicable to U.S. persons. The non-U.S. stockholder will have an adjusted basis in the additional common shares purchased through the plan equal to the amount of cash that they would have received if they had elected to receive the distribution in cash, or the fair market value of the distributed shares if such shares have a fair market value equal to or greater than net asset value. The additional shares will have a new holding period commencing on the day following the day on which the shares are credited to the non-U.S. stockholder s account.

Recently enacted legislation generally imposes a 30% withholding tax on payments of certain types of income to foreign financial institutions that fail to enter into an agreement with the United States Treasury to report certain required information with respect to accounts held by United States persons (or held by foreign entities that have U.S. persons as substantial owners). The types of income subject to the tax include U.S. source

106

interest and dividends paid after December 31, 2013, and the gross proceeds from the sale of any property that could produce U.S. source interest or dividends received after December 31, 2014. The information required to be reported includes the identity and taxpayer identification number of each account holder that is a U.S. person and transaction activity within the holder s account. In addition, subject to certain exceptions, this legislation also imposes a 30% withholding on payments to foreign entities that are not financial institutions unless the foreign entity certifies that it does not have a greater than 10% U.S. owner or provides the withholding agent with identifying information on each greater than 10% U.S. owner. When these provisions become effective, depending on the status of a Non-U.S. Holder and the status of the intermediaries through which they hold their units, Non-U.S. Holders could be subject to this 30% withholding tax with respect to distributions on their units and proceeds from the sale of their units. Under certain circumstances, a Non-U.S. Holder might be eligible for refunds or credits of such taxes.

A non-U.S. stockholder who is a nonresident alien individual, and who is otherwise subject to withholding of U.S. federal income tax, may be subject to information reporting and backup withholding of U.S. federal income tax on dividends unless the non-U.S. stockholder provides us or the dividend paying agent with an Internal Revenue Service Form W-8BEN (or an acceptable substitute form) or otherwise meets documentary evidence requirements for establishing that it is a non-U.S. stockholder or the non-U.S. stockholder otherwise establishes an exemption from backup withholding.

You are urged to consult your own tax advisor regarding the specific tax consequences of the purchase, ownership and sale of our common stock.

Failure to Qualify as a Regulated Investment Company

If we were unable to qualify for treatment as a RIC, we would be subject to tax on all of our taxable income at regular corporate rates. We would not be able to deduct distributions to stockholders, nor would they be required to be made. Such distributions would be taxable to our stockholders as dividends and, if made in a taxable year beginning on or before December 31, 2012 and provided certain holding period and other requirements were met, could qualify for treatment as qualified dividend income in the hands of non-corporate stockholders (and thus eligible for the current 15% maximum rate) to the extent of our current and accumulated earnings and profits. Subject to certain limitations under the Code, corporate distributees would be eligible for the dividends received deduction. Distributions in excess of our current and accumulated earnings and profits would be treated first as a return of capital to the extent of the stockholder s tax basis, and any remaining distributions would be treated as a capital gain. To requalify as a RIC in a subsequent taxable year, we would be required to satisfy the RIC qualification requirements for that year and dispose of any earnings and profits from any year in which we failed to qualify as a RIC. Subject to a limited exception applicable to RICs that qualified as such under Subchapter M of the Code for at least one year prior to disqualification and that requalify as a RIC no later than the second year following the non-qualifying year, we could be subject to tax on any unrealized net built-in gains in the assets held by us during the period in which we failed to qualify as a RIC that are recognized within the subsequent 10 years, unless we made a special election to pay corporate-level tax on such built-in gain at the time of our requalification as a RIC.

107

SALES OF COMMON STOCK BELOW NET ASSET VALUE

At our 2012 Annual Stockholders Meeting, subject to certain determinations required to be made by our board of directors, our stockholders approved our ability to sell or otherwise issue shares of our common stock, not exceeding 25% of our then outstanding common stock immediately prior to each such offering, at a price below the then current net asset value per share during a period beginning on May 3, 2012 and expiring on the earlier of the one-year anniversary of the date of the 2012 Annual Stockholders Meeting and the date of our 2013 Annual Stockholders Meeting, which is expected to be held in May 2013 (the Stockholder Approval). However, notwithstanding Stockholder Approval, since our initial public offering on February 9, 2010, we have not sold any shares of our common stock at a price below our then current net asset value per share.

In order to sell shares of common stock pursuant to this authorization, no further authorization from our stockholders will need to be solicited, but a majority of our directors who have no financial interest in the sale and a majority of our independent directors will have to (a) find that the sale is in our best interests and in the best interests of our stockholders and (b) in consultation with any underwriter or underwriters of the offering, make a good faith determination as of a time either immediately prior to the first solicitation by us or on our behalf of firm commitments to purchase such shares of common stock, or immediately prior to the issuance of such common stock, that the price at which such shares of common stock are to be sold is not less than a price which closely approximates the market value of those shares of common stock, less any distributing commission or discount.

Any offering of common stock below its net asset value per share will be designed to raise capital for investment in accordance with our investment objective.

In making a determination that an offering of common stock below its net asset value per share is in our and our stockholders best interests, our board of directors will consider a variety of factors including:

the effect that an offering below net asset value per share would have on our stockholders, including the potential dilution to the net asset value per share of our common stock our stockholders would experience as a result of the offering;

the amount per share by which the offering price per share and the net proceeds per share are less than our most recently determined net asset value per share;

the relationship of recent market prices of par common stock to net asset value per share and the potential impact of the offering on the market price per share of our common stock;

whether the estimated offering price would closely approximate the market value of shares of our common stock;

the potential market impact of being able to raise capital during the current financial market difficulties;

the nature of any new investors anticipated to acquire shares of our common stock in the offering;

the anticipated rate of return on and quality, type and availability of investments; and

the leverage available to us.

Our board of directors will also consider the fact that sales of shares of common stock at a discount will benefit our investment adviser as the investment adviser will earn additional investment management fees on the proceeds of such offerings, as it would from the offering of any other of our securities or from the offering of common stock at a premium to net asset value per share.

We will not sell shares of our common stock under this prospectus or an accompanying prospectus supplement pursuant to the Stockholder Approval without first filing a new post-effective amendment to the registration statement if the cumulative dilution to our net asset value per share from offerings under the registration statement, as amended by any post-effective amendments, exceeds 15%. This would be measured separately for each offering pursuant to the registration statement, as amended by any post-effective

108

amendments, by calculating the percentage dilution or accretion to aggregate net asset value from that offering and then summing the percentage from each offering. For example, if our most recently determined NAV per share at the time of the first offering is \$23.00 and we have 37 million shares outstanding, the sale of 9.25 million shares at net proceeds to us of \$11.50 per share (a 50% discount) would produce dilution of 10.0%. If we subsequently determined that our NAV per share increased to \$24.00 on the then 46.25 million shares outstanding and then made an additional offering, we could, for example, sell approximately an additional 5.15 million shares at net proceeds to us of \$12.00 per share, which would produce dilution of 5.0%, before we would reach the aggregate 15% limit. If we file a new post-effective amendment, the threshold would reset.

In addition, it should be noted that under the Stockholder Approval the maximum number of shares issuable below NAV per share that could result in such dilution is limited to 25% of our then outstanding common stock. As a result, the maximum amount of dilution to existing stockholders under the Stockholder Approval will be limited to no more than 20% of our then current NAV per share, assuming we were to issue the maximum number of shares at no more than par value, or \$0.01 per share.

Sales by us of our common stock at a discount from net asset value per share pose potential risks for our existing stockholders whether or not they participate in the offering, as well as for new investors who participate in the offering. Any sale of common stock at a price below net asset value per share would result in an immediate dilution to existing common stockholders who do not participate in such sale on at least a pro-rata basis. See Risk Factors Risks Relating to an Investment in Our Securities The net asset value per share of our common stock may be diluted if we sell shares of our common stock in one or more offerings at prices below the then current net asset value per share of our common stock or securities to subscribe for or convertible into shares of our common stock.

The following three headings and accompanying tables explain and provide hypothetical examples on the impact of an offering of our common stock at a price less than net asset value per share on three different types of investors:

existing stockholders who do not purchase any shares in the offering;

existing stockholders who purchase a relatively small amount of shares in the offering or a relatively large amount of shares in the offering; and

new investors who become stockholders by purchasing shares in the offering.

Impact On Existing Stockholders Who Do Not Participate in the Offering

Our current stockholders who do not participate in an offering below net asset value per share or who do not buy additional shares in the secondary market at the same or lower price as we obtain in the offering (after expenses and commissions) face the greatest potential risks. These stockholders will experience an immediate dilution in the net asset value of the shares of common stock they hold and their net asset value per share. These stockholders will also experience a disproportionately greater decrease in their participation in our earnings and assets and their voting power than the increase we will experience in our assets, potential earning power and voting interests due to such offering. These stockholders may also experience a decline in the market price of their shares, which often reflects to some degree announced or potential increases and decreases in net asset value per share. This decrease could be more pronounced as the size of the offering and level of discounts increases. Further, if current stockholders do not purchase any shares to maintain their percentage interest, regardless of whether such offering is above or below the then current net asset value, their voting power will be diluted.

The following chart illustrates the level of net asset value dilution that would be experienced by a nonparticipating stockholder in three different hypothetical offerings of different sizes and levels of discount from net asset value per share. It is not possible to predict the level of market price decline that may occur.

109

The examples assume that the issuer has 30 million shares outstanding, \$600 million in total assets and \$150 million in total liabilities. The current net asset value and net asset value per share are thus \$450 million and \$15.00. The chart illustrates the dilutive effect on Stockholder A of (a) an offering of 1.5 million shares of common stock (5% of the outstanding shares) at \$14.25 per share after offering expenses and commissions (a 5% discount from net asset value), (b) an offering of 3 million shares of common stock (10% of the outstanding shares) at \$13.50 per share after offering expenses and commissions (a 10% discount from net asset value), (c) an offering of 6 million shares of common stock (20% of the outstanding shares) at \$12.00 per share after offering expenses and commissions (a 20% discount from net asset value), and (d) an offering of 7.5 million shares of common stock (25% of the outstanding shares) at \$0.01 per share, the par value of our common stock (a 100% discount from net asset value). The prospectus supplement pursuant to which any discounted offering is made will include a chart based on the actual number of shares of common stock in such offering and the actual discount to the most recently determined net asset value. For example, if we issue 9,152,010 shares of our common stock (25% of our currently outstanding shares) at \$0.01 per share, the par value of our common stock (a 100% discount from net asset value), then our net asset value per share following such offering will be \$18.14, which will reflect a 20.00% decrease in net asset value per share to those stockholders who do not participate in this offering. It is not possible to predict the level of market price decline that may occur.

			Example 1 5% Offering at 5% Discount		Example 2 10% Offering at 10% Discount				Example 20% Offerin 20% Disco	ng at ount	Example 4 25% Offering at 100% Discount			
	Prio	r to Sale	F	ollowing Sale	% Change	l	Following Sale	% Change	F	Following Sale	% Change]	Following Sale	% Change
Offering Price					6 .									g .
Price per Share to Public			\$	22.68		\$	21.49		\$	19.10		\$	0.01	
Net Proceeds per Share to														
Issuer			\$	21.55		\$	20.41		\$	18.14		\$	0.01	
Decrease to Net Asset Value														
Total Shares Outstanding		,608,038		8,438,440	5.00%		40,268,842	10.00%		43,929,646	20.00%		45,760,048	25.00%
Net Asset Value per Share	\$	22.68	\$	22.63	(0.24)%	\$	22.47	(0.91)%	\$	21.92	(3.33)%	\$	18.15	(19.99)%
Dilution to														
Nonparticipating														
Stockholder														
Shares Held by		26.600		26.600	C.		26.600	61		26.600	C1		26.600	61
Stockholder A		36,608		36,608	%		36,608	%		36,608	%		36,608	%
Percentage Held by Stockholder A		0.10%		0.10%	(4.76)%		0.09%	(9.09)%		0.08%	(16.67)%		0.08%	(20.00)%
Total Net Asset Value		0.10%		0.10%	(4.70)%		0.09%	(9.09)%		0.08%	(10.07)%		0.08%	(20.00)%
Held by Stockholder A	\$	830,270	\$	828,293	(0.24)%	¢	822,722	(0.91)%	¢	802,595	(3.33)%	¢	664,289	(19.99)%
Total Investment by	φ	630,270	Ψ	020,293	(0.24) /	φ	622,722	(0.91) //	φ	802,393	(3.33) //	φ	004,289	(19.99) //
Stockholder A (Assumed														
to be Current NAV per														
Share)	\$	830,270	\$	830,270		\$	830,270		\$	830,270		\$	830,270	
Total Dilution to	Ψ	000,270	Ψ	050,270		Ψ	020,270		Ψ	000,270		Ψ	050,270	
Stockholder A (Total Net														
Asset Value Less Total														
Investment)			\$	(1,977)		\$	(7,548)		\$	(27,676)		\$	(165,981)	
Investment per Share Held														
by Stockholder A														
(Assumed to be NAV per														
Share on Shares Held Prior														
to Sale)	\$	22.68	\$	22.68		\$	22.68		\$	22.68		\$	22.68	
Net Asset Value per Share			_			_			_			_		
Held by Stockholder A			\$	22.63		\$	22.47		\$	21.92		\$	18.15	
Dilution per Share Held by														
Stockholder A (Net Asset Value per Share Less														
Investment per Share)			\$	(0.05)		\$	(0.21)		\$	(0.76)		\$	(4.53)	
Percentage Dilution to			Ф	(0.03)		φ	(0.21)		Φ	(0.70)		φ	(4.33)	
Stockholder A (Dilution														
per Share Divided by														
Investment per Share)					(0.24)%			(0.91)%			(3.33)%			(19.99)%
					()/			()/			(/ / -			(//-

110

Impact On Existing Stockholders Who Do Participate in the Offering

Our existing stockholders who participate in an offering below net asset value per share or who buy additional shares in the secondary market at the same or lower price as we obtain in the offering (after expenses and commissions) will experience the same types of net asset value dilution as the nonparticipating stockholders, although at a lower level, to the extent they purchase less than the same percentage of the discounted offering as their interest in shares of our common stock immediately prior to the offering. The level of net asset value dilution will decrease as the number of shares such stockholders purchase increases. Existing stockholders who buy more than such percentage will experience net asset value dilution but will, in contrast to existing stockholders who purchase less than their proportionate share of the offering, experience accretion in net asset value per share over their investment per share and will also experience a disproportionately greater increase in their participation in our earnings and assets and their voting power than our increase in assets, potential earning power and voting interests due to such offering. The level of accretion will increase as the excess number of shares such stockholder purchases increases. Even a stockholder who over-participates will, however, be subject to the risk that we may make additional discounted offerings in which such stockholder does not participate, in which case such a stockholder will experience net asset value dilution as described above in such subsequent offerings. These stockholders may also experience a decline in the market price of their shares, which often reflects to some degree announced or potential increases and decreases in net asset value per share. This decrease could be more pronounced as the size of the offering and level of discounts increases.

The following chart illustrates the level of dilution and accretion in the hypothetical 20% discount offering from the prior chart (Example 3) for a stockholder that acquires shares equal to (a) 50% of its proportionate share of the offering (*i.e.*, 3,000 shares, which is 0.05% of an offering of 6 million shares) rather than its 0.10% proportionate share and (b) 150% of such percentage (i.e. 9,000 shares, which is 0.15% of an offering of 6 million shares rather than its 0.10% proportionate share). The prospectus supplement pursuant to which any discounted offering is made will include a chart for these examples based on the actual number of shares in such offering and the actual discount from the most recently determined net asset value per share. It is not possible to predict the level of market price decline that may occur.

				50% Particip	ation	150% Participation				
			Following		%]	Following	%		
	Pr	ior to Sale		Sale	Change		Sale	Change		
Offering Price										
Price per Share to Public			\$	19.10		\$	19.10			
Net Proceeds per Share to Issuer			\$	18.14		\$	18.14			
Decrease/Increase to Net Asset Value										
Total Shares Outstanding	3	6,608,038	4	3,929,646	20.00%	4	43,929,646	20.00%		
Net Asset Value per Share	\$	22.68	\$	21.92	(3.33)%	\$	21.92	(3.33)%		
Dilution/Accretion to Participating Stockholder										
Shares Held by Stockholder A		36,608		40,269	10.00%		47,590	30.00%		
Percentage Held by Stockholder A		0.10%		0.09%	(8.33)%		0.11%	8.33%		
Total Net Asset Value Held by Stockholder A	\$	830,270	\$	882,854	6.33%	\$	1,043,373	25.67%		
Total Investment by Stockholder A (Assumed to be										
Current NAV per Share on Shares Held Prior to										
Sale)			\$	900,188		\$	1,040,023			
Total Dilution/Accretion to Stockholder A (Total										
Net Asset Value Less Total Investment)			\$	(17,334)		\$	3,350			
Investment per Share Held by Stockholder A				, ,						
(Assumed to be Net Asset Value on Shares Held										
Prior to Sale)	\$	22.68	\$	22.35	(1.44)%	\$	21.85	(3.64)%		
Net Asset Value per Share Held by Stockholder A			\$	21.92	, , ,	\$	21.92	, ,		
Dilution/Accretion per Share Held by Stockholder A										
(Net Asset Value per Shares Less Investment per										
Share)			\$	(0.43)		\$	0.07			
Percentage Dilution/Accretion to Stockholder A										
(Dilution per Share Divided by Investment per										
Share)					(1.96)%			0.32%		
					(1.70)/0			0.02,0		

111

Impact On New Investors

Investors who are not currently stockholders and who participate in an offering of shares of our common stock below net asset value, but whose investment per share is greater than the resulting net asset value per share due to selling compensation and expenses paid by the Company, will experience an immediate decrease, although small, in the net asset value of their shares and their net asset value per share compared to the price they pay for their shares. Investors who are not currently stockholders and who participate in an offering of shares of our common stock below net asset value per share and whose investment per share is also less than the resulting net asset value per share due to selling compensation and expenses paid by the Company being significantly less than the discount per share, will experience an immediate increase in the net asset value of their shares and their net asset value per share compared to the price they pay for their shares. These investors will experience a disproportionately greater participation in our earnings and assets and their voting power than our increase in assets, potential earning power and voting interests due to such offering. These investors will, however, be subject to the risk that we may make additional discounted offerings in which such new stockholder does not participate, in which case such new stockholder will experience dilution as described above in such subsequent offerings. These investors may also experience a decline in the market price of their shares, which often reflects to some degree announced or potential increases and decreases in net asset value per share. This decrease could be more pronounced as the size of the offering and level of discounts increases.

The following chart illustrates the level of dilution or accretion for new investors that would be experienced by a new investor in the same hypothetical 5%, 10%, 20% and 25% discounted offerings as described in the first chart above. The illustration is for a new investor who purchases the same percentage (0.10%) of the shares in the offering as Stockholder A in the prior examples held immediately prior to the offering. The prospectus supplement pursuant to which any discounted offering is made will include a chart for these examples based on the actual number of shares in such offering and the actual discount from the most recently determined net asset value per share. It is not possible to predict the level of market price decline that may occur.

112

		Example 1 5% Offering at 5% Discount				Example 10% Offerin 10% Discou	g at	Example 3 20% Offering at 20% Discount				Example 4 25% Offering at 100% Discount		
	Prior to Sale	F	ollowing Sale	% Change		Following Sale	% Change	F	Following Sale	% Change]	Following Sale	% Change	
Price per Share to Public		\$	22.68	g .	\$	21.49	g .	\$	19.10	g -	\$	0.01	g -	
Net Proceeds per		ф	22.08		Ф	21.49		Ф	19.10		Ф	0.01		
Share to Issuer		\$	21.55		\$	20.41		\$	18.14		\$	0.01		
Total Shares														
Outstanding	36,608,038	3	8,438,440	5.00%		40,268,842	10.00%	4	3,929,646	20.00%	4	45,760,048	25.00%	
Net Asset Value														
per Share	\$ 22.68	\$	22.63	(0.24)%	\$	22.47	(0.91)%	\$	21.92	(3.33)%	\$	18.15	(19.99)%	
Dilution/Accretion														
to New Investor A														
Shares Held by Investor A			1,830			3,661			7,322			9,152		
Percentage Held by			1,650			3,001			1,322			9,132		
Stockholder A			0.00%			0.01%			0.02%			0.02%		
Total Net Asset			0.0076			0.0170			0.0276			0.0270		
Value Held by														
Investor A		\$	41,415		\$	82,272		\$	160,519		\$	166,072		
Total Investment			, -						, .			,		
by Investor A (At														
Price to Public)	\$	\$	41,514		\$	78,657		\$	139,835		\$	92		
Total Dilution/Accretion to Investor A (Total Net Asset Value Less Total														
Investment) Investment per		\$	(99)		\$	3,615		\$	20,684		\$	165,981		
Share Held by Investor A	\$	\$	22.68		\$	21.49		\$	19.10		\$	0.01		
Net Asset Value	φ	φ	22.00		φ	21.49		φ	19.10		φ	0.01		
per Share Held by														
Investor A		\$	22.63		\$	22.47		\$	21.92		\$	18.15		
Dilution/Accretion per Share Held by Investor A (Net Asset Value per Share Less Investment per			(0.05)			0.00								
Share) Percentage Dilution/Accretion to Investor A (Dilution per Share Divided by Investment per Share)		\$	(0.05)	(0.24)%	\$	0.99	4.60%	\$	2.83	14.79%	\$	18.14	181,360%	
,				, , , , ,									,	

ISSUANCE OF WARRANTS OR SECURITIES TO SUBSCRIBE FOR OR CONVERTIBLE INTO SHARES OF OUR COMMON STOCK

At our 2011 Annual Stockholders Meeting, our stockholders authorized us to sell or otherwise issue warrants or securities to subscribe for or convertible into shares of our common stock, not exceeding 25% of our then outstanding common stock, at an exercise or conversion price that, at the date of issuance, will not be less than the market value per share of our common stock. Such authorization has no expiration. Any exercise of warrants or securities to subscribe for or convertible into shares of our common stock at an exercise or conversion price that is below net asset value at the time of such exercise or conversion would result in an immediate dilution to existing common stockholders. This dilution would include reduction in net asset value as a result of the proportionately greater decrease in the stockholders interest in our earnings and assets and their voting interest than the increase in our assets resulting from such offering.

In order to sell or issue warrants or securities to subscribe for or convertible into shares of our common stock, (a) the exercise, conversion or subscription rights in such securities must expire by their terms within 10 years, (b) with respect to any warrants, options or rights to subscribe or convert to our common stock that are issued along with other securities, such warrants, options or rights must not be separately transferable, (c) the exercise or conversion price of such securities must not be less than the greater of the market value per share of our common stock and the net asset value per share of our common stock at the date of issuance of such securities, (d) the issuance of such securities must be approved by a majority of the board of directors who have no financial interest in the transaction and a majority of the non-interested directors on the basis that such issuance is in the best interests of the Company and its stockholders and (e) the number of shares of our common stock that would result from the exercise or conversion of such securities and all other securities convertible, exercisable or exchangeable into shares of our common stock at such time.

114

DESCRIPTION OF OUR CAPITAL STOCK

The following description is based on relevant portions of the Maryland General Corporation Law and on our charter and bylaws. This summary is not necessarily complete, and we refer you to the Maryland General Corporation Law and our charter and bylaws for a more detailed description of the provisions summarized below.

Stock

The authorized stock of Solar Capital Ltd. consists of 200,000,000 shares of stock, par value \$0.01 per share, all of which are initially designated as common stock. Our common stock is listed on the NASDAQ Global Select Market under the ticker symbol SLRC . There are no outstanding options or warrants to purchase our stock. No stock has been authorized for issuance under any equity compensation plans. Under Maryland law, our stockholders generally are not personally liable for our debts or obligations.

The following are our outstanding classes of securities as of July 3, 2012:

			(4)
			Amount
			Outstanding
(1)	(2)	(3) Amount Held by	Exclusive of
	Amount	Us or for Our	Amounts Shown
Title of Class	Authorized	Account	Under(3)
Common stock	200,000,000		36,667,197

Under our charter our board of directors is authorized to classify and reclassify any unissued shares of stock into other classes or series of stock without obtaining stockholder approval. As permitted by the Maryland General Corporation Law, our charter provides that the board of directors, without any action by our stockholders, may amend the charter from time to time to increase or decrease the aggregate number of shares of stock or the number of shares of stock of any class or series that we have authority to issue.

Common Stock

All shares of our common stock have equal rights as to earnings, assets, voting, and dividends and, when they are issued, will be duly authorized, validly issued, fully paid and nonassessable. Distributions may be paid to the holders of our common stock if, as and when authorized by our board of directors and declared by us out of assets legally available therefor. Shares of our common stock have no preemptive, conversion or redemption rights and are freely transferable, except where their transfer is restricted by federal and state securities laws or by contract. In the event of our liquidation, dissolution or winding up, each share of our common stock would be entitled to share ratably in all of our assets that are legally available for distribution after we pay all debts and other liabilities and subject to any preferential rights of holders of our preferred stock, if any preferred stock is outstanding at such time. Each share of our common stock is entitled to one vote on all matters submitted to a vote of stockholders, including the election of directors. Except as provided with respect to any other class or series of stock, the holders of our common stock will possess exclusive voting power. There is no cumulative voting in the election of directors, which means that holders of a majority of the outstanding shares of common stock can elect all of our directors, and holders of less than a majority of such shares

will be unable to elect any director.

Preferred Stock

Our charter authorizes our board of directors to classify and reclassify any unissued shares of stock into other classes or series of stock, including preferred stock. The cost of any such reclassification would be borne by our existing common stockholders. Prior to issuance of shares of each class or series, the board of directors is required by Maryland law and by our charter to set the terms, preferences, conversion or other rights, voting powers, restrictions, limitations as to dividends or other distributions, qualifications and terms or conditions of

115

redemption for each class or series. Thus, the board of directors could authorize the issuance of shares of preferred stock with terms and conditions which could have the effect of delaying, deferring or preventing a transaction or a change in control that might involve a premium price for holders of our common stock or otherwise be in their best interest. You should note, however, that any issuance of preferred stock must comply with the requirements of the 1940 Act. The 1940 Act requires, among other things, that (1) immediately after issuance and before any dividend or other distribution is made with respect to our common stock and before any purchase of common stock is made, such preferred stock together with all other senior securities must not exceed an amount equal to 50% of our total assets after deducting the amount of such dividend, distribution or purchase price, as the case may be, and (2) the holders of shares of preferred stock, if any are issued, must be entitled as a class to elect two directors at all times and to elect a majority of the directors if dividends on such preferred stock are in arrears by two full years or more. Certain matters under the 1940 Act require the separate vote of the holders of any issued and outstanding preferred stock. For example, holders of preferred stock would vote separately from the holders of common stock on a proposal to cease operations as a BDC. We believe that the availability for issuance of preferred stock will provide us with increased flexibility in structuring future financings and acquisitions. However, we do not currently have any plans to issue preferred stock.

Limitation on Liability of Directors and Officers; Indemnification and Advance of Expenses

Maryland law permits a Maryland corporation to include in its charter a provision limiting the liability of its directors and officers to the corporation and its stockholders for money damages except for liability resulting from (a) actual receipt of an improper benefit or profit in money, property or services or (b) active and deliberate dishonesty established by a final judgment as being material to the cause of action. Our charter contains such a provision which eliminates directors—and officers—liability to the maximum extent permitted by Maryland law, subject to the requirements of the 1940 Act.

Our charter authorizes us, to the maximum extent permitted by Maryland law and subject to the requirements of the 1940 Act, to indemnify any present or former director or officer or any individual who, while serving as our director or officer and at our request, serves or has served another corporation, real estate investment trust, partnership, joint venture, trust, employee benefit plan or other enterprise as a director, officer, partner or trustee, from and against any claim or liability to which that person may become subject or which that person may incur by reason of his or her service in any such capacity and to pay or reimburse their reasonable expenses in advance of final disposition of a proceeding. Our bylaws obligate us, to the maximum extent permitted by Maryland law and subject to the requirements of the 1940 Act, to indemnify any present or former director or officer or any individual who, while serving as our director or officer and at our request, serves or has served another corporation, real estate investment trust, partnership, joint venture, trust, employee benefit plan or other enterprise as a director, officer, partner or trustee and who is made, or threatened to be made, a party to the proceeding by reason of his or her service in that capacity from and against any claim or liability to which that person may become subject or which that person may incur by reason of his or her service in any such capacity and to pay or reimburse his or her reasonable expenses in advance of final disposition of a proceeding. The charter and bylaws also permit us to indemnify and advance expenses to any person who served a predecessor of us in any of the capacities described above and any of our employees or agents or any employees or agents of our predecessor. In accordance with the 1940 Act, we will not indemnify any person for any liability to which such person would be subject by reason of such person s willful misfeasance, bad faith, gross negligence or reckless disregard of the duties involved in the

Maryland law requires a corporation (unless its charter provides otherwise, which our charter does not) to indemnify a director or officer who has been successful in the defense of any proceeding to which he or she is made, or threatened to be made, a party by reason of his or her service in that capacity. Maryland law permits a corporation to indemnify its present and former directors and officers, among others, against judgments, penalties, fines, settlements and reasonable expenses actually incurred by them in connection with any proceeding to which they may be made, or threatened to be made, a party by reason of their service in those or

116

other capacities unless it is established that (a) the act or omission of the director or officer was material to the matter giving rise to the proceeding and (1) was committed in bad faith or (2) was the result of active and deliberate dishonesty, (b) the director or officer actually received an improper personal benefit in money, property or services or (c) in the case of any criminal proceeding, the director or officer had reasonable cause to believe that the act or omission was unlawful. However, under Maryland law, a Maryland corporation may not indemnify for an adverse judgment in a suit by or in the right of the corporation or for a judgment of liability on the basis that a personal benefit was improperly received unless, in either case, a court orders indemnification, and then only for expenses. In addition, Maryland law permits a corporation to advance reasonable expenses to a director or officer in advance of final disposition of a proceeding upon the corporation of a verification by the director or officer of his or her good faith belief that he or she has met the standard of conduct necessary for indemnification by the corporation and (b) a written undertaking by him or her or on his or her behalf to repay the amount paid or reimbursed by the corporation if it is ultimately determined that the standard of conduct was not met.

We have entered into indemnification agreements with our directors. The indemnification agreements provide our directors the maximum indemnification permitted under Maryland law and the 1940 Act.

Our insurance policy does not currently provide coverage for claims, liabilities and expenses that may arise out of activities that our present or former directors or officers have performed for another entity at our request. There is no assurance that such entities will in fact carry such insurance. However, we note that we do not expect to request our present or former directors or officers to serve another entity as a director, officer, partner or trustee unless we can obtain insurance providing coverage for such persons for any claims, liabilities or expenses that may arise out of their activities while serving in such capacities.

Certain Provisions of the Maryland General Corporation Law and Our Charter and Bylaws

The Maryland General Corporation Law and our charter and bylaws contain provisions that could make it more difficult for a potential acquiror to acquire us by means of a tender offer, proxy contest or otherwise. These provisions are expected to discourage certain coercive takeover practices and inadequate takeover bids and to encourage persons seeking to acquire control of us to negotiate first with our board of directors. We believe that the benefits of these provisions outweigh the potential disadvantages of discouraging any such acquisition proposals because, among other things, the negotiation of such proposals may improve their terms.

Classified Board of Directors

Our board of directors is divided into three classes of directors serving staggered three-year terms. The current terms of the first, second and third classes expire in 2013, 2014 and 2015, respectively, and in each case, those directors will serve until their successors are elected and qualify. Upon expiration of their current terms, directors of each class will be elected to serve for three-year terms and until their successors are duly elected and qualify and each year one class of directors will be elected by the stockholders. A classified board may render a change in control of us or removal of our incumbent management more difficult. We believe, however, that the longer time required to elect a majority of a classified board of directors will help to ensure the continuity and stability of our management and policies.

Election of Directors

Our charter and bylaws provide that the affirmative vote of the holders of a plurality of the outstanding shares of stock entitled to vote in the election of directors cast at a meeting of stockholders duly called and at which a quorum is present will be required to elect a director. Pursuant to our charter our board of directors may amend the bylaws to alter the vote required to elect directors.

117

Number of Directors; Vacancies; Removal

Our charter provides that the number of directors will be set only by the board of directors in accordance with our bylaws. Our bylaws provide that a majority of our entire board of directors may at any time increase or decrease the number of directors. However, unless our bylaws are amended, the number of directors may never be less than one nor more than twelve. Our charter provides that, at such time as we have at least three independent directors and our common stock is registered under the Securities Exchange Act of 1934, as amended, we elect to be subject to the provision of Subtitle 8 of Title 3 of the Maryland General Corporation Law regarding the filling of vacancies on the board of directors. Accordingly, at such time, except as may be provided by the board of directors in setting the terms of any class or series of preferred stock, any and all vacancies on the board of directors may be filled only by the affirmative vote of a majority of the remaining directors in office, even if the remaining directors do not constitute a quorum, and any director elected to fill a vacancy will serve for the remainder of the full term of the directorship in which the vacancy occurred and until a successor is elected and qualifies, subject to any applicable requirements of the 1940 Act.

Our charter provides that a director may be removed only for cause, as defined in our charter, and then only by the affirmative vote of at least two-thirds of the votes entitled to be cast in the election of directors.

Action by Stockholders

Under the Maryland General Corporation Law, stockholder action can be taken only at an annual or special meeting of stockholders or (unless the charter provides for stockholder action by less than unanimous written consent, which our charter does not) by unanimous written consent in lieu of a meeting. These provisions, combined with the requirements of our bylaws regarding the calling of a stockholder-requested special meeting of stockholders discussed below, may have the effect of delaying consideration of a stockholder proposal until the next annual meeting.

Advance Notice Provisions for Stockholder Nominations and Stockholder Proposals

Our bylaws provide that with respect to an annual meeting of stockholders, nominations of persons for election to the board of directors and the proposal of business to be considered by stockholders may be made only (1) pursuant to our notice of the meeting, (2) by the board of directors or (3) by a stockholder who is entitled to vote at the meeting and who has complied with the advance notice procedures of our bylaws. With respect to special meetings of stockholders, only the business specified in our notice of the meeting may be brought before the meeting. Nominations of persons for election to the board of directors at a special meeting may be made only (1) pursuant to our notice of the meeting, (2) by the board of directors or (3) provided that the board of directors has determined that directors will be elected at the meeting, by a stockholder who is entitled to vote at the meeting and who has complied with the advance notice provisions of the bylaws.

The purpose of requiring stockholders to give us advance notice of nominations and other business is to afford our board of directors a meaningful opportunity to consider the qualifications of the proposed nominees and the advisability of any other proposed business and, to the extent deemed necessary or desirable by our board of directors, to inform stockholders and make recommendations about such qualifications or business, as well as to provide a more orderly procedure for conducting meetings of stockholders. Although our bylaws do not give our board of directors any power to disapprove stockholder nominations for the election of directors or proposals recommending certain action, they may have the effect of precluding a contest for the election of directors or the consideration of stockholder proposals if proper procedures are not followed and of discouraging or deterring a third party from conducting a solicitation of proxies to elect its own slate of directors or to approve its own proposal without regard to whether consideration of such nominees or proposals might be harmful or beneficial to us and our stockholders.

Calling of Special Meetings of Stockholders

Our bylaws provide that special meetings of stockholders may be called by our board of directors and certain of our officers. Additionally, our bylaws provide that, subject to the satisfaction of certain procedural and informational requirements by the stockholders requesting the meeting, a special meeting of stockholders will be called by the secretary of the corporation upon the written request of stockholders entitled to cast not less than a majority of all the votes entitled to be cast at such meeting.

Approval of Extraordinary Corporate Action; Amendment of Charter and Bylaws

Under Maryland law, a Maryland corporation generally cannot dissolve, amend its charter, merge, sell all or substantially all of its assets, engage in a share exchange or engage in similar transactions outside the ordinary course of business, unless approved by the affirmative vote of stockholders entitled to cast at least two-thirds of the votes entitled to be cast on the matter. However, a Maryland corporation may provide in its charter for approval of these matters by a lesser percentage, but not less than a majority of all of the votes entitled to be cast on the matter. Our charter generally provides for approval of charter amendments and extraordinary transactions by the stockholders entitled to cast at least a majority of the votes entitled to be cast on the matter. Our charter also provides that certain charter amendments, any proposal for our conversion, whether by charter amendment, merger or otherwise, from a closed-end company to an open-end company and any proposal for our liquidation or dissolution requires the approval of the stockholders entitled to cast at least 80% of the votes entitled to be cast on such matter. However, if such amendment or proposal is approved by a majority of our continuing directors (in addition to approval by our board of directors), such amendment or proposal may be approved by a majority of the votes entitled to be cast on such a matter. The continuing directors are defined in our charter as (1) our current directors, (2) those directors whose nomination for election by the stockholders or whose election by the directors to fill vacancies is approved by a majority of our current directors then on the board of directors or (3) any successor directors whose nomination for election by the stockholders or whose election by the directors to fill vacancies is approved by a majority of continuing directors or the successor continuing directors then in office.

Our charter and bylaws provide that the board of directors will have the exclusive power to make, alter, amend or repeal any provision of our bylaws.

No Appraisal Rights

Except with respect to appraisal rights arising in connection with the Control Share Act discussed below, as permitted by the Maryland General Corporation Law, our charter provides that stockholders will not be entitled to exercise appraisal rights unless a majority of the board of directors shall determine such rights apply.

Control Share Acquisitions

The Maryland General Corporation Law provides that control shares of a Maryland corporation acquired in a control share acquisition have no voting rights except to the extent approved by a vote of two-thirds of the votes entitled to be cast on the matter (the Control Share Act). Shares owned by the acquiror, by officers or by directors who are employees of the corporation are excluded from shares entitled to vote on the matter. Control shares are voting shares of stock which, if aggregated with all other shares of stock owned by the acquiror or in respect of which the acquiror is able to exercise or direct the exercise of voting power (except solely by virtue of a revocable proxy), would entitle the acquiror to

exercise voting power in electing directors within one of the following ranges of voting power:

one-tenth or more but less than one-third;

one-third or more but less than a majority; or

a majority or more of all voting power.

119

The requisite stockholder approval must be obtained each time an acquiror crosses one of the thresholds of voting power set forth above. Control shares do not include shares the acquiring person is then entitled to vote as a result of having previously obtained stockholder approval. A control share acquisition means the acquisition of control shares, subject to certain exceptions.

A person who has made or proposes to make a control share acquisition may compel the board of directors of the corporation to call a special meeting of stockholders to be held within 50 days of demand to consider the voting rights of the shares. The right to compel the calling of a special meeting is subject to the satisfaction of certain conditions, including an undertaking to pay the expenses of the meeting. If no request for a meeting is made, the corporation may itself present the question at any stockholders meeting.

If voting rights are not approved at the meeting or if the acquiring person does not deliver an acquiring person statement as required by the statute, then the corporation may redeem for fair value any or all of the control shares, except those for which voting rights have previously been approved. The right of the corporation to redeem control shares is subject to certain conditions and limitations, including, as provided in our bylaws compliance with the 1940 Act. Fair value is determined, without regard to the absence of voting rights for the control shares, as of the date of the last control share acquisition by the acquiror or of any meeting of stockholders at which the voting rights of the shares are considered and not approved. If voting rights for control shares are approved at a stockholders meeting and the acquiror becomes entitled to vote a majority of the shares entitled to vote, all other stockholders may exercise appraisal rights. The fair value of the shares as determined for purposes of appraisal rights may not be less than the highest price per share paid by the acquiror in the control share acquisition.

The Control Share Act does not apply (a) to shares acquired in a merger, consolidation or share exchange if the corporation is a party to the transaction or (b) to acquisitions approved or exempted by the charter or bylaws of the corporation. Our bylaws contain a provision exempting from the Control Share Act any and all acquisitions by any person of our shares of stock. There can be no assurance that such provision will not be amended or eliminated at any time in the future. However, we will amend our bylaws to be subject to the Control Share Act only if the board of directors determines that it would be in our best interests and if the SEC staff does not object to our determination that our being subject to the Control Share Act does not conflict with the 1940 Act.

Business Combinations

Under Maryland law, business combinations between a Maryland corporation and an interested stockholder or an affiliate of an interested stockholder are prohibited for five years after the most recent date on which the interested stockholder becomes an interested stockholder (the Business Combination Act). These business combinations include a merger, consolidation, share exchange or, in circumstances specified in the statute, an asset transfer or issuance or reclassification of equity securities. An interested stockholder is defined as:

any person who beneficially owns 10% or more of the voting power of the corporation s outstanding voting stock; or

an affiliate or associate of the corporation who, at any time within the two-year period prior to the date in question, was the beneficial owner of 10% or more of the voting power of the then outstanding voting stock of the corporation.

A person is not an interested stockholder under this statute if the board of directors approved in advance the transaction by which the stockholder otherwise would have become an interested stockholder. However, in approving a transaction, the board of directors may provide that its approval is subject to compliance, at or after the time of approval, with any terms and conditions determined by the board.

120

After the five-year prohibition, any business combination between the Maryland corporation and an interested stockholder generally must be recommended by the board of directors of the corporation and approved by the affirmative vote of at least:

80% of the votes entitled to be cast by holders of outstanding shares of voting stock of the corporation; and

two-thirds of the votes entitled to be cast by holders of voting stock of the corporation other than shares held by the interested stockholder with whom or with whose affiliate the business combination is to be effected or held by an affiliate or associate of the interested stockholder.

These super-majority vote requirements do not apply if the corporation s common stockholders receive a minimum price, as defined under Maryland law, for their shares in the form of cash or other consideration in the same form as previously paid by the interested stockholder for its shares.

The statute permits various exemptions from its provisions, including business combinations that are exempted by the board of directors before the time that the interested stockholder becomes an interested stockholder. Our board of directors has adopted a resolution that any business combination between us and any other person is exempted from the provisions of the Business Combination Act, provided that the business combination is first approved by the board of directors, including a majority of the directors who are not interested persons as defined in the 1940 Act. This resolution may be altered or repealed in whole or in part at any time; however, our board of directors will adopt resolutions so as to make us subject to the provisions of the Business Combination Act only if the board of directors determines that it would be in our best interests and if the SEC staff does not object to our determination that our being subject to the Business Combination Act does not conflict with the 1940 Act. If this resolution is repealed, or the board of directors does not otherwise approve a business combination, the statute may discourage others from trying to acquire control of us and increase the difficulty of consummating any offer.

Conflict with 1940 Act

Our bylaws provide that, if and to the extent that any provision of the Maryland General Corporation Law, including the Control Share Act (if we amend our bylaws to be subject to such Act) and the Business Combination Act, or any provision of our charter or bylaws conflicts with any provision of the 1940 Act, the applicable provision of the 1940 Act will control.

121

DESCRIPTION OF OUR PREFERRED STOCK

In addition to shares of common stock, our charter authorizes the issuance of preferred stock. We may issue preferred stock from time to time, although we have no immediate intention to do so. If we offer preferred stock under this prospectus, we will issue an appropriate prospectus supplement. We may issue preferred stock from time to time in one or more classes or series, without stockholder approval. Prior to issuance of shares of each class or series, our board of directors is required by Maryland law and by our charter to set the terms, preferences, conversion or other rights, voting powers, restrictions, limitations as to dividends or other distributions, qualifications and terms or conditions of redemption for each class or series. Any such an issuance must adhere to the requirements of the 1940 Act, Maryland law and any other limitations imposed by law.

The following is a general description of the terms of the preferred stock we may issue from time to time. Particular terms of any preferred stock we offer will be described in the prospectus supplement relating to such preferred stock.

If we issue preferred stock, it will pay dividends to the holders of the preferred stock at either a fixed rate or a rate that will be reset frequently based on short-term interest rates, as described in a prospectus supplement accompanying each preferred share offering.

The 1940 Act requires, among other things, that (1) immediately after issuance and before any distribution is made with respect to common stock, the liquidation preference of the preferred stock, together with all other senior securities, must not exceed an amount equal to 50% of our total assets (taking into account such distribution), (2) the holders of shares of preferred stock, if any are issued, must be entitled as a class to elect two directors at all times and to elect a majority of the directors if dividends on the preferred stock are in arrears by two years or more and (3) such shares be cumulative as to dividends and have a complete preference over our common stock to payment of their liquidation preference in the event of a dissolution.

For any series of preferred stock that we may issue, our board of directors or a committee thereof will determine and the articles supplementary and prospectus supplement relating to such series will describe:

the designation and number of shares of such series;

the rate, whether fixed or variable, and time at which any dividends will be paid on shares of such series, as well as whether such dividends are participating or non-participating;

any provisions relating to convertibility or exchangeability of the shares of such series;

the rights and preferences, if any, of holders of shares of such series upon our liquidation, dissolution or winding up of our affairs;

the voting powers, if any, of the holders of shares of such series;

any provisions relating to the redemption of the shares of such series;

any limitations on our ability to pay dividends or make distributions on, or acquire or redeem, other securities while shares of such series are outstanding;

any conditions or restrictions on our ability to issue additional shares of such series or other securities;

if applicable, a discussion of certain U.S. federal income tax considerations; and

any other relative powers, preferences and participating, optional or special rights of shares of such series, and the qualifications, limitations or restrictions thereof.

All shares of preferred stock that we may issue will be identical and of equal rank except as to the particular terms thereof that may be fixed by our board of directors, and all shares of each series of preferred stock will be identical and of equal rank except as to the dates from which dividends, if any, thereon will be cumulative.

122

Table of Contents

DESCRIPTION OF OUR WARRANTS

The following is a general description of the terms of the warrants we may issue from time to time. Particular terms of any warrants we offer will be described in the prospectus supplement relating to such warrants.

We may issue warrants to purchase shares of our common stock. Such warrants may be issued independently or together with shares of common stock and may be attached or separate from such shares of common stock. We will issue each series of warrants under a separate warrant agreement to be entered into between us and a warrant agent. The warrant agent will act solely as our agent and will not assume any obligation or relationship of agency for or with holders or beneficial owners of warrants.

A prospectus supplement will describe the particular terms of any series of warrants we may issue, including the following:
the title of such warrants;
the aggregate number of such warrants;
the price or prices at which such warrants will be issued;
the currency or currencies, including composite currencies, in which the price of such warrants may be payable;
the number of shares of common stock issuable upon exercise of such warrants;
the price at which and the currency or currencies, including composite currencies, in which the shares of common stock purchasablupon exercise of such warrants may be purchased;
the date on which the right to exercise such warrants shall commence and the date on which such right will expire;
whether such warrants will be issued in registered form or bearer form;
if applicable, the minimum or maximum amount of such warrants which may be exercised at any one time;

if applicable, the date on and after which such warrants and the related shares of common stock will be separately transferable;

334

if applicable, the number of such warrants issued with each share of common stock;

information with respect to book-entry procedures, if any;

if applicable, a discussion of certain U.S. federal income tax considerations; and

any other terms of such warrants, including terms, procedures and limitations relating to the exchange and exercise of such warrants.

We and the warrant agent may amend or supplement the warrant agreement for a series of warrants without the consent of the holders of the warrants issued thereunder to effect changes that are not inconsistent with the provisions of the warrants and that do not materially and adversely affect the interests of the holders of the warrants.

Under the 1940 Act, we may generally only offer warrants provided that (1) the warrants expire by their terms within ten years; (2) the exercise or conversion price is not less than the current market value at the date of issuance; (3) our stockholders authorize the proposal to issue such warrants, and our board of directors approves such issuance on the basis that the issuance is in the best interests of Solar Capital and its stockholders; and (4) if the warrants are accompanied by other securities, the warrants are not separately transferable unless no class of such warrants and the securities accompanying them has been publicly distributed. The 1940 Act also provides that the amount of our voting securities that would result from the exercise of all outstanding warrants at the time of issuance may not exceed 25% of our outstanding voting securities.

123

DESCRIPTION OF OUR DEBT SECURITIES

We may issue debt securities in one or more series. The specific terms of each series of debt securities will be described in the particular prospectus supplement relating to that series. The prospectus supplement may or may not modify the general terms found in this prospectus and will be filed with the SEC. For a complete description of the terms of a particular series of debt securities, you should read both this prospectus and the prospectus supplement relating to that particular series.

As required by federal law for all bonds and notes of companies that are publicly offered, the debt securities are governed by a document called an indenture. An indenture is a contract between us and a financial institution acting as trustee on your behalf, and is subject to and governed by the Trust Indenture Act of 1939, as amended. The trustee has two main roles. First, the trustee can enforce your rights against us if we default. There are some limitations on the extent to which the trustee acts on your behalf, described in the second paragraph under Events of Default Remedies if an Event of Default Occurs. Second, the trustee performs certain administrative duties for us.

Because this section is a summary, it does not describe every aspect of the debt securities and the indenture. We urge you to read the indenture because it, and not this description, defines your rights as a holder of debt securities. A copy of the form of indenture is attached as an exhibit to the registration statement of which this prospectus is a part. We will file a supplemental indenture with the SEC prior to the commencement of any debt offering, at which time the supplemental indenture would be publicly available. See Available Information for information on how to obtain a copy of the indenture.

The prospectus supplement, which will accompany this prospectus, will describe the particular series of debt securities being offered by including:

the designation or title of the series of debt securities;

the total principal amount of the series of debt securities;

the percentage of the principal amount at which the series of debt securities will be offered;

the date or dates on which principal will be payable;

the rate or rates (which may be either fixed or variable) and/or the method of determining such rate or rates of interest, if any;

the date or dates from which any interest will accrue, or the method of determining such date or dates, and the date or dates on which any interest will be payable;

whether any interest may be paid by issuing additional securities of the same series in lieu of cash (and the terms upon which any such interest may be paid by issuing additional securities);

the terms for redemption, extension or early repayment, if any;

the currencies in which the series of debt securities are issued and payable;

whether the amount of payments of principal, premium or interest, if any, on a series of debt securities will be determined with reference to an index, formula or other method (which could be based on one or more currencies, commodities, equity indices or other indices) and how these amounts will be determined;

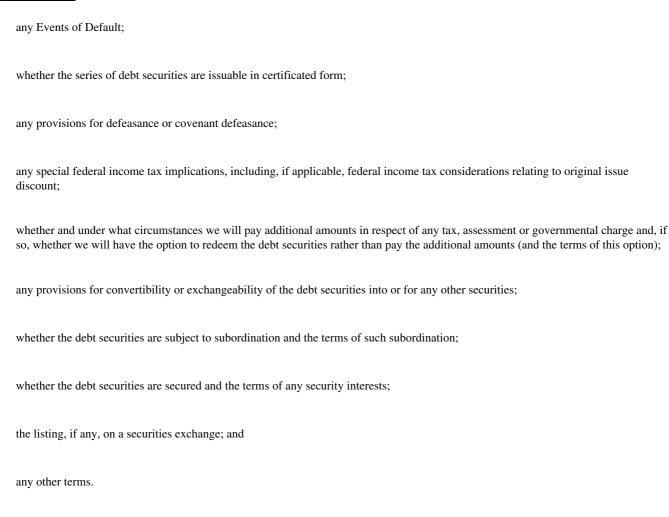
the place or places, if any, other than or in addition to the Borough of Manhattan in the City of New York, of payment, transfer, conversion and/or exchange of the debt securities;

the denominations in which the offered debt securities will be issued (if other than \$1,000 and any integral multiple thereof for registered securities or \$500 for bearer securities);

the provision for any sinking fund;

any restrictive covenants;

124



The debt securities may be secured or unsecured obligations. Under the provisions of the 1940 Act, we are permitted, as a BDC, to issue debt only in amounts such that our asset coverage, as defined in the 1940 Act, equals at least 200% after each issuance of debt. Unless the prospectus supplement states otherwise, principal (and premium, if any) and interest, if any, will be paid by us in immediately available funds.

General

The indenture provides that any debt securities proposed to be sold under this prospectus and the accompanying prospectus supplement (offered debt securities) and any debt securities issuable upon the exercise of warrants or upon conversion or exchange of other offered securities (underlying debt securities), may be issued under the indenture in one or more series.

For purposes of this prospectus, any reference to the payment of principal of or premium or interest, if any, on debt securities will include additional amounts if required by the terms of the debt securities.

The indenture does not limit the amount of debt securities that may be issued thereunder from time to time. Debt securities issued under the indenture, when a single trustee is acting for all debt securities issued under the indenture, are called the indenture securities. The indenture also provides that there may be more than one trustee thereunder, each with respect to one or more different series of indenture securities. See Resignation of Trustee below. At a time when two or more trustees are acting under the indenture, each with respect to only certain series, the term indenture securities means the one or more series of debt securities with respect to which each respective trustee is acting. In the event that there is more than one trustee under the indenture, the powers and trust obligations of each trustee described in this prospectus will extend only to the one or more series of indenture securities for which it is trustee. If two or more trustees are acting under the indenture, then the indenture securities for which each trustee is acting would be treated as if issued under separate indentures.

The indenture does not contain any provisions that give you protection in the event we issue a large amount of debt or we are acquired by another entity.

We refer you to the prospectus supplement for information with respect to any deletions from, modifications of or additions to the Events of Default or our covenants that are described below, including any addition of a covenant or other provision providing event risk or similar protection.

We have the ability to issue indenture securities with terms different from those of indenture securities previously issued and, without the consent of the holders thereof, to reopen a previous issue of a series of indenture securities and issue additional indenture securities of that series unless the reopening was restricted when that series was created.

125

Conversion and Exchange

If any debt securities are convertible into or exchangeable for other securities, the prospectus supplement will explain the terms and conditions of the conversion or exchange, including the conversion price or exchange ratio (or the calculation method), the conversion or exchange period (or how the period will be determined), if conversion or exchange will be mandatory or at the option of the holder or us, provisions for adjusting the conversion price or the exchange ratio and provisions affecting conversion or exchange in the event of the redemption of the underlying debt securities. These terms may also include provisions under which the number or amount of other securities to be received by the holders of the debt securities upon conversion or exchange would be calculated according to the market price of the other securities as of a time stated in the prospectus supplement.

Issuance of Securities in Registered Form

We may issue the debt securities in registered form, in which case we may issue them either in book-entry form only or in certificated form. Debt securities issued in book-entry form will be represented by global securities. We expect that we will usually issue debt securities in book-entry only form represented by global securities.

We also will have the option of issuing debt securities in non-registered form as bearer securities if we issue the securities outside the United States to non-U.S. persons. In that case, the prospectus supplement will set forth the mechanics for holding the bearer securities, including the procedures for receiving payments, for exchanging the bearer securities, including the procedures for receiving payments, for exchanging the bearer securities for registered securities of the same series, and for receiving notices. The prospectus supplement will also describe the requirements with respect to our maintenance of offices or agencies outside the United States and the applicable U.S. federal tax law requirements.

Book-Entry Holders

We will issue registered debt securities in book-entry form only, unless we specify otherwise in the applicable prospectus supplement. This means debt securities will be represented by one or more global securities registered in the name of a depositary that will hold them on behalf of financial institutions that participate in the depositary s book-entry system. These participating institutions, in turn, hold beneficial interests in the debt securities held by the depositary or its nominee. These institutions may hold these interests on behalf of themselves or customers.

Under the indenture, only the person in whose name a debt security is registered is recognized as the holder of that debt security. Consequently, for debt securities issued in book-entry form, we will recognize only the depositary as the holder of the debt securities and we will make all payments on the debt securities to the depositary. The depositary will then pass along the payments it receives to its participants, which in turn will pass the payments along to their customers who are the beneficial owners. The depositary and its participants do so under agreements they have made with one another or with their customers; they are not obligated to do so under the terms of the debt securities.

As a result, investors will not own debt securities directly. Instead, they will own beneficial interests in a global security, through a bank, broker or other financial institution that participates in the depositary s book-entry system or holds an interest through a participant. As long as the debt securities are represented by one or more global securities, investors will be indirect holders, and not holders, of the debt securities.

Street Name Holders

In the future, we may issue debt securities in certificated form or terminate a global security. In these cases, investors may choose to hold their debt securities in their own names or in street name. Debt securities held in

126

street name are registered in the name of a bank, broker or other financial institution chosen by the investor, and the investor would hold a beneficial interest in those debt securities through the account he or she maintains at that institution.

For debt securities held in street name, we will recognize only the intermediary banks, brokers and other financial institutions in whose names the debt securities are registered as the holders of those debt securities and we will make all payments on those debt securities to them. These institutions will pass along the payments they receive to their customers who are the beneficial owners, but only because they agree to do so in their customer agreements or because they are legally required to do so. Investors who hold debt securities in street name will be indirect holders, and not holders, of the debt securities.

Legal Holders

Our obligations, as well as the obligations of the applicable trustee and those of any third parties employed by us or the applicable trustee, run only to the legal holders of the debt securities. We do not have obligations to investors who hold beneficial interests in global securities, in street name or by any other indirect means. This will be the case whether an investor chooses to be an indirect holder of a debt security or has no choice because we are issuing the debt securities only in book-entry form.

For example, once we make a payment or give a notice to the holder, we have no further responsibility for the payment or notice even if that holder is required, under agreements with depositary participants or customers or by law, to pass it along to the indirect holders but does not do so. Similarly, if we want to obtain the approval of the holders for any purpose (for example, to amend an indenture or to relieve us of the consequences of a default or of our obligation to comply with a particular provision of an indenture), we would seek the approval only from the holders, and not the indirect holders, of the debt securities. Whether and how the holders contact the indirect holders is up to the holders.

When we refer to you, we mean those who invest in the debt securities being offered by this prospectus, whether they are the holders or only indirect holders of those debt securities. When we refer to your debt securities, we mean the debt securities in which you hold a direct or indirect interest.

Special Considerations for Indirect Holders

If you hold debt securities through a bank, broker or other financial institution, either in book-entry form or in street name, we urge you to check with that institution to find out:

how it handles securities payments and notices,

whether it imposes fees or charges,

how it would handle a request for the holders consent, if ever required,

whether and how you can instruct it to send you debt securities registered in your own name so you can be a holder, if that is permitted in the future for a particular series of debt securities,

how it would exercise rights under the debt securities if there were a default or other event triggering the need for holders to act to protect their interests, and

if the debt securities are in book-entry form, how the depositary s rules and procedures will affect these matters.

Global Securities

As noted above, we usually will issue debt securities as registered securities in book-entry form only. A global security represents one or any other number of individual debt securities. Generally, all debt securities represented by the same global securities will have the same terms.

127

Each debt security issued in book-entry form will be represented by a global security that we deposit with and register in the name of a financial institution or its nominee that we select. The financial institution that we select for this purpose is called the depositary. Unless we specify otherwise in the applicable prospectus supplement, The Depository Trust Company, New York, New York, known as DTC, will be the depositary for all debt securities issued in book-entry form.

A global security may not be transferred to or registered in the name of anyone other than the depositary or its nominee, unless special termination situations arise. We describe those situations below under Special Situations when a Global Security Will Be Terminated . As a result of these arrangements, the depositary, or its nominee, will be the sole registered owner and holder of all debt securities represented by a global security, and investors will be permitted to own only beneficial interests in a global security. Beneficial interests must be held by means of an account with a broker, bank or other financial institution that in turn has an account with the depositary or with another institution that has an account with the depositary. Thus, an investor whose security is represented by a global security will not be a holder of the debt security, but only an indirect holder of a beneficial interest in the global security.

Special Considerations for Global Securities

As an indirect holder, an investor s rights relating to a global security will be governed by the account rules of the investor s financial institution and of the depositary, as well as general laws relating to securities transfers. The depositary that holds the global security will be considered the holder of the debt securities represented by the global security.

If debt securities are issued only in the form of a global security, an investor should be aware of the following:

An investor cannot cause the debt securities to be registered in his or her name, and cannot obtain certificates for his or her interest in the debt securities, except in the special situations we describe below.

An investor will be an indirect holder and must look to his or her own bank or broker for payments on the debt securities and protection of his or her legal rights relating to the debt securities, as we describe under Issuance of Securities in Registered Form above.

An investor may not be able to sell interests in the debt securities to some insurance companies and other institutions that are required by law to own their securities in non-book-entry form.

An investor may not be able to pledge his or her interest in a global security in circumstances where certificates representing the debt securities must be delivered to the lender or other beneficiary of the pledge in order for the pledge to be effective.

The depositary s policies, which may change from time to time, will govern payments, transfers, exchanges and other matters relating to an investor s interest in a global security. We and the trustee have no responsibility for any aspect of the depositary s actions or for its records of ownership interests in a global security. We and the trustee also do not supervise the depositary in any way.

If we redeem less than all the debt securities of a particular series being redeemed, DTC s practice is to determine by lot the amount to be redeemed from each of its participants holding that series.

An investor is required to give notice of exercise of any option to elect repayment of its debt securities, through its participant, to the applicable trustee and to deliver the related debt securities by causing its participant to transfer its interest in those debt securities, on DTC s records, to the applicable trustee.

DTC requires that those who purchase and sell interests in a global security deposited in its book-entry system use immediately available funds. Your broker or bank may also require you to use immediately available funds when purchasing or selling interests in a global security.

128

Financial institutions that participate in the depositary s book-entry system, and through which an investor holds its interest in a global security, may also have their own policies affecting payments, notices and other matters relating to the debt securities. There may be more than one financial intermediary in the chain of ownership for an investor. We do not monitor and are not responsible for the actions of any of those intermediaries.

Special Situations when a Global Security will be Terminated

In a few special situations described below, a global security will be terminated and interests in it will be exchanged for certificates in non-book-entry form (certificated securities). After that exchange, the choice of whether to hold the certificated debt securities directly or in street name will be up to the investor. Investors must consult their own banks or brokers to find out how to have their interests in a global security transferred on termination to their own names, so that they will be holders. We have described the rights of legal holders and street name investors under Issuance of Securities in Registered Form above.

The prospectus supplement may list situations for terminating a global security that would apply only to the particular series of debt securities covered by the prospectus supplement. If a global security is terminated, only the depositary, and not we or the applicable trustee, is responsible for deciding the names of the institutions in whose names the debt securities represented by the global security will be registered and, therefore, who will be the holders of those debt securities.

Payment and Paying Agents

We will pay interest (either in cash or by delivery of additional indenture securities, as applicable) to the person listed in the applicable trustee s records as the owner of the debt security at the close of business on a particular day in advance of each due date for interest, even if that person no longer owns the debt security on the interest due date. That day, usually about two weeks in advance of the interest due date, is called the record date. Because we will pay all the interest for an interest period to the holders on the record date, holders buying and selling debt securities must work out between themselves the appropriate purchase price. The most common manner is to adjust the sales price of the debt securities to prorate interest fairly between buyer and seller based on their respective ownership periods within the particular interest period. This prorated interest amount is called accrued interest.

Payments on Global Securities

We will make payments on a global security in accordance with the applicable policies of the depositary as in effect from time to time. Under those policies, we will make payments directly to the depositary, or its nominee, and not to any indirect holders who own beneficial interests in the global security. An indirect holder s right to those payments will be governed by the rules and practices of the depositary and its participants, as described under Special Considerations for Global Securities.

Payments on Certificated Securities

We will make payments on a certificated debt security as follows. We will pay interest that is due on an interest payment date by check mailed (or additional securities issued) on the interest payment date to the holder at his or her address shown on the trustee s records as of the close of

business on the regular record date. We will make all payments of principal and premium, if any, by check at the office of the applicable trustee in New York, NY and/or at other offices that may be specified in the prospectus supplement or in a notice to holders against surrender of the debt security.

Alternatively, if the holder asks us to do so, we will pay any cash amount that becomes due on the debt security by wire transfer of immediately available funds to an account at a bank in the United States, on the due date.

129

Payment When Offices Are Closed

If any payment is due on a debt security on a day that is not a business day, we will make the payment on the next day that is a business day. Payments made on the next business day in this situation will be treated under the indenture as if they were made on the original due date, except as otherwise indicated in the attached prospectus supplement. Such payment will not result in a default under any debt security or the indenture, and no interest will accrue on the payment amount from the original due date to the next day that is a business day.

Book-entry and other indirect holders should consult their banks or brokers for information on how they will receive payments on their debt securities.

Events of Default

You will have rights if an Event of Default occurs in respect of the debt securities of your series and is not cured, as described later in this subsection.

The term Event of Default in respect of the debt securities of your series means any of the following:

We do not pay the principal of, or any premium on, a debt security of the series on its due date.

We do not pay interest on a debt security of the series within 30 days of its due date.

We do not deposit any sinking fund payment in respect of debt securities of the series within 2 business days of its due date.

We remain in breach of a covenant in respect of debt securities of the series for 60 days after we receive a written notice of default stating we are in breach. The notice must be sent by either the trustee or holders of at least 25% of the principal amount of debt securities of the series.

We file for bankruptcy or certain other events of bankruptcy, insolvency or reorganization occur.

Any class of securities has an asset coverage of less than 100 per centum on the last business day of each twenty-four consecutive calendar months.

Any other Event of Default in respect of debt securities of the series described in the prospectus supplement occurs.

An Event of Default for a particular series of debt securities does not necessarily constitute an Event of Default for any other series of debt securities issued under the same or any other indenture. The trustee may withhold notice to the holders of debt securities of any default, except in the payment of principal, premium or interest, if it in good faith considers the withholding of notice to be in the best interests of the holders.

Remedies if an Event of Default Occurs

If an Event of Default has occurred and has not been cured, the trustee or the holders of at least 25% in principal amount of the debt securities of the affected series may declare the entire principal amount of all the debt securities of that series to be due and immediately payable. This is called a declaration of acceleration of maturity. A declaration of acceleration of maturity may be canceled by the holders of a majority in principal amount of the debt securities of the affected series if (1) we have deposited with the trustee all amounts due and owing with respect to the securities, and (2) no other Events of Default are continuing.

Except in cases of default, where the trustee has some special duties, the trustee is not required to take any action under the indenture at the request of any holders unless the holders offer the trustee reasonable protection from expenses and liability (called an indemnity). If reasonable indemnity is provided, the holders of a majority in principal amount of the outstanding debt securities of the relevant series may direct the time, method and place of conducting any lawsuit or other formal legal action seeking any remedy available to the trustee. The trustee may refuse to follow those directions in certain circumstances. No delay or omission in exercising any right or remedy will be treated as a waiver of that right, remedy or Event of Default.

130

Before you are allowed to bypass your trustee and bring your own lawsuit or other formal legal action or take other steps to enforce your rights or protect your interests relating to the debt securities, the following must occur:

You must give your trustee written notice that an Event of Default has occurred and remains uncured.

The holders of at least 25% in principal amount of all outstanding debt securities of the relevant series must make a written request that the trustee take action because of the default and must offer reasonable indemnity to the trustee against the cost and other liabilities of taking that action.

The trustee must not have taken action for 60 days after receipt of the above notice and offer of indemnity.

The holders of a majority in principal amount of the debt securities must not have given the trustee a direction inconsistent with the above notice during that 60-day period.

However, you are entitled at any time to bring a lawsuit for the payment of money due on your debt securities on or after the due date.

Holders of a majority in principal amount of the debt securities of the affected series may waive any past defaults other than

the payment of principal, any premium or interest or

in respect of a covenant that cannot be modified or amended without the consent of each holder.

Book-entry and other indirect holders should consult their banks or brokers for information on how to give notice or direction to or make a request of the trustee and how to declare or cancel an acceleration of maturity.

Each year, we will furnish to each trustee a written statement of certain of our officers certifying that to their knowledge we are in compliance with the indenture and the debt securities or else specifying any default.

Merger or Consolidation

Under the terms of the indenture, we are generally permitted to consolidate or merge with another entity. We are also permitted to sell all or substantially all of our assets to another entity. However, we may not take any of these actions unless all the following conditions are met:

Where we merge out of existence or sell our assets, the resulting entity must agree to be legally responsible for our obligations under the debt securities.

The merger or sale of assets must not cause a default on the debt securities and we must not already be in default (unless the merger or sale would cure the default). For purposes of this no-default test, a default would include an Event of Default that has occurred and has not been cured, as described under Events of Default above. A default for this purpose would also include any event that would be an Event of Default if the requirements for giving us a notice of default or our default having to exist for a specific period of time were disregarded.

We must deliver certain certificates and documents to the trustee.

We must satisfy any other requirements specified in the prospectus supplement relating to a particular series of debt securities.

Modification or Waiver

There are three types of changes we can make to the indenture and the debt securities issued thereunder.

131

Changes Requiring Your Approval

First, there are changes that we cannot make to your debt securities without your specific approval. The following is a list of those types of changes:

change the stated maturity of the principal of, or interest on, a debt security;

reduce any amounts due on a debt security;

reduce the amount of principal payable upon acceleration of the maturity of a security following a default;

adversely affect any right of repayment at the holder s option;

change the place (except as otherwise described in the prospectus or prospectus supplement) or currency of payment on a debt security;

impair your right to sue for payment;

adversely affect any right to convert or exchange a debt security in accordance with its terms;

modify the subordination provisions in the indenture in a manner that is adverse to holders of the debt securities;

reduce the percentage of holders of debt securities whose consent is needed to modify or amend the indenture;

reduce the percentage of holders of debt securities whose consent is needed to waive compliance with certain provisions of the indenture or to waive certain defaults;

modify any other aspect of the provisions of the indenture dealing with supplemental indentures, modification and waiver of past defaults, changes to the quorum or voting requirements or the waiver of certain covenants; and

change any obligation we have to pay additional amounts.

Changes Not Requiring Approval

The second type of change does not require any vote by the holders of the debt securities. This type is limited to clarifications and certain other changes that would not adversely affect holders of the outstanding debt securities in any material respect. We also do not need any approval to make any change that affects only debt securities to be issued under the indenture after the change takes effect.

Changes Requiring Majority Approval

Any other change to the indenture and the debt securities would require the following approval:

If the change affects only one series of debt securities, it must be approved by the holders of a majority in principal amount of that series.

If the change affects more than one series of debt securities issued under the same indenture, it must be approved by the holders of a majority in principal amount of all of the series affected by the change, with all affected series voting together as one class for this purpose.

In each case, the required approval must be given by written consent.

The holders of a majority in principal amount of all of the series of debt securities issued under an indenture, voting together as one class for this purpose, may waive our compliance with some of our covenants in that indenture. However, we cannot obtain a waiver of a payment default or of any of the matters covered by the bullet points included above under

Changes Requiring Your Approval.

132

Further Details Concerning Voting

When taking a vote, we will use the following rules to decide how much principal to attribute to a debt security:

For original issue discount securities, we will use the principal amount that would be due and payable on the voting date if the maturity of these debt securities were accelerated to that date because of a default.

For debt securities whose principal amount is not known (for example, because it is based on an index), we will use the principal face amount at original issuance or a special rule for that debt security described in the prospectus supplement.

For debt securities denominated in one or more foreign currencies, we will use the U.S. dollar equivalent.

Debt securities will not be considered outstanding, and therefore not eligible to vote, if we have deposited or set aside in trust money for their payment or redemption or if we, any other obligor, or any affiliate of us or any obligor own such debt securities. Debt securities will also not be eligible to vote if they have been fully defeased as described later under Defeasance. Full Defeasance.

We will generally be entitled to set any day as a record date for the purpose of determining the holders of outstanding indenture securities that are entitled to vote or take other action under the indenture. However, the record date may not be more than 30 days before the date of the first solicitation of holders to vote on or take such action. If we set a record date for a vote or other action to be taken by holders of one or more series, that vote or action may be taken only by persons who are holders of outstanding indenture securities of those series on the record date and must be taken within eleven months following the record date.

Book-entry and other indirect holders should consult their banks or brokers for information on how approval may be granted or denied if we seek to change the indenture or the debt securities or request a waiver.

Defeasance

The following provisions will be applicable to each series of debt securities unless we state in the applicable prospectus supplement that the provisions of covenant defeasance and full defeasance will not be applicable to that series.

Covenant Defeasance

Under current United States federal tax law and the indenture, we can make the deposit described below and be released from some of the restrictive covenants in the indenture under which the particular series was issued. This is called covenant defeasance. In that event, you would lose the protection of those restrictive covenants but would gain the protection of having money and government securities set aside in trust to repay your debt securities. If applicable, you also would be released from the subordination provisions described under Indenture Provisions

Subordination below. In order to achieve covenant defeasance, we must do the following:

If the debt securities of the particular series are denominated in U.S. dollars, we must deposit in trust for the benefit of all holders of such debt securities a combination of money and United States government or United States government agency notes or bonds that will generate enough cash to make interest, principal and any other payments on the debt securities on their various due dates and any mandatory sinking fund payments or analogous payments.

We must deliver to the trustee a legal opinion of our counsel confirming that, under current United States federal income tax law, we may make the above deposit without causing you to be taxed on the debt securities any differently than if we did not make the deposit and just repaid the debt securities ourselves at maturity.

133

We must deliver to the trustee a legal opinion of our counsel stating that the above deposit does not require registration by us under the 1940 Act, as amended, and a legal opinion and officers certificate stating that all conditions precedent to covenant defeasance have been complied with.

Defeasance must not result in a breach of the indenture or any of our other material agreements.

Satisfy the conditions for covenant defeasance contained in any supplemental indentures.

If we accomplish covenant defeasance, you can still look to us for repayment of the debt securities if there were a shortfall in the trust deposit or the trustee is prevented from making payment. In fact, if one of the remaining Events of Default occurred (such as our bankruptcy) and the debt securities became immediately due and payable, there might be a shortfall. Depending on the event causing the default, you may not be able to obtain payment of the shortfall.

Full Defeasance

If there is a change in United States federal tax law, as described below, we can legally release ourselves from all payment and other obligations on the debt securities of a particular series (called full defeasance) if we put in place the following other arrangements for you to be repaid:

If the debt securities of the particular series are denominated in U.S. dollars, we must deposit in trust for the benefit of all holders of such debt securities a combination of money and United States government or United States government agency notes or bonds that will generate enough cash to make interest, principal and any other payments on the debt securities on their various due dates and any mandatory sinking fund payments or analogous payments.

We must deliver to the trustee a legal opinion confirming that there has been a change in current United States federal tax law or an IRS ruling that allows us to make the above deposit without causing you to be taxed on the debt securities any differently than if we did not make the deposit and just repaid the debt securities ourselves at maturity. Under current United States federal tax law, the deposit and our legal release from the debt securities would be treated as though we paid you your share of the cash and notes or bonds at the time the cash and notes or bonds were deposited in trust in exchange for your debt securities and you would recognize gain or loss on the debt securities at the time of the deposit.

We must deliver to the trustee a legal opinion of our counsel stating that the above deposit does not require registration by us under the 1940 Act, as amended, and a legal opinion and officers certificate stating that all conditions precedent to defeasance have been complied with.

Defeasance must not result in a breach of the indenture or any of our other material agreements.

Satisfy the conditions for covenant defeasance contained in any supplemental indentures.

If we ever did accomplish full defeasance, as described above, you would have to rely solely on the trust deposit for repayment of the debt securities. You could not look to us for repayment in the unlikely event of any shortfall. Conversely, the trust deposit would most likely be protected from claims of our lenders and other creditors if we ever became bankrupt or insolvent. If applicable, you would also be released from the subordination provisions described later under Indenture Provisions Subordination .

Form, Exchange and Transfer of Certificated Registered Securities

If registered debt securities cease to be issued in book-entry form, they will be issued:
only in fully registered certificated form,
without interest coupons, and
unless we indicate otherwise in the prospectus supplement, in denominations of \$1,000 and amounts that are multiples of \$1,000.

134

Holders may exchange their certificated securities for debt securities of smaller denominations or combined into fewer debt securities of larger denominations, as long as the total principal amount is not changed and as long as the denomination is greater than the minimum denomination for such securities.

Holders may exchange or transfer their certificated securities at the office of their trustee. We have appointed the trustee to act as our agent for registering debt securities in the names of holders transferring debt securities. We may appoint another entity to perform these functions or perform them ourselves.

Holders will not be required to pay a service charge to transfer or exchange their certificated securities, but they may be required to pay any tax or other governmental charge associated with the transfer or exchange. The transfer or exchange will be made only if our transfer agent is satisfied with the holder s proof of legal ownership.

If we have designated additional transfer agents for your debt security, they will be named in your prospectus supplement. We may appoint additional transfer agents or cancel the appointment of any particular transfer agent. We may also approve a change in the office through which any transfer agent acts.

If any certificated securities of a particular series are redeemable and we redeem less than all the debt securities of that series, we may block the transfer or exchange of those debt securities during the period beginning 15 days before the day we mail the notice of redemption and ending on the day of that mailing, in order to freeze the list of holders to prepare the mailing. We may also refuse to register transfers or exchanges of any certificated securities selected for redemption, except that we will continue to permit transfers and exchanges of the unredeemed portion of any debt security that will be partially redeemed.

If a registered debt security is issued in book-entry form, only the depositary will be entitled to transfer and exchange the debt security as described in this subsection, since it will be the sole holder of the debt security.

Resignation of Trustee

Each trustee may resign or be removed with respect to one or more series of indenture securities provided that a successor trustee is appointed to act with respect to these series and has accepted such appointment. In the event that two or more persons are acting as trustee with respect to different series of indenture securities under the indenture, each of the trustees will be a trustee of a trust separate and apart from the trust administered by any other trustee.

Indenture Provisions Subordination

Upon any distribution of our assets upon our dissolution, winding up, liquidation or reorganization, the payment of the principal of (and premium, if any) and interest, if any, on any indenture securities denominated as subordinated debt securities is to be subordinated to the extent provided in the indenture in right of payment to the prior payment in full of all Designated Senior Indebtedness (as defined below), but our

obligation to you to make payment of the principal of (and premium, if any) and interest, if any, on such subordinated debt securities will not otherwise be affected. In addition, no payment on account of principal (or premium, if any), sinking fund or interest, if any, may be made on such subordinated debt securities at any time unless full payment of all amounts due in respect of the principal (and premium, if any), sinking fund and interest on Designated Senior Indebtedness has been made or duly provided for in money or money s worth.

In the event that, notwithstanding the foregoing, any payment by us is received by the trustee in respect of subordinated debt securities or by the holders of any of such subordinated debt securities before all Designated Senior Indebtedness is paid in full, the payment or distribution must be paid over to the holders of the Designated Senior Indebtedness or on their behalf for application to the payment of all the Designated Senior Indebtedness remaining unpaid until all the Designated Senior Indebtedness has been paid in full, after giving effect to any

135

concurrent payment or distribution to the holders of the Designated Senior Indebtedness. Subject to the payment in full of all Designated Senior Indebtedness upon this distribution by us, the holders of such subordinated debt securities will be subrogated to the rights of the holders of the Designated Senior Indebtedness to the extent of payments made to the holders of the Designated Senior Indebtedness out of the distributive share of such subordinated debt securities.

By reason of this subordination, in the event of a distribution of our assets upon our insolvency, certain of our senior creditors may recover more, ratably, than holders of any subordinated debt securities or the holders of any indenture securities that are not Designated Senior Indebtedness or subordinated debt securities. The indenture provides that these subordination provisions will not apply to money and securities held in trust under the defeasance provisions of the indenture.

Designated Senior Indebtedness is defined in the indenture as the principal of (and premium, if any) and unpaid interest on:

our indebtedness (including indebtedness of others guaranteed by us), whenever created, incurred, assumed or guaranteed, for money borrowed, that we have designated as Designated Senior Indebtedness for purposes of the indenture and in accordance with the terms of the indenture (including any indenture securities designated as Designated Senior Indebtedness), and

renewals, extensions, modifications and refinancings of any of this indebtedness.

If this prospectus is being delivered in connection with the offering of a series of indenture securities denominated as subordinated debt securities, the accompanying prospectus supplement will set forth the approximate amount of our Designated Senior Indebtedness and of our other indebtedness outstanding as of a recent date.

Secured Indebtedness

Certain of our indebtedness, including certain series of indenture securities, may be secured. The prospectus supplement for each series of indenture securities will describe the terms of any security interest for such series and will indicate the approximate amount of our secured indebtedness as of a recent date. In the event of a distribution of our assets upon our insolvency, the holders of unsecured indenture securities may recover less, ratably, than holders of any of our secured indebtedness.

The Trustee under the Indenture

U.S. Bank National Association will serve as the trustee under the indenture.

Certain Considerations Relating to Foreign Currencies

Edgar Filing: Solar Capital Ltd. - Form 497

Debt securities denominated or payable in foreign currencies may entail significant risks. These risks include the possibility of significant fluctuations in the foreign currency markets, the imposition or modification of foreign exchange controls and potential illiquidity in the secondary market. These risks will vary depending upon the currency or currencies involved and will be more fully described in the applicable prospectus supplement.

136

DESCRIPTION OF OUR UNITS

As may be specified in a prospectus supplement, we may issue units comprised of one or more of the other securities described in this prospectus in any combination. Each unit will be issued so that the holder of the unit is also the holder of each security included in the unit. Thus, the holder of a unit will have the rights and obligations of a holder of each included security. The applicable prospectus supplement will describe:

the designation and terms of the units and of the securities comprising the units, including whether and under what circumstances the securities comprising the units may be held or transferred separately;

a description of the terms of any unit agreement governing the units;

a description of the provisions for the payment, settlement, transfer or exchange of the units; and

whether the units will be issued in fully registered or global form.

The descriptions of the units and any applicable underlying security or pledge or depositary arrangements in this prospectus and in any prospectus supplement are summaries of the material provisions of the applicable agreements and are subject to, and qualified in their entirety by reference to, the terms and provisions of the applicable agreements, forms of which have been or will be filed as exhibits to the registration statement of which this prospectus forms a part.

137

SHARES ELIGIBLE FOR FUTURE SALE

The shares of our common stock beneficially owned by each of Messrs. Gross and Spohler immediately prior to completion of our initial public offering, including any shares that are attributable to such shares issued pursuant to our dividend reinvestment plan, are no longer subject to lock-up restrictions that each of Messrs. Gross and Spohler agreed to in connection with our initial public offering, and are generally available for resale without restriction, subject to the provisions of Rule 144 promulgated under the Securities Act. In addition, on November 30, 2010, Messrs. Gross and Spohler jointly acquired 115,000 shares of our common stock in a private placement transaction conducted in accordance with Regulation D under the Securities Act. Such shares have been registered with the SEC and are generally available for resale.

138

PLAN OF DISTRIBUTION

We may offer, from time to time, in one or more offerings or series, up to \$1,000,000,000 of our common stock, preferred stock, debt securities, units or warrants representing rights to purchase shares of our common stock, preferred stock or debt securities, in one or more underwritten public offerings, at-the-market offerings, negotiated transactions, block trades, best efforts or a combination of these methods. We may sell the securities through underwriters or dealers, directly to one or more purchasers through agents or through a combination of any such methods of sale. Any underwriter or agent involved in the offer and sale of the securities will be named in the applicable prospectus supplement. A prospectus supplement or supplements will also describe the terms of the offering of the securities, including: the purchase price of the securities and the proceeds we will receive from the sale; any over-allotment options under which underwriters may purchase additional securities from us; any agency fees or underwriting discounts and other items constituting agents or underwriters compensation; the public offering price; any discounts or concessions allowed or re-allowed or paid to dealers; and any securities exchange or market on which the securities may be listed. Only underwriters named in the prospectus supplement will be underwriters of the securities offered by the prospectus supplement.

The distribution of the securities may be effected from time to time in one or more transactions at a fixed price or prices, which may be changed, at prevailing market prices at the time of sale, at prices related to such prevailing market prices, or at negotiated prices. The price at which securities may be distributed may represent a discount from prevailing market prices.

In connection with the sale of the securities, underwriters or agents may receive compensation from us or from purchasers of the securities, for whom they may act as agents, in the form of discounts, concessions or commissions. Underwriters may sell the securities to or through dealers and such dealers may receive compensation in the form of discounts, concessions or commissions from the underwriters and/or commissions from the purchasers for whom they may act as agents. Underwriters, dealers and agents that participate in the distribution of the securities may be deemed to be underwriters under the Securities Act, and any discounts and commissions they receive from us and any profit realized by them on the resale of the securities may be deemed to be underwriting discounts and commissions under the Securities Act. Any such underwriter or agent will be identified and any such compensation received from us will be described in the applicable prospectus supplement. The maximum aggregate commission or discount to be received by any member of FINRA or independent broker-dealer will not be greater than 10% of the gross proceeds of the sale of securities offered pursuant to this prospectus and any applicable prospectus supplement. We may also reimburse the underwriter or agent for certain fees and legal expenses incurred by it.

Any underwriter may engage in over-allotment, stabilizing transactions, short-covering transactions and penalty bids in accordance with Regulation M under the Exchange Act. Over-allotment involves sales in excess of the offering size, which create a short position. Stabilizing transactions permit bids to purchase the underlying security so long as the stabilizing bids do not exceed a specified maximum price. Syndicate-covering or other short-covering transactions involve purchases of the securities, either through exercise of the over-allotment option or in the open market after the distribution is completed, to cover short positions. Penalty bids permit the underwriters to reclaim a selling concession from a dealer when the securities originally sold by the dealer are purchased in a stabilizing or covering transaction to cover short positions. Those activities may cause the price of the securities to be higher than it would otherwise be. If commenced, the underwriters may discontinue any of the activities at any time.

Any underwriters that are qualified market makers on the NASDAQ Global Select Market may engage in passive market making transactions in our common stock on the NASDAQ Global Select Market in accordance with Regulation M under the Exchange Act, during the business day prior to the pricing of the offering, before the commencement of offers or sales of our common stock. Passive market makers must comply with applicable volume and price limitations and must be identified as passive market makers. In general, a passive market maker must display its bid at a price not in excess of the highest independent bid for such security; if all

independent bids are lowered below the passive market maker s bid, however, the passive market maker s bid must then be lowered when certain purchase limits are exceeded. Passive market making may stabilize the market price of the securities at a level above that which might otherwise prevail in the open market and, if commenced, may be discontinued at any time.

We may sell securities directly or through agents we designate from time to time. We will name any agent involved in the offering and sale of securities and we will describe any commissions we will pay the agent in the prospectus supplement. Unless the prospectus supplement states otherwise, our agent will act on a best-efforts basis for the period of its appointment.

Unless otherwise specified in the applicable prospectus supplement, each class or series of securities will be a new issue with no trading market, other than our common stock, which is traded on the NASDAQ Global Select Market. We may elect to list any other class or series of securities on any exchanges, but we are not obligated to do so. We cannot guarantee the liquidity of the trading markets for any securities.

Under agreements that we may enter, underwriters, dealers and agents who participate in the distribution of shares of our securities may be entitled to indemnification by us against certain liabilities, including liabilities under the Securities Act, or contribution with respect to payments that the agents or underwriters may make with respect to these liabilities. Underwriters, dealers and agents may engage in transactions with, or perform services for, us in the ordinary course of business.

If so indicated in the applicable prospectus supplement, we will authorize underwriters or other persons acting as our agents to solicit offers by certain institutions to purchase our securities from us pursuant to contracts providing for payment and delivery on a future date. Institutions with which such contracts may be made include commercial and savings banks, insurance companies, pension funds, investment companies, educational and charitable institutions and others, but in all cases such institutions must be approved by us. The obligations of any purchaser under any such contract will be subject to the condition that the purchase of our securities shall not at the time of delivery be prohibited under the laws of the jurisdiction to which such purchaser is subject. The underwriters and such other agents will not have any responsibility in respect of the validity or performance of such contracts. Such contracts will be subject only to those conditions set forth in the prospectus supplement, and the prospectus supplement will set forth the commission payable for solicitation of such contracts.

We may enter into derivative transactions with third parties, or sell securities not covered by this prospectus to third parties in privately negotiated transactions. If the applicable prospectus supplement indicates, in connection with those derivatives, the third parties may sell securities covered by this prospectus and the applicable prospectus supplement, including in short sale transactions. If so, the third party may use securities pledged by us or borrowed from us or others to settle those sales or to close out any related open borrowings of stock, and may use securities received from us in settlement of those derivatives to close out any related open borrowings of stock. The third parties in such sale transactions will be underwriters and, if not identified in this prospectus, will be identified in the applicable prospectus supplement.

In order to comply with the securities laws of certain states, if applicable, our securities offered hereby will be sold in such jurisdictions only through registered or licensed brokers or dealers.

140

CUSTODIAN, TRANSFER AND DISTRIBUTION PAYING AGENT AND REGISTRAR

Our securities are held under a custody agreement by The Bank of New York Mellon Corporation. The address of the custodian is One Wall Street, New York, New York 10286. American Stock Transfer & Trust Company will act as our transfer agent, distribution paying agent and registrar. The principal business address of our transfer agent is 6201 15th Avenue, Brooklyn, NY 11219, telephone number: (800) 937-5449.

BROKERAGE ALLOCATION AND OTHER PRACTICES

Since we will generally acquire and dispose of our investments in privately negotiated transactions, we will infrequently use brokers in the normal course of our business. Subject to policies established by our board of directors, our investment adviser will be primarily responsible for the execution of the publicly traded securities portion of our portfolio transactions and the allocation of brokerage commissions. Our investment adviser does not expect to execute transactions through any particular broker or dealer, but will seek to obtain the best net results for Solar Capital, taking into account such factors as price (including the applicable brokerage commission or dealer spread), size of order, difficulty of execution, and operational facilities of the firm and the firm s risk and skill in positioning blocks of securities. While our investment adviser generally will seek reasonably competitive trade execution costs, Solar Capital will not necessarily pay the lowest spread or commission available. Subject to applicable legal requirements, our investment adviser may select a broker based partly upon brokerage or research services provided to the investment adviser and Solar Capital and any other clients. In return for such services, we may pay a higher commission than other brokers would charge if the investment adviser determines in good faith that such commission is reasonable in relation to the services provided.

LEGAL MATTERS

Certain legal matters in connection with the securities offered hereby will be passed upon for us by Sutherland Asbill & Brennan LLP, Washington, DC, and Venable LLP, Baltimore Maryland. Certain legal matters in connection with the offering will be passed upon for the underwriters, if any, by the counsel named in the applicable prospectus supplement.

INDEPENDENT REGISTERED PUBLIC ACCOUNTING FIRM

KPMG LLP, our independent registered public accounting firm located at 345 Park Avenue, New York, New York 10154, has audited our financial statements as of December 31, 2011 and 2010 and for the years ended December 31, 2011, 2010 and 2009, as set forth in their reports. We have included our financial statements in this prospectus and elsewhere in the registration statement in reliance on such reports, given on their authority as experts in accounting and auditing.

With respect to the unaudited interim financial information for the periods ended March 31, 2012 and 2011, included herein, the independent registered public accounting firm has reported that they applied limited procedures in accordance with professional standards for a review of such information. However, their separate report included in our quarterly report on Form 10-Q for the quarter ended March 31, 2012, and included herein, states that they did not audit and they do not express an opinion on that interim financial information. Accordingly, the degree of reliance on their report on such information should be restricted in light of the limited nature of the review procedures applied. The accountants are not subject to the liability provisions of Section 11 of the Securities Act for their report on the unaudited interim financial information because that report is not a report or a part of the registration statement prepared or certified by the accountants within the meaning

of Sections 7 and 11 of the Securities Act.

141

AVAILABLE INFORMATION

We have filed with the SEC a registration statement on Form N-2, together with all amendments and related exhibits, under the Securities Act, with respect to the securities offered by this prospectus. The registration statement contains additional information about us and the securities being offered by this prospectus.

We are required to file with or submit to the SEC annual, quarterly and current periodic reports, proxy statements and other information meeting the informational requirements of the Exchange Act. You may inspect and copy these reports, proxy statements and other information, as well as the registration statement and related exhibits and schedules, at the Public Reference Room of the SEC at 100 F Street, NE, Washington, D.C. 20549. You may obtain information on the operation of the Public Reference Room by calling the SEC at 1-800-SEC-0330. The SEC maintains an Internet site that contains reports, proxy and information statements and other information filed electronically by us with the SEC which are available on the SEC s website at http://www.sec.gov. Copies of these reports, proxy and information statements and other information may be obtained, after paying a duplicating fee, by electronic request at the following e-mail address: publicinfo@sec.gov, or by writing to the SEC s Public Reference Section, Washington, D.C. 20549. This information will also be available free of charge by contacting us at Solar Capital Ltd., 500 Park Avenue, New York, NY 10022, by telephone at (212) 993-1670, or on our website at http://www.solarcapltd.com.

142

INDEX TO CONSOLIDATED FINANCIAL STATEMENTS

	Page
Report of Independent Registered Public Accounting Firm	F-2
Report of Independent Registered Public Accounting Firm on Internal Control Over Financial	
Reporting	F-3
Consolidated Statements of Assets and Liabilities as of December 31, 2011 and 2010	F-4
Consolidated Statements of Operations for the years ended December 31, 2011, 2010 and 2009	F-5
Consolidated Statements of Changes in Net Assets for the years ended December 31, 2011, 2010 and 2009	F-6
Consolidated Statements of Cash Flows for the years ended December 31, 2011, 2010 and 2009	F-7
Consolidated Schedules of Investments as of December 31, 2011 and 2010	F-8
Notes to Consolidated Financial Statements	F-16
Schedules of Investments in and Advances to Affiliates (unaudited)	F-35
Report of Independent Registered Public Accounting Firm	F-37
Consolidated Statements of Assets and Liabilities as of March 31, 2012 (unaudited) and December 31, 2011	F-38
Consolidated Statements of Operations for the three months ended March 31, 2012 (unaudited) and March 31, 2011 (unaudited)	F-39
Consolidated Statements of Changes in Net Assets for the three months ended March 31, 2012 (unaudited) and the year ended	
December 31, 2011	F-40
Consolidated Statements of Cash Flows for the three months ended March 31, 2012 (unaudited) and March 31, 2011 (unaudited)	F-41
Consolidated Schedule of Investments as of March 31, 2012 (unaudited)	F-42
Consolidated Schedule of Investments as of December 31, 2011	F-45
Notes to Consolidated Financial Statements (unaudited)	F-48

F-1

Report of Independent Registered Public Accounting Firm

The Board of Directors and Shareholders

Solar Capital Ltd.:

We have audited the accompanying consolidated statements of assets and liabilities, including the consolidated schedules of investments, of Solar Capital Ltd. (the Company) as of December 31, 2011 and 2010, and the related consolidated statements of operations, changes in net assets and cash flows for each of the years in the three-year period ended December 31, 2011. These consolidated financial statements are the responsibility of the Company s management. Our responsibility is to express an opinion on these consolidated financial statements based on our audits.

We conducted our audits in accordance with the standards of the Public Company Accounting Oversight Board (United States). Those standards require that we plan and perform the audit to obtain reasonable assurance about whether the financial statements are free of material misstatement. An audit includes examining, on a test basis, evidence supporting the amounts and disclosure in the financial statements. Our procedures included confirmation of securities owned as of December 31, 2011, by correspondence with the custodian or by other appropriate auditing procedures. An audit also includes assessing the accounting principles used and significant estimates made by management, as well as evaluating the overall financial statement presentation. We believe that our audits provide a reasonable basis for our opinion.

In our opinion, the consolidated financial statements referred to above present fairly, in all material respects, the financial position of Solar Capital Ltd. as of December 31, 2011 and 2010, and the results of its operations, the changes in its net assets and cash flows for each of the years in the three-year period ended December 31, 2011, in conformity with U.S. generally accepted accounting principles.

We also have audited, in accordance with the standards of the Public Company Accounting Oversight Board (United States), Solar Capital Ltd. s internal control over financial reporting as of December 31, 2011, based on criteria established in *Internal Control Integrated Framework*, issued by the Committee of Sponsoring Organizations of the Treadway Commission (COSO), and our report dated February 22, 2012 expressed an unqualified opinion on the effectiveness of the Company s internal control over financial reporting.

/s/ KPMG LLP

New York, New York

February 22, 2012

F-2

Report of Independent Registered Public Accounting Firm

On Internal Control Over Financial Reporting

The Board of Directors and Shareholders

Solar Capital Ltd.:

We have audited Solar Capital Ltd. s (the Company) internal control over financial reporting as of December 31, 2011, based on criteria established in *Internal Control Integrated Framework* issued by the Committee of Sponsoring Organizations of the Treadway Commission (COSO). Management of the Company is responsible for maintaining effective internal control over financial reporting and for its assessment of the effectiveness of internal control over financial reporting, included in the Annual Report on Form 10-K, and Item 9A, Controls and Procedures Management s Report on Internal Control Over Financial Reporting. Our responsibility is to express an opinion on the Company s internal control over financial reporting based on our audit.

We conducted our audit in accordance with the standards of the Public Company Accounting Oversight Board (United States). Those standards require that we plan and perform the audit to obtain reasonable assurance about whether effective internal control over financial reporting was maintained in all material respects. Our audit included obtaining an understanding of internal control over financial reporting, assessing the risk that a material weakness exists, and testing and evaluating the design and operating effectiveness of internal control based on the assessed risk. Our audit also included performing such other procedures as we considered necessary in the circumstances. We believe that our audit provides a reasonable basis for our opinion.

A company s internal control over financial reporting is a process designed to provide reasonable assurance regarding the reliability of financial reporting and the preparation of financial statements for external purposes in accordance with U.S. generally accepted accounting principles. A company s internal control over financial reporting includes those policies and procedures that (1) pertain to the maintenance of records that, in reasonable detail, accurately and fairly reflect the transactions and dispositions of the assets of the company; (2) provide reasonable assurance that transactions are recorded as necessary to permit preparation of financial statements in accordance with generally accepted accounting principles, and that receipts and expenditures of the company are being made only in accordance with authorizations of management and directors of the company; and (3) provide reasonable assurance regarding prevention or timely detection of unauthorized acquisition, use, or disposition of the company s assets that could have a material effect on the financial statements.

Because of its inherent limitations, internal control over financial reporting may not prevent or detect misstatements. Also, projections of any evaluation of effectiveness to future periods are subject to the risk that controls may become inadequate because of changes in conditions, or that the degree of compliance with the policies or procedures may deteriorate.

In our opinion, Solar Capital Ltd. maintained, in all material respects, effective internal control over financial reporting as of December 31, 2011, based on criteria established in *Internal Control Integrated Framework* issued by COSO.

We also have audited, in accordance with the standards of the Public Company Accounting Oversight Board (United States), the consolidated statements of assets and liabilities of Solar Capital Ltd. as of December 31, 2011 and 2010, and the related consolidated statements of operations, changes in net assets and cash flows for each of the years in the three-year period ended December 31, 2011, and our report dated February 22, 2012 expressed an unqualified opinion on those consolidated financial statements.

/s/ KPMG LLP

New York, New York

February 22, 2012

SOLAR CAPITAL LTD.

CONSOLIDATED STATEMENTS OF ASSETS AND LIABILITIES

(in thousands, except per share amounts)

	December 31, 2011	December 31, 2010
Assets		
Investments at fair value:		
Companies more than 25% owned (cost: \$47,910 and \$20,511, respectively)	\$ 53,454	\$ 20,508
Companies 5% to 25% owned (cost: \$41,819 and \$34,806, respectively)	35,820	29,235
Companies less than 5% owned (cost: \$1,062,844 and \$1,008,244, respectively)	955,769	926,478
Total investments (cost: \$1,152,573 and \$1,063,561, respectively)	1,045,043	976,221
Cash and cash equivalents	11,787	288,732
Interest and dividends receivable	9,763	5,592
Deferred credit facility costs	3,635	5,904
Fee revenue receivable	4,379	3,935
Derivative assets (cost \$2,938 and \$0, respectively)	649	604
Receivable for investments sold	3,225	10,560
Deferred offering costs	469	,
Prepaid expenses and other receivables	481	243
Total Assets	1,079,431	1,291,791
Liabilities		
Credit facilities payable	201,355	400,000
Term loan	35,000	35,000
Payable for investments purchased	22,443	14,625
Due to Solar Capital Partners LLC:		
Investment advisory and management fee payable	5,277	4,892
Performance-based incentive fee payable	5,203	4,347
Interest payable	1,063	597
Deferred fee revenue	318	1,242
Due to Solar Capital Management LLC	1,069	773
Derivative liabilities		1,539
Income taxes payable	720	329
Other accrued expenses and payables	1,042	1,453
Total Liabilities	273,490	464,797
Not A contra		
Net Assets		
Common stock, par value \$0.01 per share 36,608,038 and 36,383,158 shares issued and outstanding, respectively, 200,000,000 shares authorized	366	364
Paid-in capital in excess of par	928,180	926,991
Under (over) distributed net investment income	2,245	(1,545)
Accumulated net realized losses	(18,379)	(10,541)
Net unrealized depreciation	(106,471)	(88,275)
Total Net Assets	\$ 805,941	\$ 826,994
Number of shares outstanding	36,608,038	36,383,158
Net Asset Value Per Share	\$ 22.02	\$ 22.73

Edgar Filing: Solar Capital Ltd. - Form 497

See notes to consolidated financial statements.

F-4

SOLAR CAPITAL LTD.

CONSOLIDATED STATEMENTS OF OPERATIONS

(in thousands, except shares)

	Year ended December 31, 2011	Year ended December 31, 2010	Year ended December 31, 2009
INVESTMENT INCOME:			
Interest and dividends:			
Companies more than 25% owned	\$ 6,963	\$ 670	\$
Companies 5% to 25% owned		7,673	9,190
Other interest and dividend income	131,937	116,298	100,480
Total investment income	138,900	124,641	109,670
EXPENSES:			
Investment advisory and management fees	20,596	18,296	16,738
Performance-based incentive fee	20,476	17,305	16,815
Interest and other credit facility expenses	9,212	14,276	2,636
Administrative service fee	1,638	1,294	2,020
Other general and administrative expenses	4,326	3,930	3,971
Total operating expenses	56,248	55,101	42,180
Net investment income before income tax expense	82,652	69,540	67,490
Income tax expense	748	328	228
Net investment income	81,904	69,212	67,262
REALIZED AND UNREALIZED GAIN (LOSS) ON INVESTMENTS, DERIVATIVES AND FOREIGN CURRENCIES:			
Net realized gain (loss):			
Investments:			
Companies more than 25% owned			(30)
Companies 5% to 25% owned	784	16,397	
Companies less than 5% owned	3,092	(55,762)	(253,364)
Net realized gain (loss) on investments	3,876	(39,365)	(253,394)
Derivatives	(5,620)	(3,124)	(12,608)
Foreign currency exchange	(418)	3,521	1,104
Net realized loss before income taxes	(2,162)	(38,968)	(264,898)
Income tax expense	231		
Net realized loss	(2,393)	(38,968)	(264,898)
Net change in unrealized gain (loss):			
Investments:			
Companies more than 25% owned	5,547	997	(3,900)

Edgar Filing: Solar Capital Ltd. - Form 497

Companies 5% to 25% owned		(428)		(13,892)		3,823
Companies less than 5% owned		(25,309)		126,403		287,748
Net unrealized gain (loss) on investments		(20,190)		113,508		287,671
Derivatives		(1,354)		(1,204)		(2,583)
Foreign currency exchange		3,348		(663)		(516)
Net change in unrealized gain (loss)		(18,196)		111,641		284,572
Net realized and unrealized gain (loss) on investments,						
derivatives and foreign currencies		(20,589)		72,673		19,674
Net increase in net assets resulting from operations	\$	61,315	\$	141,885	\$	86,936
Earnings per share	\$	1.68	\$	4.27	\$	2.65
= =	olidated f	inancial statement	·s		·	

SOLAR CAPITAL LTD.

CONSOLIDATED STATEMENTS OF CHANGES IN NET ASSETS

(in thousands except shares)

	 		Year ended December 31, 2010		ear ended nber 31, 2009
Increase (decrease) in net assets resulting from operations:					
Net investment income	\$ 81,904	\$	69,212	\$	67,262
Net realized loss	(2,393)		(38,968)		(264,898)
Net change in unrealized gain (loss)	(18,196)		111,641		284,572
Net increase in net assets resulting from operations	61,315		141,885		86,936
Dividends to shareholders declared(1)	(87,532)		(72,657)		(241,706)
Capital transactions:					
Proceeds from shares sold			184,215		
Common stock offering costs			(10,198)		
Senior notes issued in Solar Capital Merger			(125,000)		
Reinvestment of dividends	5,164		10,846		
Net increase in net assets resulting from capital transactions	5,164		59,863		
Net increase (decrease) in net assets	(21,053)		129,091		(154,770)
Net assets at beginning of year	826,994		697,903		852,673
Net assets at end of year	\$ 805,941	\$	826,994	\$	697,903

⁽¹⁾ For the year ended December 31, 2009, represents distributions to Solar Capital LLC unit holders declared. See notes to consolidated financial statements

SOLAR CAPITAL LTD.

CONSOLIDATED STATEMENTS OF CASH FLOWS

(in thousands except shares)

	Year ended December 31, 2011	Year ended December 31, 2010	Year ended December 31, 2009
Cash Flows from Operating Activities:			
Net increase in net assets from operations	\$ 61,315	\$ 141,885	\$ 86,936
Adjustments to reconcile net increase in net assets from operations			
to net cash provided by operating activities:			
Net realized (gain) loss from investments	(3,876)	39,365	253,394
Net realized (gain) loss from foreign currency exchange	418	(3,521)	(1,104)
Net change in unrealized (gain) loss on investments	20,190	(113,508)	(287,671)
Net change in unrealized loss on derivatives	1,354	1,204	2,583
(Increase) decrease in operating assets:			
Purchase of investment securities	(433,637)	(381,521)	(214,109)
Proceeds from disposition of investment securities	348,083	342,582	153,461
Receivable for investments sold	7,335	(10,560)	
Interest and dividends receivable	(4,171)	1,955	3,194
Purchase of interest rate caps	(2,938)		
Fee revenue receivable	(444)	1,889	(829)
Deferred offering costs	(469)	1,478	(772)
Deferred credit facility costs	2,269	(4,990)	549
Foreign tax receivable			101
Withholding tax receivable			16,505
Prepaid expenses and other receivables	(238)	306	(308)
Increase (decrease) in operating liabilities:	, ,		
Payable for investments purchased	7,818	14,625	
Investment advisory and management fee payable	385	(3,771)	3,369
Performance-based incentive fee payable	856	(4,170)	3,012
Deferred fee revenue	(924)	(2,290)	(460)
Due to Solar Capital Management LLC	296	(139)	(173)
Income taxes payable	391	(206)	(1,200)
Interest payable	466	444	153
Other accrued expenses and payables	(411)	(478)	555
Net Cash Provided by Operating Activities	4,068	20,579	17,186
Cash Flows from Financing Activities:			
Proceeds from shares sold		184,215	
Common stock offering costs		(10,198)	
Cash dividends paid	(82,368)	(61,811)	
Distributions to Solar Capital LLC unit holders paid in cash	, ,	(75,136)	(166,570)
Proceeds from borrowings on term loan		35,000	
Repayments of borrowings on senior notes		(125,000)	
Proceeds from borrowings on credit facilities	1,316,760	845,000	383,034
Repayments of borrowings on credit facilities	(1,515,405)	(529,592)	(293,816)
Net Cash Provided by (Used in) Financing Activities	(281,013)	262,478	(77,352)
	(276,945)	283,057	(60,166)

Edgar Filing: Solar Capital Ltd. - Form 497

NET INCREASE (DECREASE) IN CASH AND CASH

EQUIVALENTS

CASH AND CASH EQUIVALENTS AT BEGINNING OF			
YEAR	288,732	5,675	65,841
CASH AND CASH EQUIVALENTS AT END OF YEAR	\$ 11,787	\$ 288,732	\$ 5,675
Supplemental disclosure of cash flow information:			
Cash paid for interest	\$ 6,038	\$ 11,454	\$ 1,410
Cash paid for income taxes	\$ 588	\$ 534	\$ 1,428
Non-cash financing activity:			
Reinvestment of dividends	\$ 5,164	\$ 10,846	\$
Issuance of Senior Notes	\$	\$ 125,000	\$
Distributions payable	\$	\$	\$ 75,136

See notes to consolidated financial statements.

SOLAR CAPITAL LTD.

CONSOLIDATED SCHEDULE OF INVESTMENTS

December 31, 2011

 $(in\ thousands,\ except\ shares)$

D 14 (1)	* * .	T / //2	3.5	Par Amount/	a .	Fair
Description(1)	Industry	Interest(2)	Maturity	Shares	Cost	Value
Bank Debt/Senior Secured Loans 39.46%						
	Insurance	9.00%	5/24/2019	\$ 40,000	\$ 39,811	\$ 39,517
Asurion Corporation(18)	Telecommunications	10.00%	3/25/2015	8.324	8.186	8.324
Arrigan SH. L. G. (10)		10.00%	12/31/2014	3,728	3,678	3,671
AviatorCap SII, LLC I(10)	Aerospace & Defense			- ,	- ,	- ,
AviatorCap SII, LLC II(10)	Aerospace & Defense	11.00%	12/31/2014	5,697	5,618	5,611
AviatorCap SII, LLC III(10)	Aerospace & Defense	13.00%	12/31/2014	8,856	8,696	8,724
Direct Buy Inc.(20)	Home, Office Furnishing & Durable	12 000	2/1/2017	25.000	24.222	5.075
F. I. II. C. (10)	Consumer Prds	12.00%	2/1/2017	25,000	24,332	5,875
Fulton Holding Corp(18)	Retail Stores	13.74%	5/28/2016	35,000	34,155	35,000
Grakon, LLC	Machinery	12.00%	12/31/2015	9,524	7,610	9,286
Good Sam Enterprise, LLC	Insurance	11.50%	12/1/2016	7,000	6,523	6,860
Grocery Outlet Inc.	Grocery	10.50%	12/15/2017	33,600	32,599	32,592
Isotoner Corporation	Personal & Nondurable Consumer					
	Products	10.75%	1/8/2018	39,000	37,895	37,830
Interactive Health Solutions,						
Inc.(18)(19)	Healthcare, Education & Childcare	11.50%	10/4/2016	20,131	19,691	19,930
MYI Acquiror Corporation(3)(4)(8)	Insurance	13.00%(7)	3/13/2017	31,500	30,899	31,500
Roundy s Supermarkets, Inc. 2nd						
Lien(18)	Grocery	10.00%	4/16/2016	22,000	21,685	22,069
Southern Auto Finance Company	Banking	13.50%	10/19/2017	25,000	24,453	24,437
Spencer Spirit Holdings, Inc.	Retail Stores	11.00%	5/1/2017	10,000	10,000	10,000
Transplace Texas, LP(18)	Cargo Transport	11.00%	4/12/2017	20,000	19,533	19,500
USAW 767(10)	Aerospace & Defense	14.50%	12/31/2012	4,904	4,850	4,831
ViaWest Inc(18)	Personal, Food & Misc. Services	13.50%(7)	5/20/2016	33,255	32,520	32,756
Vision Holding Corp.(18)	Healthcare, Education & Childcare	12.00%	11/23/2016	37,500	36,869	37,125
VPSI, Inc.(17)	Personal Transportation	12.00%	12/23/2015	16,958	16,598	16,958
T . I D . I D I . (G .) .						
Total Bank Debt/Senior Secured				ф. 42 C ОПП	ф. 42 C 201	# 412 20 6
Loans				\$ 436,977	\$ 426,201	\$ 412,396
Subordinated Debt/Corporate						
Notes 52.33%						
Adams Outdoor Advertising	Diversified/Conglomerate Service	18.00%	12/8/2015	\$ 42,500	\$ 41,878	\$ 42,075
AMC Entertainment Holdings, Inc.	Leisure, Amusement, Entertainment	5.55%(7)	6/13/2012	27,141	27,086	26,462
CIBT Solutions	Leisure, Amusement, Entertainment	13.50%	6/15/2018	36,200	35,389	35,386
Crosman Corporation	Leisure, Amusement, Entertainment	13.00%(7)	10/15/2016	15,219	14,808	14,762
DSW Group, Inc.	Beverage, Food & Tobacco	15.00%(7)	4/24/2012	125,106	124,972	106,340
Earthbound Farm(18)	Farming & Agriculture	14.25%	6/21/2017	58,947	57,739	56,590
Grakon Holdings LLC Sr	Machinery	14.00%(7)	12/31/2015	1,588	1,588	1,469
Grakon Holdings LLC Jr	Machinery	12.00%(7)	12/31/2015	15,118	12,344	7,710
Granite Global Solutions		-=(-)		,	,-	.,
Corp.(3)(16)	Insurance	13.50%	5/31/2016	29,983	30,234	29,121
Magnolia River, LLC	Hotels, Motels, Inns and Gaming	14.00%	4/28/2014	19,064	18,664	19,064
Midcap Financial Intermediate	110to15, 1410to15, 11115 and Gailling	17.00/0	7/20/2017	17,004	10,004	12,004
Holdings, LLC(18)	Banking	14.25%	7/9/2015	75.000	73,542	75,000
ProSieben Sat.1 Media AG(3)(6)	Broadcasting & Entertainment	8.83%(7)	3/6/2017	21,125	20,261	10,508
1 Toblecoli ball I Media AO(3)(0)	Droadeasting & Entertainment	0.0370(1)	3/0/2017	21,123	20,201	10,500

Edgar Filing: Solar Capital Ltd. - Form 497

Richelieu Foods, Inc.(17)	Beverage, Food & Tobacco	13.75%	5/18/2016	22,500	21,972	21,150
Rug Doctor L.P.(18)		15.50% to 20.00%(7)				
	Personal, Food & Misc. Services	(wtd. avg. 17.54%)	10/31/2014	51,225	48,034	47,383
Shoes For Crews, LLC(17)	Textiles & Leather	13.75%(7)	7/23/2016	15,650	15,318	15,650
Weetabix Group(3)(5)	Beverage, Food & Tobacco	9.22%(7)	9/14/2016	15,986	18,589	12,469
Weetabix Group(3)(5)	Beverage, Food & Tobacco	10.03%(7)	5/3/2017	34,294	41,739	25,720
Total Subordinated						
Debt/Corporate Notes				\$ 606,646	\$ 604,157	\$ 546,859

SOLAR CAPITAL LTD.

CONSOLIDATED SCHEDULE OF INVESTMENTS (continued)

December 31, 2011

(in thousands, except shares)

Description(1)	Industry	Interest(2)	Maturity	Par Amount/ Shares		Cost		Fair Value
Preferred Equity 1.40%	iiidasti j	111001 050(2)	1.14004110	51111 05		0000		, 4144
SODO Corp.(10)(13)	Aerospace & Defense	8.43%(7)		1,912	\$	2,009	\$	1,949
SOCAY Corp.(10)(13)	Aerospace & Defense	8.59%(7)		12,357		13,059		12,668
Wyle Laboratories	Aerospace & Defense	8.00%	7/17/2015	387		39		47
Total Preferred Equity					\$	15,107	\$	14,664
Common Equity / Partnership Interests / Warrants 6.81%								
Ark Real Estate Partners LP(9)(11)(12)	Buildings & Real Estate			41,818,834	\$	41,819	\$	35,820
Grakon, LLC	Machinery			1,714,286		1,714		
Grakon, LLC Warrants	Machinery			3,518,001				
Great American Group Inc.(14)	Personal, Food & Misc. Services			572,800		2,681		69
Great American Group Inc.(15)	Personal, Food & Misc. Services			187,500		3		23
National Specialty Alloys, LLC(10)	Mining, Steel, Iron & Nonprecious Metals			1.000.000		10.000		16,000
Nuveen Investments, Inc.	Finance			3,486,444		30,875		7,844
NXP Semiconductors Netherlands				.,,		,,,,,,,,		- ,-
B.V.(3)	Electronics			645,292		17,592		9,918
Seven West Media Limited	Broadcasting & Entertainment			437,687		2,424		1,450
Total Common Equity/Partnerships Interests / Warrants								
					\$	107,108	\$	71,124
Total Investments					\$ 1	1,152,573	\$ 1	,045,043

- (1) We generally acquire our investments in private transactions exempt from registration under the Securities Act of 1933, as amended (the Securities Act.).

 Our investments are therefore generally subject to certain limitations on resale, and may be deemed to be restricted securities under the Securities Act.
- (2) For each debt investment we have provided the current interest rate in effect as of December 31, 2011. Variable rate debt investments generally bear interest at a rate that may be determined by reference to LIBOR or EURIBOR, and which may reset daily, quarterly or semi-annually.
- (3) The following entities are domiciled outside the United States and the investments are denominated in British Pounds, Euro, Canadian Dollars or Australian Dollars: Weetabix Group in the United Kingdom; ProSieben Sat.1 Media AG in Germany; Granite Global Solutions Corp. in Canada; and Seven West Media Group Pty Limited in Australia. NXP Semiconductors Netherlands B.V. is domiciled in the Netherlands and \$14,750 of MYI Aquiror Corporation is domiciled in the United Kingdom, but these assets are denominated in US Dollars. All other investments are domiciled in the United States.
- (4) Solar Capital Ltd. s foreign domiciled portion of MYI Aquiror Corporation is held through its wholly-owned subsidiary Solar Capital Luxembourg I S.a.r.l.
- (5) Solar Capital Ltd. s investments in Weetabix Group are held through its wholly-owned subsidiary Solar Capital Luxembourg I S.a.r.l.
- (6) Solar Capital Ltd. s investments in ProSieben Sat. 1 Media AG are held through its wholly-owned subsidiary Solar Capital Luxembourg I S.a.r.l.
- (7) Coupon is payable in cash and/or in kind (PIK).
- (8) Includes an unfunded commitment of \$6,000.
- (9) Solar Capital Ltd. has an unfunded commitment of \$2,879.
- (10) Denotes a Control Investment. Control Investments are defined in the 1940 Act as investments in those companies that the Company is deemed to Control. Generally, under the Investment Company Act of 1940, as amended (the 1940 Act), the Company is deemed to Control a company in which it has invested if it owns 25% or more of the voting securities of such company or has greater than 50% representation on its board.
- (11) Denotes an Affiliate Investment. Affiliate Investments are investments in those companies that are Affiliate Companies of the Company, as defined in the 1940 Act, which are not Control Investments. The Company is deemed to be an Affiliate of a company in which it has invested if it owns 5%

Edgar Filing: Solar Capital Ltd. - Form 497

or more but less than 25% of the voting securities of such company.

- (12) Solar Capital Ltd. s investment in Ark Real Estate Partners LP is held through its taxable subsidiary SLRC ADI Corp.
- (13) SODO Corp. and SOCAY Corp. own equity interests that represent a majority of the equity ownership in Aviator Cap SII, LLC and USAW 767. Solar Capital Ltd. s investments in SODO Corp. and SOCAY Corp. each include a one dollar investment in common shares.
- (14) Founders Shares.
- (15) Contingent Founders Shares.
- (16) Includes an unfunded commitment of \$15,600 Canadian Dollars or \$15,313 U.S Dollars as of December 31, 2011.

F-9

SOLAR CAPITAL LTD.

CONSOLIDATED SCHEDULE OF INVESTMENTS (continued)

December 31, 2011

(in thousands, except shares)

- (17) Indicates an investment held by Solar Capital Ltd. through its wholly-owned subsidiary Solar Capital Funding II LLC. Such investments are pledged as collateral under the Senior Secured Loan Facility (see Note 6 to the consolidated financial statements) and are not generally available to the creditors of Solar Capital Ltd. Unless otherwise noted, as of December 31, 2011, all other investments were pledged as collateral for the Senior Secured Revolving Credit Facility and the Term Loan (see Note 6 to the consolidated financial statements).
- (18) Indicates an investment partially held by Solar Capital Ltd. through its wholly-owned subsidiary Solar Capital Funding II LLC. (See note 17 above for further explanation.) Par amounts held through Solar Capital Funding II LLC include: Asurion \$14,224; Fulton Holding Corp. \$18,000; Interactive Health Solutions, Inc. \$10,236; Roundy s Supermarkets Inc. \$10,000; Transplace Texas, LP \$18,800; ViaWest Inc. \$15,239; Vision Holding Corp \$13,883; Earthbound \$23,500; Midcap Financial Intermediate Holdings, LLC \$23,500; and Rug Doctor L.P. \$9,515. Remaining par balances are held directly by Solar Capital Ltd.
- (19) Includes an unfunded commitment of \$1,250.
- (20) Investment is on non-accrual status.

See notes to consolidated financial statements.

F-10

SOLAR CAPITAL LTD.

CONSOLIDATED SCHEDULE OF INVESTMENTS (continued)

December 31, 2011

	Percentage of Total
Industry Classification	Investments (at fair value) as of December 31, 2011
Beverage, Food & Tobacco	16%
Insurance	10%
Banking	10%
Personal, Food & Misc. Services	8%
Leisure, Amusement, Entertainment	7%
Healthcare, Education & Childcare	5%
Farming & Agriculture	5%
Grocery	5%
Retail Stores	4%
Diversified/Conglomerate Service	4%
Personal & Nondurable Consumer Products	4%
Aerospace & Defense	4%
Buildings & Real Estate	3%
Cargo Transport	2%
Hotels, Motels, Inns and Gaming	2%
Machinery	2%
Personal Transportation	2%
Mining, Steel, Iron & Nonprecious Metals	1%
Textiles & Leather	1%
Broadcasting & Entertainment	1%
Electronics	1%
Telecommunications	1%
Finance	1%
Home, Office Furnishing & Durable Consumer Prds	1%
	100.00%

See notes to consolidated financial statements.

F-11

SOLAR CAPITAL LTD.

CONSOLIDATED SCHEDULE OF INVESTMENTS

December 31, 2010

(in thousands, except shares)

Description(1)	Industry	Interest(2)	Maturity	Amount/ Shares	Cost	Fair Value
Bank Debt/Senior Secured						
Loans 25.3%						
Asurion Corporation(18)	Insurance	6.76%	7/3/2015	\$ 49,310	\$ 49,266	\$ 46,609
Classic Cruises Holdings(5)	Leisure, Amusement, Entertainment	10.11%	1/31/2015	26,000	25,478	23,920
Emdeon Business Services LLC	Healthcare, Education & Childcare	5.26%	5/16/2014	15,000	15,087	14,850
Fulton Holding Corp(18)	Retail Stores	13.82%	5/28/2016	35,000	33,964	35,000
Ram Energy Resources, Inc.	Oil & Gas	12.75%	11/29/2012	9,270	9,247	8,899
Roundy s Supermarkets, Inc.(18)	Grocery	10.00%	4/16/2016	22,000	21,612	22,371
USAW 767(10)	Aerospace & Defense	14.50%	12/31/2012	6,753	6,621	6,618
ViaWest Inc(18)	Personal, Food & Misc. Services	13.50%(21)	5/20/2016	32,757	31,863	31,774
Vision Holding Corp.	Healthcare, Education & Childcare	12.00%	11/23/2016	40,000	39,238	39,225
VPSI, Inc.	Personal Transportation	12.00%	12/23/2015	18,333	17,877	17,875
Total Bank Debt/Senior Secured Loans				\$ 254,423	\$ 250,253	\$ 247,141
Subordinated Debt/Corporate						
Notes 66.6%						
Ares Capital Corporation(17)	Finance	6.00%	4/1/2012	\$ 15,393	\$ 12,046	\$ 15,947
Ares Capital Corporation(18)	Finance	6.63%	7/15/2011	14,500	12,552	14,784
Adams Outdoor Advertising	Diversified/Conglomerate Service	18.00%	12/8/2015	42,500	41,784	41,775
AMC Entertainment Holdings, Inc.	Leisure, Amusement, Entertainment	5.30%(21)	6/13/2012	25,729	25,564	23,414
Booz Allen	Aerospace & Defense	13.00%	7/31/2016	17,362	17,103	17,927
Direct Buy Inc.(18)	Home, Office Furnishing & Durable Consumer Prds	16.00%	5/30/2013	38,100	37,724	34,614
DS Waters	Beverage, Food & Tobacco	15.00%(21)	4/24/2012	107,759	107,158	100,216
Earthbound(18)	Farming & Agriculture	14.25%	6/21/2017	58,947	57,475	58,358
Fleetpride Corporation(18)	Cargo Transport	11.50%	10/1/2014	43,000	43,119	41,065
Grakon, LLC(12)	Machinery	14.00%(21)	6/19/2013	22,084	18,620	6,625
Iglo Birds Eye Group Limited(3)(4)	Beverage, Food & Tobacco	11.79%(21)	11/3/2016	5,100	5,131	5,144
Iglo Birds Eye Group Limited(3)(4)	Beverage, Food & Tobacco	11.33%(21)	11/3/2016	12,378	15,257	12,427
Magnolia River, LLC	Hotels, Motels, Inns and Gaming	14.00%	4/28/2014	19,064	18,492	18,111
Midcap Financial Intermediate						
Holdings, LLC(16) (18)	Banking	14.25%	7/9/2015	75,000	73,205	73,125
ProSieben Sat.1 Media AG(3)(8)	Broadcasting & Entertainment	8.14%(21)	3/6/2017	21,059	19,813	17,247
Richelieu Foods, Inc.(17)	Beverage, Food & Tobacco	13.75%	5/18/2016	22,500	21,901	21,881
Rug Doctor L.P.(18)	Personal, Food & Misc. Services	13.50% to 16.00%(21)	10/31/2014	49,715	47,828	47,229
		(avg. 14.95%)				
Seven Media Group Pty Limited(3)	Broadcasting & Entertainment	11.18%	12/29/2013	20,712	16,328	20,297
Seven Media Group Pty Limited(3)	Broadcasting & Entertainment	12.00%(21)	12/29/2013	8,794	6,212	8,003
Shoes For Crews, LLC(17)	Textiles & Leather	13.75%	7/23/2016	15,650	15,249	15,650
Tri-Star Electronics International,						
Inc.	Aerospace & Defense	15.25%	8/2/2013	22,834	22,743	21,236
Weetabix Group(3)(7)	Beverage, Food & Tobacco	10.53%(21)	9/14/2016	14,586	17,092	11,304
Weetabix Group(3)(7)	Beverage, Food & Tobacco	10.03%(21)	5/7/2017	31,206	38,421	23,405
Total Subordinated Debt/Corporate Notes				\$ 703,972	\$ 690,817	\$ 649,784

F-12

SOLAR CAPITAL LTD.

CONSOLIDATED SCHEDULE OF INVESTMENTS (continued)

December 31, 2010

(in thousands, except shares)

Description(1)	Industry	Interest(2)	Maturity	Par Amount/ Shares	Cost	Fair Value
Preferred Equity 0.4%						
SODO Corp.(10)(20)	Aerospace & Defense	10.00% (21)		388	\$ 390	\$ 390
SOCAY Corp.(10)(20)	Aerospace & Defense	10.00% (21)		3,484	3,500	3,500
Wyle Laboratories	Aerospace & Defense	8.00%	7/17/2015	387	39	44
Total Preferred Equity					\$ 3,929	\$ 3,934
Common Equity / Partnership Interests / Warrants 7.7%						
Ark Real Estate Partners LP(9)(11)(19)	Buildings & Real Estate			34,806,121	\$ 34,806	\$ 29,235
Direct Buy Inc.	Home, Office Furnishing & Durable Consumer					
	Prds			5,000,000	5,000	2,500
Global Garden Products(3)(6)	Farming & Agriculture			88,483		
Grakon, LLC	Machinery			1,714,286	1,714	
Great American Group Inc.(13)	Personal, Food & Misc. Services			572,800	2,681	281
Great American Group Inc.(14)	Personal, Food & Misc. Services			187,500	3	92
National Specialty Alloys, LLC(10)	Mining, Steel, Iron &					
	Nonprecious Metals			1,000,000	10,000	10,000
Nuveen Investments, Inc.	Finance			3,000,000	30,000	7,500
NXP Semiconductors Netherlands						
B.V.(3)(15)	Electronics			1,139,081	31,057	21,897
Seven Media Group Pty Limited(3)	Broadcasting & Entertainment			4,285,714	3,301	3,857
Total Common Equity/Partnerships Interests /	·					
Warrants					\$ 118,562	\$ 75,362
Total Investments					\$ 1,063,561	\$ 976,221

- (1) We generally acquire our investments in private transactions exempt from registration under the Securities Act. Our investments are therefore generally subject to certain limitations on resale, and may be deemed to be restricted securities under the Securities Act.
- (2) A majority of the variable rate debt investments bear interest at a rate that may be determined by reference to LIBOR or EURIBOR, and which reset daily, quarterly or semi-annually. For each debt investment we have provided the current interest rate in effect as of December 31, 2010.
- (3) The following entities are domiciled outside the United States and the investments are denominated in either Euro, British Pounds or Australian Dollars: Iglo Birds Eye Group Limited, Global Garden Products and Weetabix Group in the United Kingdom; ProSieben Sat.1 Media AG in Germany; and Seven Media Group Pty Limited in Australia. NXP Semiconductors Netherlands B.V. is domiciled in the Netherlands and is denominated in U.S. dollars. All other investments are domiciled in the United States.
- (4) Solar Capital Ltd. s investments in Iglo Birds Eye Group Limited are held through its wholly-owned subsidiary Solar Capital Luxembourg I S.a.r.l.
- (5) Solar Capital Ltd. s investments in Classic Cruises Holdings are held through its wholly-owned subsidiary Solar Capital Luxembourg I S.a.r.l.
- (6) Solar Capital Ltd. s investments in Global Garden Products are held through its wholly-owned subsidiary Solar Capital Luxembourg I S.a.r.l.
- (7) Solar Capital Ltd. s investments in Weetabix Group are held through its wholly-owned subsidiary Solar Capital Luxembourg I S.a.r.l.
- (8) Solar Capital Ltd. s investments in ProSieben Sat. 1 Media AG are held through its wholly-owned subsidiary Solar Capital Luxembourg I S.a.r.l.
- (9) Solar Capital Ltd. has an unfunded commitment of \$9,946.
- (10) Denotes a Control Investment. Control Investments are defined in the 1940 Act as investments in those companies that the Company is deemed to Control. Generally, under the 1940 Act, the Company is deemed to Control a company in which it has invested if it owns 25% or more of the voting securities of

Edgar Filing: Solar Capital Ltd. - Form 497

- such company or has greater than 50% representation on its board.
- (11) Denotes an Affiliate Investment. Affiliate Investments are investments in those companies that are Affiliate Companies of the Company, as defined in the 1940 Act, which are not Control Investments. The Company is deemed to be an Affiliate of a company in which it has invested if it owns 5% or more but less than 25% of the voting securities of such company.
- (12) Investment is on non-accrual status
- (13) Founders Shares
- (14) Contingent Founders Shares
- (15) Administrative agent to NXP management equity plan
- (16) Includes an unfunded par commitment of \$15,000

F-13

SOLAR CAPITAL LTD.

CONSOLIDATED SCHEDULE OF INVESTMENTS (continued)

December 31, 2010

(in thousands, except shares)

- (17) Indicates an investment held by Solar Capital Ltd. through its wholly-owned subsidiary Solar Capital Funding II LLC. Such investments are pledged as collateral under the Senior Secured Loan Facility (see Note 6 to the consolidated financial statements) and are not generally available to the creditors of Solar Capital Ltd. Unless otherwise noted, as of December 31, 2010, all other investments were pledged as collateral for the Senior Secured Revolving Credit Facility and the Term Loan (see Note 6 to the consolidated financial statements).
- (18) Indicates an investment partially held by Solar Capital Ltd. through its wholly-owned subsidiary Solar Capital Funding II LLC. (See note 17 above for further explanation.) Par amounts held through Solar Capital Funding II LLC include: Asurion \$14,224; Fulton Holding Corp. \$18,000; Roundy s Supermarkets Inc. \$10,000; ViaWest Inc. \$15,054; Ares Capital Corporation \$12,000; Direct Buy Inc. \$15,000; Earthbound \$23,500; Fleetpride Corporation \$23,500; Midcap Financial Intermediate Holdings, LLC \$23,500; and Rug Doctor L.P. \$9,371. Remaining par balances are held directly by Solar Capital Ltd.
- (19) Solar Capital Ltd. s investments in Ark Real Estate Partners LP are held though it wholly-owned subsidiary SLRC ADI Corp.
- (20) Solar Capital Ltd. s investments in SODO Corp. and SOCAY Corp. each include a one dollar investment in common shares
- (21) Coupon is payable in cash and/or in kind (PIK).

See notes to consolidated financial statements.

F-14

SOLAR CAPITAL LTD.

CONSOLIDATED SCHEDULE OF INVESTMENTS (continued)

December 31, 2010

Industry Classification	Pecentage of Total Investments (at fair value) as of December 31, 2010
Beverage, Food & Tobacco	18%
Personal, Food & Misc. Services	8%
Banking	7%
Farming & Agriculture	6%
Healthcare, Education & Childcare	5%
Aerospace & Defense	5%
Broadcasting & Entertainment	5%
Leisure, Amusement, Entertainment	5%
Insurance	5%
Diversified/Conglomerate Service	4%
Cargo Transport	4%
Finance	4%
Home, Office Furnishing & Durable Consumer Prds	4%
Retail Stores	4%
Buildings & Real Estate	3%
Grocery	2%
Electronics	2%
Hotels, Motels, Inns and Gaming	2%
Personal Transportation	2%
Textiles & Leather	2%
Mining, Steel, Iron & Nonprecious Metals	1%
Oil & Gas	1%
Machinery	1%

100%

See notes to consolidated financial statements.

SOLAR CAPITAL LTD.

NOTES TO CONSOLIDATED FINANCIAL STATEMENTS

December 31, 2011

(in thousands, except shares)

Note 1. Organization

Solar Capital Ltd. (Solar Capital, the Company or we), a Maryland corporation formed in November 2007, is a closed-end, externally managed, non-diversified management investment company that has elected to be treated as a business development company (BDC) under the Investment Company Act of 1940, as amended (the 1940 Act). In addition, for tax purposes the Company has elected to be treated as a regulated investment company (RIC) under Subchapter M of the Internal Revenue Code of 1986, as amended (the Code).

On February 9, 2010, Solar Capital Ltd. priced its initial public offering, selling 5.68 million shares, including the underwriters over-allotment, at a price of \$18.50 per share. Concurrent with this offering, management purchased an additional 600,000 shares through a private placement, also at \$18.50 per share.

Immediately prior to the initial public offering, through a series of transactions Solar Capital Ltd. merged with Solar Capital LLC, leaving Solar Capital Ltd. as the surviving entity (the Merger). Solar Capital Ltd. issued an aggregate of approximately 26.65 million shares of common stock and \$125 million in Senior Unsecured Notes to the existing Solar Capital LLC unit holders in connection with the Merger. Solar Capital Ltd. had no assets or operations prior to completion of the Merger and as a result, the historical books and records of Solar Capital LLC have become the books and records of the surviving entity.

Solar Capital LLC, a Maryland limited liability company, was formed in February 2007 and commenced operations on March 13, 2007 with initial capital of \$1.2 billion of which 47.04% was funded by affiliated parties.

The Company s investment objective is to generate both current income and capital appreciation through debt and equity investments. The Company invests primarily in middle-market companies in the form of mezzanine and senior secured loans, each of which may include an equity component, and, to a lesser extent, by making direct equity investments in such companies.

Note 2. Significant Accounting Policies

Basis of Presentation The accompanying consolidated financial statements have been prepared on the accrual basis of accounting in conformity with accounting principles generally accepted in the United States of America (GAAP), and include the accounts of the Company and its wholly-owned subsidiaries, Solar Capital Luxembourg I S.a.r.l., which was incorporated under the laws of the Grand Duchy of Luxembourg on April 26, 2007, and Solar Capital Funding II LLC (SC Funding), a Delaware limited liability company formed on December 8, 2010. The consolidated financial statements reflect all adjustments and reclassifications which, in the opinion of management, are necessary for the fair presentation of the results of the operations and financial condition for the years presented. All significant intercompany balances and transactions have been eliminated.

As required by ASC 260-10, *Earnings Per Share*, the number of shares used to calculate weighted average shares for use in computations on a per share basis have been decreased retroactively by a factor of approximately 0.4022 for all periods prior to February 9, 2010. This factor represents the effective impact of the reduction in shares resulting from the Merger.

Investments The Company applies fair value accounting in accordance with GAAP. Securities transactions are accounted for on trade date. Securities for which market quotations are readily available on an exchange are valued at such price as of the closing price on the valuation date. The Company may also obtain quotes with respect to certain of its investments from pricing services or brokers or dealers in order to value

SOLAR CAPITAL LTD.

NOTES TO CONSOLIDATED FINANCIAL STATEMENTS (Continued)

December 31, 2011

(in thousands, except shares)

assets. When doing so, the Company determines whether the quote obtained is sufficient according to GAAP to determine the fair value of the security. If determined adequate, the Company uses the quote obtained.

Securities for which reliable market quotations are not readily available or for which the pricing source does not provide a valuation or methodology or provides a valuation or methodology that, in the judgment of the Company s investment adviser or Board of Directors (the Board), does not represent fair value, shall each be valued as follows:

- 1) The quarterly valuation process begins with each portfolio company or investment being initially valued by the investment professionals responsible for the portfolio investment;
- 2) Preliminary valuation conclusions are then documented and discussed with senior management;
- 3) Third-party valuation firms are engaged by, or on behalf of, the Board to conduct independent appraisals and review management s preliminary valuations and make their own independent assessment, for all material assets; and
- 4) The Board discusses valuations and determines the fair value of each investment in the portfolio in good faith based on the input of our investment adviser (note 4) and, where appropriate, the respective independent valuation firms.

Valuation methods, among other measures and as applicable, may include comparisons of financial ratios of the portfolio companies that issued such private equity securities to peer companies that are public, the nature and realizable value of any collateral, the portfolio company s ability to make payments and its earnings and discounted cash flows, the markets in which the portfolio company does business, and other relevant factors.

When an external event such as a purchase transaction, public offering or subsequent equity sale occurs, the Company will consider the pricing indicated by the external event to corroborate the private equity valuation. Due to the inherent uncertainty of determining the fair value of investments that do not have a readily available market value, the fair value of the investments may differ significantly from the values that would have been used had a readily available market value existed for such investments, and the differences could be material.

Investments of sufficient credit quality purchased within 60 days of maturity are valued at cost plus accreted discount, or minus amortized premium, which approximates fair value.

Cash and Cash Equivalents Cash and cash equivalents include investments in money market accounts or investments with original maturities of three months or less.

Revenue Recognition The Company s revenue recognition policies are as follows:

Sales: Gains or losses on the sale of investments are calculated by using the specific identification method.

Interest Income: Interest income, adjusted for amortization of premium and accretion of discount, is recorded on an accrual basis. Origination, closing and/or commitment fees associated with investments in portfolio companies are accreted into interest income over the respective terms

Edgar Filing: Solar Capital Ltd. - Form 497

of the applicable loans. Upon the prepayment of a loan or debt security, any prepayment penalties and unamortized loan origination, closing and commitment fees are recorded as part of interest income. The Company has loans in its portfolio that contain a payment-in-kind (PIK) provision. PIK interest is accrued at the contractual rates and added to the loan principal on the reset dates.

Dividend Income: Dividend income on preferred equity securities is recorded as dividend income on an accrual basis to the extent that such amounts are payable by the portfolio company and are expected to be collected. Dividend income on common equity securities is recorded on the record date for private portfolio companies or on the ex-dividend date for publicly traded portfolio companies.

F-17

SOLAR CAPITAL LTD.

NOTES TO CONSOLIDATED FINANCIAL STATEMENTS (Continued)

December 31, 2011

(in thousands, except shares)

Non-accrual: Loans are placed on non-accrual status when principal or interest payments are past due 30 days or more or when there is reasonable doubt that principal or interest will be collected. Accrued interest is generally reversed when a loan is placed on non-accrual status. Interest payments received on non-accrual loans may be recognized as income or applied to principal depending upon management s judgment. Non-accrual loans are restored to accrual status when past due principal and interest is paid and, in management s judgment, are likely to remain current.

Fee Revenue Receivable Fee revenue receivable consists of premium payments owed to the Company at the maturity of certain loans. The premium payments are recorded as a receivable at the inception of the loan and are accreted into interest income over the respective terms of the applicable loans.

Deferred Fee Revenue Deferred fee revenue represents the unearned portion of premium payments owed to the Company at the maturity of certain loans.

U.S. Federal Income Taxes The Company has elected to be treated as a RIC under subchapter M of the Code and operates in a manner so as to qualify for the tax treatment applicable to RICs. In order to qualify as a RIC, among other things, the Company is required to timely distribute to its stockholders at least 90% of investment company taxable income, as defined by the Code, for each year. Depending on the level of taxable income earned in a given tax year, we may choose to carry forward taxable income in excess of current year dividend distributions into the next tax year and pay a 4% excise tax on such income, as required. To the extent that the Company determines that its estimated current year annual taxable income will be in excess of estimated current year dividend distributions, the Company accrues excise tax, if any, on estimated excess taxable income as taxable income is earned. For the years ended December 31, 2011 and 2010, \$697 and \$120 was recorded for U.S. Federal excise tax, respectively.

Although we file federal and state tax returns, our major tax jurisdiction is federal. Our inception-to-date federal tax years remain subject to examination by the Internal Revenue Service. The Company is also subject to taxes in Luxembourg, through Solar Capital Luxembourg I S.a.r.l., a wholly-owned subsidiary. Under the laws of Luxembourg, the Company pays a corporate income tax and a municipal business tax on its subsidiary s taxable income.

We have formed and used certain taxable subsidiaries to be taxed as a corporation for federal income tax purposes. These taxable subsidiaries allow us to hold portfolio companies organized as pass-through entities and still satisfy certain RIC income requirements. We do not consolidate the taxable subsidiaries for income tax purposes but we do recognize the results of these subsidiaries for financial reporting purposes.

The Company evaluates tax positions taken or expected to be taken in the course of preparing its financial statements to determine whether the tax positions are more-likely-than-not of being sustained by the applicable tax authority. Tax positions not deemed to meet the more-likely-than-not threshold are reversed and recorded as a tax benefit or expense in the current year. All penalties and interest associated with income taxes are included in income tax expense. Conclusions regarding tax positions are subject to review and may be adjusted at a later date based on factors including, but not limited to, on-going analyses of tax laws, regulations and interpretations thereof. We did not have any uncertain tax positions that met the recognition or measurement criteria of ASC 740-10-25 nor did we have any unrecognized tax benefits as of the periods presented herein.

Capital Accounts Certain capital accounts including under (over) distributed net investment income, accumulated net realized gain or loss, net unrealized depreciation, and paid-in capital in excess of par, are adjusted, at least annually, for permanent differences between book and tax. In addition, the character of income and gains to be distributed is determined in accordance with income tax regulations that may differ from GAAP.

Edgar Filing: Solar Capital Ltd. - Form 497

F-18

SOLAR CAPITAL LTD.

NOTES TO CONSOLIDATED FINANCIAL STATEMENTS (Continued)

December 31, 2011

(in thousands, except shares)

Dividends Dividends and distributions to common stockholders are recorded on the ex-dividend date. Quarterly dividend payments are determined by the Board and are generally based upon taxable earnings estimated by management. Net realized capital gains, if any, are distributed at least annually, although we may decide to retain such capital gains for investment. We have adopted a dividend reinvestment plan that provides for reinvestment of any distributions we declare in cash on behalf of our stockholders, unless a stockholder elects to receive cash. As a result, if our Board authorizes, and we declare, a cash dividend, then our stockholders who have not opted out of our dividend reinvestment plan will have their cash dividends automatically reinvested in additional shares of our common stock, rather than receiving the cash dividend. While we generally use newly issued shares to implement the plan (especially if our shares are trading at a premium to net asset value), we may purchase shares in the open market in connection with our obligations under the plan. In particular, if our shares are trading at a significant enough discount to net asset value and we are otherwise permitted under applicable law to purchase such shares, we intend to purchase shares in the open market in connection with our obligations under our dividend reinvestment plan.

Foreign Currency Translation The accounting records of the Company are maintained in U.S. dollars. Foreign currency amounts are translated into U.S. dollars on the following basis:

- (i) Market value of investment securities, other assets and liabilities at the current rates of exchange.
- (ii) Purchase and sales of investment securities, income and expenses at the rates of exchange prevailing on the respective date of such transactions.

The Company does not isolate that portion of realized and unrealized gains or losses on investments that result from changes in market prices of investments from those that result from fluctuations in foreign exchange rates. Net realized foreign currency gains or losses arise from sales or repayments of foreign denominated investments (recorded in realized gain/loss on investments), maturities or terminations of foreign currency derivatives (recorded in realized gain/loss on derivatives), repayments of foreign denominated liabilities and other transactional gain or loss resulting from fluctuations in foreign exchange rates on amounts received or paid (recorded in realized gain/loss on foreign exchange). Net unrealized foreign exchange gains and losses arise from valuation changes in foreign denominated assets and liabilities, resulting from changes in exchange rates, including unrealized foreign exchange gains and losses on investments (recorded in unrealized gain/loss on investments), foreign currency derivatives (recorded in unrealized gain/loss on derivatives), and all other assets and liabilities (recorded in unrealized gain/loss on foreign exchange).

The Company s investments in foreign securities may involve certain risks such as foreign exchange restrictions, expropriation, taxation or other political, social or economic risks, all of which could affect the market and/or credit risk of the investment. In addition, changes in the relationship of foreign currencies to the U.S. dollar can significantly affect the value of these investments and therefore the earnings of the Company.

Derivative Instruments and Hedging Activity The Company recognizes derivatives as either assets or liabilities at fair value on its Consolidated Statements of Assets and Liabilities with valuation changes recorded as realized or unrealized gains and losses. The Company currently does not have any formally documented hedges that qualify for hedge accounting treatment.

The Company uses foreign exchange forward contracts and/or borrowings on its multicurrency revolving credit facility to economically hedge its foreign currency risks. Changes in the values of the Company s foreign denominated assets are recorded in current earnings as realized and unrealized gains and losses (see above); likewise, realized and unrealized gains and losses from derivatives and foreign denominated debt are also recorded in current earnings. The fair value of foreign exchange forward contracts is determined by recognizing

SOLAR CAPITAL LTD.

NOTES TO CONSOLIDATED FINANCIAL STATEMENTS (Continued)

December 31, 2011

(in thousands, except shares)

the difference between the contract exchange rate and the current market exchange rate. Fluctuations in market values of assets and liabilities denominated in the same foreign currency offset in earnings providing a natural foreign currency hedge.

The Company uses interest rate caps to create a synthetic ceiling on its borrowing rates. An interest rate cap is a derivative in which the buyer receives payments at the end of each period in which the interest rate exceeds an agreed strike price. Interest payments on the Company s credit facilities are primarily LIBOR based. By purchasing caps on LIBOR, if LIBOR exceeds the strike price, the Company will pay a higher interest rate on its credit facilities but receive an offsetting payment from the cap counterparty on the notional amount above the strike price. Caps have an initial cost. The fair value of interest rate caps is determined using option pricing models that use readily available market inputs.

Deferred Offering Costs Offering costs consist of fees paid in relation to legal, accounting, regulatory and printing work completed in connection with offerings of our common stock or debt.

Receivable for Investments Sold Receivable for investments sold represents a receivable for investments that have sold but the proceeds have not been received.

Payable for Investments Purchased Payable for investments purchased represents a liability for investments that have been purchased but the proceeds have not been paid and any unfunded loan commitments.

Deferred Credit Facility Costs Deferred credit facility costs are being amortized over the life of the related credit facility.

Use of Estimates in the Preparation of Financial Statements The preparation of consolidated financial statements in conformity with GAAP requires management to make estimates and assumptions that affect the reported amount of assets and liabilities at the date of the financial statements and the reported amounts of income and expenses during the reported period. Changes in the economic environment, financial markets and any other parameters used in determining these estimates could cause actual results to differ materially.

Subsequent Events Evaluation The Company has evaluated the need for disclosures and/or adjustments resulting from subsequent events through the date the financial statements were issued and determined that none are required, except for the following.

Subsequent to December 31, 2011, DSW Group, Inc., the Company s largest investment, announced it is seeking to refinance its capital structure. Until the terms of the recapitalization have been finalized, the Company cannot fully assess the impact on its portfolio; however, at this time the Company does not believe the impact will be material.

Note 3. Investments

Investments consisted of the following as of December 31, 2011 and 2010:

	Decembe	er 31, 2011	December	31, 2010
	_			Fair
	Cost	Fair Value	Cost	Value
Bank Debt/Senior Secured Loans	\$ 426,201	\$ 412,396	\$ 250,253	\$ 247,141
Subordinated Debt/Corporate Notes	604,157	546,859	690,817	649,784
Preferred Equity	15,107	14,664	3,929	3,934
Common Equity/Partnership Interests/Warrants	107,108	71,124	118,562	75,362

Total \$1,152,573 \$1,045,043 \$1,063,561 \$976,221

F-20

SOLAR CAPITAL LTD.

NOTES TO CONSOLIDATED FINANCIAL STATEMENTS (Continued)

December 31, 2011

(in thousands, except shares)

There was one asset on non-accrual status as of December 31, 2011 with a total fair value of \$5,875. As of December 31, 2010, the Company had one investment on non-accrual status with a total fair value of \$6.625.

Note 4. Agreements

Solar Capital has an Investment Advisory and Management Agreement with Solar Capital Partners LLC (the Investment Advisor), under which the Investment Adviser will manage the day-to-day operations of, and provide investment advisory services to, Solar Capital. For providing these services, the Investment Adviser receives a fee from Solar Capital, consisting of two components a base management fee and an incentive fee. The base management fee is determined by taking the average value of Solar Capital s gross assets at the end of the two most recently completed calendar quarters calculated at an annual rate of 2.00%. The incentive fee has two parts, as follows: one part is calculated and payable quarterly in arrears based on Solar Capital s pre-incentive fee net investment income for the immediately preceding calendar quarter. For this purpose, pre-incentive fee net investment income means interest income, dividend income and any other income (including any other fees (other than fees for providing managerial assistance), such as commitment, origination, structuring, diligence and consulting fees or other fees that we receive from portfolio companies) accrued during the calendar quarter, minus Solar Capital s operating expenses for the quarter (including the base management fee, any expenses payable under the Administration Agreement, and any interest expense and dividends paid on any issued and outstanding preferred stock, but excluding the incentive fee). Pre-incentive fee net investment income does not include any realized capital gains computed net of all realized capital losses and unrealized capital depreciation. Pre-incentive fee net investment income, expressed as a rate of return on the value of Solar Capital s net assets at the end of the immediately preceding calendar quarter, is compared to the hurdle rate of 1.75% per quarter (7% annualized). Our net investment income used to calculate this part of the incentive fee is also included in the amount of our gross assets used to calculate the 2% base management fee. Solar Capital pays the Investment Adviser an incentive fee with respect to Solar Capital s pre-incentive fee net investment income in each calendar quarter as follows: (1) no incentive fee in any calendar quarter in which Solar Capital s pre-incentive fee net investment income does not exceed the hurdle rate; (2) 100% of Solar Capital s pre-incentive fee net investment income with respect to that portion of such pre-incentive fee net investment income, if any, that exceeds the hurdle rate but is less than 2.1875% in any calendar quarter; and (3) 20% of the amount of Solar Capital s pre-incentive fee net investment income, if any, that exceeds 2.1875% in any calendar quarter. These calculations are appropriately pro-rated for any period of less than three months and adjusted for any share issuances or repurchases during the relevant quarter. The second part of the incentive fee is determined and payable in arrears as of the end of each calendar year (or upon termination of the Investment Advisory and Management Agreement, as of the termination date), commencing on February 12, 2007, and will equal 20% of Solar Capital s cumulative realized capital gains less cumulative realized capital losses, unrealized capital depreciation (unrealized depreciation on a gross investment-by-investment basis at the end of each calendar year) and all capital gains upon which prior performance-based capital gains incentive fee payments were previously made to the adviser. For financial statement purposes, the second part of the incentive fee is accrued based upon 20% of cumulative net realized and unrealized capital appreciation. No accrual was required for the years ended December 31, 2011, 2010 or 2009.

Solar Capital has also entered into an Administration Agreement with Solar Capital Management, LLC (the Administrator) under which the Administrator provides administrative services for Solar Capital. For providing these services, facilities and personnel, Solar Capital reimburses the Administrator for Solar Capital s allocable portion of overhead and other expenses incurred by the Administrator in performing its obligations under the Administration Agreement, including rent. The Administrator will also provide, on Solar Capital s behalf, managerial assistance to those portfolio companies to which Solar Capital is required to provide such assistance.

F-21

SOLAR CAPITAL LTD.

NOTES TO CONSOLIDATED FINANCIAL STATEMENTS (Continued)

December 31, 2011

(in thousands, except shares)

Note 5. Derivatives

The Company is exposed to interest rate risk both as a lender and a borrower. The Company s borrowing facilities and term loan bear interest at a floating rate, which means that rising interest rates would increase our cost of borrowing. To partially mitigate this risk, in 2011, the Company purchased two interest rate cap contracts, which effectively limit the interest rate payable on \$150 million of LIBOR based borrowings. The Company had no interest rate derivatives prior to 2011.

The following table highlights the outstanding interest rate caps:

				Decem	ber 31, 2011					
		Notional						Uı	ırealized	
Index Rate	Cap Rate	Amount	Expiration		Cost	Fair	· Value	Dej	oreciation	Counterparty
3 Month Libor	1.0%	\$ 100,000	1/13/2014	\$	1,950	\$	279	\$	(1,671)	Wells Fargo
3 Month Libor	1.0%	50,000	5/4/2014		988		190		(798)	Wells Fargo
		\$ 150,000		\$	2,938	\$	469	\$	(2,469)	

The Company is also exposed to foreign exchange risk through its investments denominated in foreign currencies. The Company mitigates this risk through the use of foreign currency forward contracts. As an investment company, all changes in the fair value of assets, including changes caused by foreign currency fluctuation, flow through current earnings. The forward contracts serve as an economic hedge with their realized and unrealized gains and losses also recorded in current earnings. The Company has no derivatives designated as hedging instruments. During the year ended December 31, 2011, we entered into 80 foreign currency forward contracts with durations of 1 month with average U.S. dollar notional amounts of \$30,697. During the year ended December 31, 2010, we entered into 77 foreign currency forward contracts with durations of 1 month with average U.S. dollar notional amounts of \$28,181.

As of December 31, 2011, there were two open forward foreign currency contracts denominated in Euro and British Pounds, both of which terminate on January 10, 2012. As of December 31, 2010, there were three open forward foreign currency contracts denominated in Euro, Australian Dollar and British Pounds, all of which terminated on January 7, 2011. At December 31, 2011 and 2010, there was no fixed collateral held by counterparties for the open contracts and no credit-related contingent features associated with any of the open forward contracts. The contract details are as follows:

		Dece	ember 31, 2011			Dece	ember 31, 2010	
			Unrealized				Unrealized	
	Foreign		appreciation		Foreign		appreciation	
SOLD	Currency	USD Value	(depreciation)	Counterparty	Currency	USD Value	(depreciation)	Counterparty
EUR	966	\$ 1,295	\$ 44	SunTrust Bank	18,307	\$ 24,464	\$ (191)	SunTrust Bank
GBP	12,989	20,308	136	SunTrust Bank	37,942	59,155	604	SunTrust Bank
AUD					30,639	31,337	(1,348)	SunTrust Bank
Total Sold		\$ 21,602	\$ 180			\$ 114,956	\$ (935)	

SOLAR CAPITAL LTD.

NOTES TO CONSOLIDATED FINANCIAL STATEMENTS (Continued)

December 31, 2011

(in thousands, except shares)

The following tables show the fair value and effect of the derivative instruments on the Consolidated Statements of Assets and Liabilities and the Consolidated Statements of Operations:

Fair Value of Derivative Instruments

Derivative Assets						
December 31, 201	11		December 31, 2010			
Balance Sheet Location	Fair	· Value	Balance Sheet Location	Fai	r Value	
Derivative assets	\$	180	Derivative assets	\$	604	
Derivative assets		469	Derivative assets			
	\$	649		\$	604	
	\$	649		\$	604	
	-			-		
	I)erivative	Liabilities			
December 31, 201				10		
	1	air]	Fair	
Balance Sheet Location	V	alue	Balance Sheet Location	1	⁷ alue	
Derivative liabilities	\$		Derivative liabilities	\$	1,539	
	\$			\$	1,539	
					,	
	\$			\$	1,539	
	Derivative assets Derivative assets Derivative assets December 31, 201 Balance Sheet Location	Derivative assets Derivative assets \$ December 31, 2011 Balance Sheet Location Derivative liabilities \$ \$ \$ \$ \$ \$ \$ \$ \$ \$ \$ \$ \$	December 31, 2011 Balance Sheet Location Fair Value Derivative assets \$ 180 Derivative assets 469 \$ 649 December 31, 2011 Balance Sheet Location Fair Value Derivative liabilities \$ \$ \$ \$ \$ \$ \$ \$ \$ \$ \$ \$ \$ \$ \$ \$ \$ \$ \$	December 31, 2011 Balance Sheet Location Derivative assets Derivative assets \$ 180 Derivative assets Derivative assets \$ 649 Derivative assets \$ 649 December 31, 2011 December 31, 2011 Balance Sheet Location Derivative Liabilities December 31, 20 Fair Value Balance Sheet Location Derivative liabilities Derivative liabilities December 31, 20 Fair Value Balance Sheet Location Derivative liabilities	December 31, 2011 December 31, 2010 Balance Sheet Location Fair Value Balance Sheet Location Fair Value Derivative assets \$ 180 Derivative assets \$ \$ Derivative assets \$ 649 \$ \$ December 31, 2011 Derivative Liabilities December 31, 2010 Fair Value Balance Sheet Location Y Value Derivative liabilities \$ \$ Derivative liabilities \$ \$	

Effect of Derivative Instruments on the Consolidated Statements of Operations

	Location of Gain or (Loss)						
Derivatives not designated							
	Recognized in Income on	Amount of Gain or (Loss) Recognized in Income on					
as hedging instruments(a)	Derivatives	Derivatives					
		Year					
		ended	Year ended	Year ended			
		December 31, 2011	December 31, 2010	December 31, 2009			
Foreign exchange contracts	Realized gain (loss):						

⁽a) See Note 2 for additional information on the Company s purpose for entering into derivatives not designated as hedging instruments and its overall risk management strategy.

Edgar Filing: Solar Capital Ltd. - Form 497

	Derivatives	\$ (5,620)	\$ (3,124)	\$ (12,608)
Foreign exchange contracts	Unrealized gain (loss):			
	Derivatives	1,115	(1,204)	(2,583)
Interest rate caps	Unrealized gain (loss):			
	Derivatives	(2,469)		
Total		\$ (6,974)	\$ (4,328)	\$ (15,191)

SOLAR CAPITAL LTD.

NOTES TO CONSOLIDATED FINANCIAL STATEMENTS (Continued)

December 31, 2011

(in thousands, except shares)

Note 6. Borrowing Facilities, Senior Unsecured Notes, and Term Loan

Senior Secured Revolving Credit Facility On January 11, 2008, Solar Capital LLC entered into a \$200 million Senior Secured Revolving Credit Facility (the \$405 Million Facility) with Citigroup Global Markets, Inc. (CGMI), various lenders, and Citibank, N.A., as administrative agent for the lenders. CGMI acted as the sole lead bookrunner and the sole lead arranger for the \$405 Million Facility.

On February 12, 2010, Solar Capital Ltd. amended and restated the \$405 Million Facility, extending the maturity to February 2013 and increasing the total commitments under the facility to \$270 million. Per the amended agreement, borrowings bear interest at a rate per annum equal to the base rate plus 3.25% or the alternate base rate plus 2.25%. The commitment fee on unused balances is 0.375%. Total commitments under the \$405 Million Facility have been increased to \$405 million as a result of the addition of three new lenders on May 12, 2010, June 23, 2010 and December 19, 2011. The facility size may be increased up to \$600 million with additional new lenders or the increase in commitments of current lenders. The Credit Facility contains certain customary affirmative and negative covenants and events of default, including the occurrence of a change of control. In addition, the Credit Facility contains certain financial covenants that among other things, requires the Company to maintain a minimum shareholder s equity and a minimum asset coverage ratio.

Term Loan On September 2, 2010, Solar Capital Ltd. entered into a fully funded \$35 million senior secured term loan (the Term Loan), which matures in September 2013, bears interest at a rate per annum equal to the base rate plus 3.25%, and has terms substantially similar to our existing revolving credit facility. The Term Loan contains certain customary affirmative and negative covenants and events of default, including the occurrence of a change of control. In addition, the Term Loan contains certain financial covenants that among other things, requires the Company to maintain a minimum shareholders equity and a minimum asset coverage ratio.

Senior Secured Loan Facility On December 17, 2010, Solar Capital Ltd. entered into a \$100 million senior secured credit facility (the \$100 Million Facility) with Wells Fargo Securities LLC, as administrative agent. Solar Capital entered into (i) a Purchase and Sale Agreement (the Purchase and Sale Agreement) with SC Funding, pursuant to which Solar Capital will sell to SC Funding certain loans that it has originated or acquired, or will originate or acquire (the Loans) from time to time; (ii) a Loan and Servicing Agreement (the Loan and Servicing Agreement and, together with the Purchase and Sale Agreement, the Agreements) with SC Funding as borrower; and (iii) various supporting documentation. The \$100 Million Facility is secured by all of the assets held by SC Funding. The \$100 Million Facility, among other things, matures on December 17, 2015 and bears interest based on LIBOR plus 3.00%. Under the Agreements, Solar Capital and SC Funding, as applicable, are required to comply with various covenants, reporting requirements and other customary requirements for similar credit facilities. The Purchase and Sale Agreement includes usual and customary events of default for credit facilities of this nature.

Senior Unsecured Notes On February 9, 2010, in connection with the Merger, senior unsecured notes (the Senior Unsecured Notes) of Solar Capital Ltd. were issued to certain equity holders. The Senior Unsecured Notes were scheduled to mature in February 2014 and had a coupon of 8.75%, payable quarterly in cash beginning May 1, 2010. The Senior Unsecured Notes were redeemable at any time, in whole or in part, at a price of 100% of their principal amount, plus accrued and unpaid interest to the date of redemption. Further, net cash proceeds from the issuance of any other senior notes had to be used either to redeem or make an offer to purchase the outstanding Senior Unsecured Notes at a price of 100% of their principal amount, plus accrued and unpaid interest to the date of redemption. The Senior Unsecured Notes subjected Solar Capital Ltd. to customary covenants, including, among other things, (i) a requirement to maintain an asset coverage ratio of at least 2.00

SOLAR CAPITAL LTD.

NOTES TO CONSOLIDATED FINANCIAL STATEMENTS (Continued)

December 31, 2011

(in thousands, except shares)

to 1.00; (ii) a requirement that in the event of a change of control (as defined in the agreement governing the Senior Unsecured Notes) Solar Capital Ltd. will be required to offer to repurchase the Senior Unsecured Notes at a price of 101% of their principal amount, plus accrued and unpaid interest to the date of repurchase; and (iii) a restriction on incurring any debt on a junior lien basis, or any debt that is contractually subordinated in right of payment to any other debt unless it is also subordinated to the Senior Unsecured Notes on substantially identical terms. The agreement under which the Senior Unsecured Notes have been issued contained customary events of default. The Senior Unsecured Notes were repaid in full in December 2010 at par plus accrued interest.

The weighted average annualized interest cost for all borrowings for the year ended December 31, 2011 and 2010 was 3.66% and 7.71%, respectively. These costs are exclusive of commitment fees and for other prepaid expenses related to establishing the \$405 Million Facility, the \$100 Million Facility, the Senior Unsecured Notes, and the Term Loan (collectively the Credit Facilities). This weighted average annualized interest cost reflects the average interest cost for all outstanding borrowings. The average debt outstanding for the year ended December 31, 2011 and 2010 was \$152,047 and \$140,301, respectively. The maximum amounts borrowed on the Credit Facilities during the year ended December 31, 2011 and 2010 were \$435,356 and \$460,000, respectively. There was \$236,355 drawn on the Credit Facilities as of December 31, 2011 and \$435,000 as of December 31, 2010. At December 31, 2011 and 2010, the Company was in compliance with all financial and operational covenants required by the Credit Facilities.

Note 7. Fair Value

Fair value is defined as the price that would be received to sell an asset or paid to transfer a liability in an orderly transaction between market participants at the measurement date. GAAP establishes a framework for measuring fair value that includes a hierarchy used to classify the inputs used in measuring fair value. The hierarchy prioritizes the inputs to valuation techniques used to measure fair value into three levels. The level in the fair value hierarchy within which the fair value measurement falls is determined based on the lowest level input that is significant to the fair value measurement.

GAAP fair value measurement guidance classifies the inputs used to measure these fair values into the following hierarchy:

Level 1. Financial assets and liabilities whose values are based on unadjusted quoted prices for identical assets or liabilities in an active market that the Company has the ability to access (examples include active exchange-traded equity securities, exchange-traded derivatives, and most U.S. Government and agency securities).

Level 2. Financial assets and liabilities whose values are based on quoted prices in markets that are not active or model inputs that are observable either directly or indirectly for substantially the full term of the asset or liability. Level 2 inputs include the following:

- a) Quoted prices for similar assets or liabilities in active markets;
- Quoted prices for identical or similar assets or liabilities in non-active markets (examples include corporate and municipal bonds, which trade infrequently);
- c) Pricing models whose inputs are observable for substantially the full term of the asset or liability (examples include most over-the-counter derivatives, including foreign exchange forward contracts); and

Edgar Filing: Solar Capital Ltd. - Form 497

d) Pricing models whose inputs are derived principally from or corroborated by observable market data through correlation or other means for substantially the full term of the asset or liability.

F-25

SOLAR CAPITAL LTD.

NOTES TO CONSOLIDATED FINANCIAL STATEMENTS (Continued)

December 31, 2011

(in thousands, except shares)

Level 3. Financial assets and liabilities whose values are based on prices or valuation techniques that require inputs that are both unobservable and significant to the overall fair value measurement. These inputs reflect management s own assumptions about the assumptions a market participant would use in pricing the asset or liability (examples include certain of our private debt and equity investments) and long-dated or complex derivatives (including certain equity and currency derivatives).

When the inputs used to measure fair value fall within different levels of the hierarchy, the level within which the fair value measurement is categorized is based on the lowest level input that is significant to the fair value measurement in its entirety. For example, a Level 3 fair value measurement may include inputs that are observable (Levels 1 and 2) and unobservable (Level 3). Therefore gains and losses for such assets and liabilities categorized within the Level 3 table below may include changes in fair value that are attributable to both observable inputs (Levels 1 and 2) and unobservable inputs (Level 3). Further, it should be noted that the following tables do not take into consideration the effect of offsetting Levels 1 and 2 financial instruments entered into by the Company that economically hedge certain exposures to the Level 3 positions.

A review of fair value hierarchy classifications is conducted on a quarterly basis. Changes in the observability of valuation inputs may result in a reclassification for certain financial assets or liabilities. Reclassifications impacting Level 3 of the fair value hierarchy are reported as transfers in/out of the Level 3 category as of the beginning of the quarter in which the reclassifications occur.

The following table presents the balances of assets and liabilities measured at fair value on a recurring basis, as of December 31, 2011 and 2010:

Fair Value Measurements

As of December 31, 2011

	Level 1	Level 2	Level 3	Total
Assets:				
Bank Debt/Senior Secured Loans	\$	\$ 46,377	\$ 366,019	\$ 412,396
Subordinated Debt / Corporate Notes		10,508	536,351	546,859
Preferred Equity			14,664	14,664
Common Equity / Partnership Interests / Warrants	11,460		59,664	71,124
Derivative assets - interest rate cap		469		469
Derivative assets - forward contracts		180		180

Fair Value Measurements

As of December 31, 2010

	Level 1	Level 2	Level 3	Total
Assets:				
Bank Debt/Senior Secured Loans	\$	\$ 46,609	\$ 200,532	\$ 247,141
Subordinated Debt / Corporate Notes		83,476	566,308	649,784
Preferred Equity			3,934	3,934
Common Equity / Partnership Interests	373	21,897	53,092	75,362

Edgar Filing: Solar Capital Ltd. - Form 497

Derivative assets forward contracts	604	604
Liabilities:		
Derivative liabilities forward contracts	1,539	1,539

F-26

SOLAR CAPITAL LTD.

NOTES TO CONSOLIDATED FINANCIAL STATEMENTS (Continued)

December 31, 2011

(in thousands, except shares)

The following table provides a summary of the changes in fair value of Level 3 assets and liabilities for the years ended December 31, 2011 and 2010, as well as the portion of gains or losses included in income attributable to unrealized gains or losses related to those assets and liabilities still held at December 31, 2011 and 2010:

The Company had no assets or liabilities measured at fair value on a nonrecurring basis during the year.

Fair Value Measurements Using Level 3 Inputs

As of December 31, 2011

	Bank Debt/ Senior Secured Loans		~ ~ ~ ~ ~	dinated Debt/ porate Notes			Common Equity/ Partnership Interests/ Warrants		
Fair value, January 1, 2011	\$	200,532	\$	566,308	\$	3,934	\$	53,092	
Total gains or losses included in earnings:									
Net realized gain (loss)		(87)		6,218				(4,500)	
Net change in unrealized gain (loss)		(13,392)		(6,991)		(448)		6,931	
Purchase of investment securities		247,421		115,852		11,178		7,942	
Proceeds from dispositions of investment									
securities		(68,455)		(103,971)				(3,801)	
Transfers in/out of Level 3				(41,065)					
Fair value, December 31, 2011	\$	366,019	\$	536,351	\$	14,664	\$	59,664	
Unrealized gains (losses) for the period relating to those Level 3 assets that were still held by the Company at the end of the period:									
Net change in unrealized gain (loss):	\$	(15,535)	\$	(17,844)	\$	(448)	\$	4,988	

During 2011, one investment with a fair value of \$41,065 was transferred from Level 3 to Level 2 as a result of an increase in the availability and reliability of third party market quotes for this investment. During 2011, one asset with a fair value of \$9,900 was transferred from Level 2 to Level 1 when trading restrictions expired on a publicly traded equity investment.

Fair Value Measurements Using Level 3 Inputs

As of December 31, 2010

			-	rdinated Debt/				non Equity/
	Bank l	Debt/Senior	C	Corporate			Pa	rtnership
	Secu	Secured Loans		Notes		ed Equity	Interests/Warrants	
Fair value, January 1, 2010	\$	163,499	\$	576,031	\$	40	\$	55,121

Edgar Filing: Solar Capital Ltd. - Form 497

Total gains or losses included in earnings:				
Net realized gain (loss)	463	(54,012)		15,316
Net change in unrealized gain (loss)	3,704	86,974	4	(4,006)
Purchases, sales, issuances, and settlements				
(net)	84,566	315	3,890	(11,642)
Transfers out of Level 3	(51,700)	(43,000)		(1,697)
Fair value, December 31, 2010	\$ 200,532	\$ 566,308	\$ 3,934	\$ 53,092
Unrealized gains (losses) for the period				
relating to those Level 3 assets that were still				
held by the Company at the end of the				
period:				
Net change in unrealized gain:	\$ 5,522	\$ 18,999	\$ 4	\$ 9,161

SOLAR CAPITAL LTD.

NOTES TO CONSOLIDATED FINANCIAL STATEMENTS (Continued)

December 31, 2011

(in thousands, except shares)

During 2010, two debt investments with fair values of \$51,700 and \$43,000 were transferred from Level 2 to Level 2 as a result of increases in the availability and reliability of third party market quotes for these investments. In addition, one equity investment with a fair value of \$1,697 was transferred from Level 2 to Level 2 as a result of the company s initial public offering. During 2010, one asset with a fair value of \$400 was transferred from Level 2 to Level 1 when trading restrictions expired on a publicly traded equity investment.

Note 9. Stockholders Equity

The table below illustrates the effect of certain transactions on our capital accounts for the years ended December 31, 2011 and 2010:

	Commo	n Stocl	κ.				Under					
					Paid i	n Capital	(Over) stributed Net	Acc	cumulated Net		Net	Total
	Shares	Par A	mount	Partners Capital		xcess of Par	vestment Income		Realized in/(Loss)	_	nrealized preciation	 ckholders Equity
Balance at December 31, 2009	21111 03	\$		\$ 697,903	\$	- **-	\$ 	\$	(11000)	\$	procuuson	\$ 697,903
Solar Capital Merger(1)	26,647,312		266	(697,903)	·	772,553					(199,916)	(125,000)
Issuances of common stock in				```								
IPO(2)	6,280,945		63			106,088						106,151
Issuances of common stock in												
private placement(3)	2,965,000		30			67,836						67,866
Reinvestment of dividends	489,901		5			10,841						10,846
Net increase in stockholders equity												
resulting from operations							69,212		(38,968)		111,641	141,885
Dividends declared (\$2.14 per share)							(65,457)		(7,200)			(72,657)
Permanent tax differences						(30,327)	(5,300)		35,627			
Balance at December 31, 2010	36,383,158	\$	364	\$	\$	926,991	\$ (1,545)	\$	(10,541)	\$	(88,275)	\$ 826,994
Reinvestment of dividends	224,880		2			5,162						5,164
Net increase in stockholders equity												
resulting from operations							81,904		(2,393)		(18,196)	61,315
Dividends declared (\$2.40 per share)							(73,532)		(14,000)			(87,532)
Permanent tax differences						(3,973)	(4,582)		8,555			
Balance at December 31, 2011	36,608,038	\$	366	\$	\$	928,180	\$ 2,245	\$	(18,379)	\$	(106,471)	\$ 805,941

⁽¹⁾ Immediately prior to the initial public offering, through a series of transactions Solar Capital Ltd. merged with Solar Capital LtC, leaving Solar Capital Ltd. as the surviving entity. Solar Capital Ltd. issued an aggregate of approximately 26.65 million shares of common stock and \$125 million in Senior Unsecured Notes to the existing Solar Capital LtC unit holders in connection with the Merger.

⁽²⁾ On February 9, 2010 Solar Capital Ltd. priced its initial public offering, selling 5.68 million shares, including the underwriters over-allotment, at a price of \$18.50 per share. Concurrent with this offering, management purchased an additional 600,000 shares through a private placement, also at \$18.50 per share.

⁽³⁾ On November 30, 2010 Solar Capital Ltd. priced a private offering, selling 2.85 million shares, at a price of \$22.94 per share. Concurrent with this offering, management purchased an additional 115,000 shares, also at \$22.94 per share.

Edgar Filing: Solar Capital Ltd. - Form 497

F-28

SOLAR CAPITAL LTD.

NOTES TO CONSOLIDATED FINANCIAL STATEMENTS (Continued)

December 31, 2011

(in thousands, except shares)

Note 10. Earnings Per Share

The following information sets forth the computation of basic and diluted net increase (decrease) in shareholders equity per share resulting from operations for the years ended December 31, 2011, 2010 and 2009:

	ear ended aber 31, 2011		er ended Der 31, 2010	Year ended December 31, 20	
Numerator for basic and diluted earnings per share:	\$ 61,315	\$	141,885	\$	86,936
Denominator for basic and diluted weighted average					
share:	36,470,384	3	33,258,402	3	32,860,454
Basic and diluted net increase in share holders equity					
resulting from operations per share:	\$ 1.68	\$	4.27	\$	2.65

As required by ASC 260-10, *Earnings Per Share*, the number of shares used to calculate weighted average shares for use in computations on a per share basis have been decreased retroactively by a factor of approximately 0.4022 for all periods prior to February 9, 2010. This factor represents the effective impact of the reduction in shares resulting from the Merger.

Note 11. Income Tax Information and Distributions to Stockholders

The tax character of dividends for the fiscal years ended December 31, 2011 and 2010 were as follows:

	20	2011		
Ordinary income	\$ 73,532	84.0%	\$ 65,457	90.1%
Capital gains	14,000	16.0%	7,200	9.9%
Total dividends	\$ 87,532	100.0%	\$ 72,657	100.0%

For the years ended December 31, 2011 and 2010, the reconciliation of net increase in net assets resulting from operations to taxable income is as follows:

	2011	2010
Net increase in net assets resulting from operations	\$ 61,315	\$ 141,885
Net unrealized (gain)/loss on investments	17,654	(113,508)
Pre IPO earnings adjustment		15,164
Consolidated subsidiaries adjustment	(2,021)	9,994
Post-October capital (gains)/losses	(3,232)	3,006
Market discount and OID adjustments	23,844	
Other book-to-tax differences	7,840	20,821
Taxable income before deductions for dividends	\$ 105,400	\$ 77,362

Edgar Filing: Solar Capital Ltd. - Form 497

During 2011, as a result of permanent book-to-tax differences, the Company decreased under (over) distributed net investment income by \$4,582, decreased accumulated net realized loss by \$8,555, and decreased paid-in capital in excess of par value by \$3,973. Aggregate stockholders equity was not affected by this reclassification.

F-29

SOLAR CAPITAL LTD.

NOTES TO CONSOLIDATED FINANCIAL STATEMENTS (Continued)

December 31, 2011

(in thousands, except shares)

As of December 31, 2011 and 2010, the components of accumulated gain and losses on a tax basis were as follows:

	2011	2010
Undistributed ordinary income	\$ 21,586	\$ 1,917
Undistributed long-term net capital gains		2,788
Total undistributed net earnings	21,586	4,705
Post-October capital gains/(losses)		(3,006)
Net unrealized appreciation on investments	(133,468)	32,795
	4.444 00 0	* * * * * * * *
Total undistributed (undistributable) taxable income	\$ (111,882)	\$ 34,494

Tax information for the fiscal year ended December 31, 2011 is an estimate and will not be finally determined until the Company files its 2011 tax return in September 2012.

We did not have any uncertain tax positions that met the recognition or measurement criteria of ASC 740-10-25, *Income Taxes*, nor did we have any unrecognized tax benefits as of the periods presented herein. Although we file federal and state tax returns, our major tax jurisdiction is federal. Our inception-to-date federal tax years remain subject to examination by the Internal Revenue Service.

There were no deferred tax assets or liabilities as of December 31, 2011 or 2010.

Pre-Merger Taxation

Prior to the February 9, 2010, the Company was classified as a partnership for U.S. tax purposes, and therefore was generally not subject to federal and state income taxes. Each partner took into account separately on their tax return their share of the taxable income, gains, losses, deductions or credits for the partnership s taxable year. Accordingly, no provisions were made in the accompanying financial statements for federal and state income tax. The Company was also subject to New York City unincorporated business tax (UBT), which is imposed on the business income of every unincorporated business that is carried on in New York City. The UBT is imposed for each taxable year at a rate of approximately 4 percent of taxable income that is allocable to New York City.

F-30

SOLAR CAPITAL LTD.

NOTES TO CONSOLIDATED FINANCIAL STATEMENTS (Continued)

December 31, 2011

(in thousands, except shares)

Note 12. Financial Highlights

The following is a schedule of financial highlights for the respective periods:

		ear ended eember 31, 2011	 ear ended eember 31, 2010		ear ended cember 31, 2009	 ear ended aber 31, 2008	(incep	rch 13, 2007 otion) through nber 31, 2007
Per Share Data: (a)								
Net asset value, beginning of								
year	\$	22.73	\$ 21.24	\$	25.95	\$ 38.30	\$	37.30
Net investment income		2.25	2.08		2.05	2.66		1.62
Net realized and unrealized								
gain (loss)		(0.57)	2.19		0.60	(15.01)		(0.12)
Net increase in net assets								
resulting from operations		1.68	4.27		2.65	(12.35)		1.50
Dividends to shareholders								
declared		(2.40)	(2.14)					
Distributions to unit holders								
declared					(7.36)			
Effect of dilution		0.01	(0.33)					(0.70)
Offering costs			(0.31)					(0.50)
Net asset value, end of period	\$	22.02	\$ 22.73	\$	21.24	\$ 25.95	\$	38.30
Total return(b)		(1.07)%	45.51%		10.16%	(32.25)%		4.00%
Net assets, end of period	\$	805,941	\$ 826,994	\$	697,903	\$ 852,673	\$	1,258,501
Per share market value at end								
of period	\$	22.09	\$ 24.78		N/A	N/A		N/A
Shares outstanding end of								
period	3	36,608,038	36,383,158	:	32,860,454	32,860,454		32,860,454
Ratio to average net assets:								
Expenses without incentive								
fees		4.45%	5.13%		3.35%	3.27%		2.55%
Incentive fees		2.49%	2.33%		2.20%	0.78%		%
Total expenses		6.94%	7.46%		5.55%	4.05%		2.55%
Net investment income		9.97%	9.31%		8.85%	7.59%		5.36%
Portfolio turnover ratio		34.54%	38.90%		19.36%	11.55%		20.67%

⁽a) Calculated using the average shares outstanding method. The number of shares used to calculate weighted average shares have been decreased retroactively by a factor of approximately 0.4022 for all periods prior to February 9, 2010. This factor represents the effective impact of the reduction in shares resulting from the Merger.

(b)

Edgar Filing: Solar Capital Ltd. - Form 497

Total return for 2011 is based on the change in market price per share during the period and takes into account dividends reinvested with the dividend reinvestment plan. For 2010, the public offering price is used as the beginning market price and does not assume dividend reinvestment. Total return for 2009, 2008 and 2007 is equal to the net increase in net assets resulting from operations divided by the net asset value at beginning of year.

F-31

SOLAR CAPITAL LTD.

NOTES TO CONSOLIDATED FINANCIAL STATEMENTS (Continued)

December 31, 2011

(in thousands, except shares)

Note 13. New Accounting Pronouncements and Accounting Standards Updates

In May 2011, the Financial Accounting Standards Board issued Accounting Standards Update (ASU) 2011-04, Fair Value Measurement (Topic 820): Amendments to Achieve Common Fair Value Measurement and Disclosure Requirements in U.S. GAAP and IFRSs (ASU 2011-04). ASU 2011-04 was issued concurrently with International Financial Reporting Standards No. 13 (IFRS 13), Fair Value Measurements, to provide largely identical guidance about fair value measurement and disclosure requirements as is currently required under ASU 2010-06, Fair Value Measurements and Disclosures (Topic 820). The new standards do not extend the use of fair value but, rather, provide guidance about how fair value should be applied where it already is required or permitted under IFRS or GAAP. For GAAP, most of the changes are clarifications of existing guidance or wording changes to align with IFRS 13. ASU 2011-04 eliminates the concepts of in-use and in-exchange when measuring fair value of all financial instruments. For Level 3 fair value measurements, the ASU requires that our disclosure include quantitative information about significant unobservable inputs, a qualitative discussion about the sensitivity of the fair value measurement to changes in the unobservable inputs and the interrelationship between inputs, and a description of our valuation process. Public companies are required to apply ASU 2011-04 prospectively for interim and annual periods beginning after December 15, 2011. Upon adoption of ASU 2011-04, it is not expected that it will have a significant impact on the Company s financial statements and the Company is currently evaluating the impact on its disclosures.

Note 14. Selected Quarterly Financial Data (unaudited)

							Increase		
					Net Realize	d And	(Decrease)		
For the Quarter Ended	Income				Unrealized (Loss) on A	Assets	In Net Assets From Operations		
	Total	Per Share	Total	Per Share	Total	Per Share	Total	Per Share	
December 31, 2011	\$ 35,994	0.98	\$ 20,675	0.57	\$ 31,182	0.85	\$ 51,857	1.42	
September 30, 2011	35,329	0.97	20,711	0.57	(72,655)	(1.99)	(51,944)	(1.42)	
June 30, 2011	35,283	0.97	21,368	0.59	(8,984)	(0.25)	12,384	0.34	
March 31, 2011	32,294	0.89	19,150	0.53	29,868	0.82	49,018	1.35	
December 31, 2010	31,644	0.92	17,384	0.51	24,974	0.73	42,358	1.24	
September 30, 2010	29,403	0.89	15,551	0.47	5,458	0.16	21,009	0.63	
June 30, 2010	28,284	0.86	15,166	0.46	1,348	0.04	16,514	0.50	
March 31, 2010	35,310	1.08	21,111	0.65	40,893	1.26	62,004	1.90	
December 31, 2009	28,456	0.87	17,685	0.54	22,271	0.68	39,956	1.23	
September 30, 2009	27,785	0.85	16,383	0.50	22,181	0.68	38,564	1.17	
June 30, 2009	25,252	0.77	16,099	0.49	17,899	0.54	33,998	1.03	
March 31, 2009	28,177	0.86	17,095	0.52	(42,677)	(1.30)	(25,582)	(0.78)	

See notes to consolidated financial statements.

SOLAR CAPITAL LTD.

SCHEDULE OF INVESTMENTS IN AND ADVANCES TO AFFILIATES

(unaudited)

 $(in\ thousands,\ except\ shares)$

Schedule 12-14

Portfolio Company Investments Owned Greater than 25%	Investment	As of December 31, 2011 Number of Shares/Principal Amount	Am div in incl	ended Deconount of idends and terest uded in accome	Amount of equity in net profit and loss	Dec	As of ember 31, 2011 Fair Value
	Canian Dale	2.720	¢	200	¢	¢	2 (71
AviatorCap SII, LLC I	Senior Debt Senior Debt	3,728	\$	288	\$	\$	3,671
AviatorCap SII, LLC II	Senior Debt	5,697		243			5,611
AviatorCap SII, LLC III USAW 767		8,856		628			8,724
	Senior Debt	4,904		920			4,831
SODO Corp.	Preferred	1.012		0.6			1.040
goday d	Equity/Common	1,912		96			1,949
SOCAY Corp.	Preferred	10.055		606			12 ((0
	Equity/Common	12,357		686			12,668
National Specialty Alloys, LLC	Equity	1,000,000		4,102			16,000
Total Investments Owned Greater than 25%			\$	6,963	\$	\$	53,454
Investments Owned Greater than 5% and Less than 25%							
Ark Real Estate Partners LP	Equity	41,818,834					35,820
Total Investments Owned Greater than 5% and Less than 25%			\$		\$	\$	35,820

The table below represents the balance at the beginning of the year, December 31, 2010 and any gross additions and reductions and net unrealized gain (loss) made to such investments as well as the ending fair value as of December 31, 2011.

Gross additions represent increases in the investment from additional investments, amortization and payments in kind of interest or dividends.

Gross reductions represent decreases in the investment from sales of investments or repayments.

	Beginning Fair Value December 31, 2010	Gross additions	Gross reductions	Change in Unrealized Gain (Loss)	Fair Value as of December 31, 2011
AviatorCap SII, LLC I	\$	\$ 4,047	\$ 369	(7)	\$ 3,671
AviatorCap SII, LLC II		6,094	476	(7)	5,611
AviatorCap SII, LLC III		10,062	1,366	28	8,724
USAW 767	6,618	76	1,848	(15)	4,831
SODO Corp.	390	1,619		(60)	1,949
SOCAY Corp.	3,500	9,559		(391)	12,668
National Specialty Alloys, LLC	10,000			6,000	16,000
Ark Real Estate Partners LP	29,235	7,066	53	(428)	35,820

F-34

SOLAR CAPITAL LTD.

SCHEDULE OF INVESTMENTS IN AND ADVANCES TO AFFILIATES

(unaudited)

(in thousands, except units)

Schedule 12-14

Portfolio Company	Investment	As of December 31, 2010 Number of Shares/Principal Amount	Year ended Decer Amount of dividends and interest included in income		mber 31, 2010 Amount of equity in net profit and loss	As of ember 31, 2010 Fair Value
Investments Owned Greater						
than 25%						
USAW 767	Senior Debt	6,753	\$	52	\$	\$ 6,618
SODO Corp.	Preferred Equity/Common	388		2		390
SOCAY Corp.	Preferred Equity/Common	3,484		16		3,500
National Specialty Alloys,						
LLC	Equity	1,000,000		600		10,000
Total Investments Owned Greater than 25%			\$	670	\$	\$ 20,508
Investments Owned Greater than 5% and Less than 25%						
National Interest Security						
Corp.	Senior Debt		\$	3,544	\$	\$
National Interest Security						
Corp.	Subordinated	24.004.424		4,075		
Ark Real Estate Partners LP	Equity	34,806,121				29,235
Total Investments Owned Greater than 5% and Less than 25%			\$	7,619	\$	\$ 29,235

The table below represents the balance at the beginning of the year, December 31, 2009 and any gross additions and reductions and net unrealized gain (loss) made to such investments as well as the ending fair value as of December 31, 2010.

Gross additions represent increases in the investment from additional investments, payments in kind of interest or dividends.

Gross reductions represent decreases in the investment from sales of investments or repayments.

	Beginning Fair Value December 31, 2009	Gross additions	Gross reductions	Change in Unrealized Gain (Loss)	Fair Value as of December 31, 2010
USAW 767	\$	\$ 7,297	\$ 676	\$ (3)	\$ 6,618
SODO Corp.		390			390
SOCAY Corp.		3,500			3,500
National Specialty Alloys, LLC	9,000			1,000	10,000
National Interest Security Corp.	26,152		24,740	(1,412)	
National Interest Security Corp.	31,303		30,230	(1,073)	
National Interest Security Corp.	16,293		2,126	(14,167)	
Ark Real Estate Partners LP	19,675	6,800		2,760	29,235

Federal Income Tax Information (unaudited)

The Company designates the maximum amount available but not less than \$600 of the Company s ordinary income dividends paid from 2011 earnings as qualified dividend income in accordance with section 854 of the Internal Revenue Code. The Company designates the maximum amount available but not less than \$7,200 of the Company s dividends paid from 2011 net realized securities gains as capital gain dividends in accordance with section 852(b)(3)(C) of the Internal Revenue Code.

Report of Independent Registered Public Accounting Firm

The Board of Directors and Shareholders

Solar Capital Ltd.:

We have reviewed the accompanying consolidated statement of assets and liabilities, including the consolidated schedule of investments, of Solar Capital Ltd. (the Company) as of March 31, 2012, and the related consolidated statements of operations for the three-month periods ended March 31, 2012 and 2011, the consolidated statement of changes in net assets for the three-month period ended March 31, 2012 and consolidated statements of cash flows for the three-month periods ended March 31, 2012 and 2011. These consolidated financial statements and financial highlights are the responsibility of the Company s management.

We conducted our reviews in accordance with the standards of the Public Company Accounting Oversight Board (United States). A review of interim financial information consists principally of applying analytical procedures and making inquiries of persons responsible for financial accounting and reporting matters. It is substantially less in scope than an audit conducted in accordance with the standards of the Public Company Accounting Oversight Board (United States), the objective of which is the expression of an opinion regarding the financial statements taken as a whole. Accordingly, we do not express such an opinion.

Based on our reviews, we are not aware of any material modifications that should be made to the accompanying consolidated financial statements in order for them to be in conformity with U.S. generally accepted accounting principles.

We have previously audited, in accordance with the standards of the Public Company Accounting Oversight Board (United States), the accompanying consolidated statement of assets and liabilities, including the consolidated schedule of investments, of Solar Capital Ltd. as of December 31, 2011, and the related consolidated statement of net assets for the year ended December 31, 2011 and we expressed an unqualified opinion on them in our report dated February 22, 2012.

/s/ KPMG LLP

New York, New York

May 1, 2012

F-37

SOLAR CAPITAL LTD.

CONSOLIDATED STATEMENTS OF ASSETS AND LIABILITIES

(in thousands, except shares)

	March 31, 2012 (unaudited)	December 31, 2011
Assets	` ,	
Investments at value:		
Companies more than 25% owned (cost: \$36,058 and \$47,910, respectively)	\$ 36,031	\$ 53,454
Companies 5% to 25% owned (cost: \$44,698 and \$41,819, respectively)	36,540	35,820
Companies less than 5% owned (cost: \$1,016,455 and \$1,062,844 respectively)	935,944	955,769
Total investments (cost: \$1,097,211 and \$1,152,573, respectively)	1,008,515	1,045,043
Cash and cash equivalents	10,363	11,787
Interest and dividends receivable	11,542	9,763
Receivable for investments sold	21,099	3,225
Fee revenue receivable	3,948	4,379
Deferred credit facility costs	3,060	3,635
Derivative assets	294	649
Deferred offering costs	575	469
Prepaid expenses and other receivables	411	481
Total Assets	1,059,807	1,079,431
Liabilities		
Credit facilities payable	128,643	201,355
Term Loan	35,000	35,000
Payable for investments purchased	29,273	22,443
Dividend payable	21,965	
Due to Solar Capital Partners LLC:		
Investment advisory and management fee payable	5,278	5,277
Performance-based incentive fee payable	5,275	5,203
Interest payable	961	1,063
Derivative liabilities	1,080	
Due to Solar Capital Management LLC	638	1,069
Income taxes payable	1,035	720
Deferred fee revenue	83	318
Other accrued expenses and payables	442	1,042
Total Liabilities	229,673	273,490
Net Assets		
Common stock, par value \$0.01 per share 36,608,038 shares issued and outstanding, 200,000,000		
authorized	366	366
Paid-in capital in excess of par	928,180	928,180
Underdistributed net investment income	1,379	2,245
Accumulated net realized losses	(9,213)	(18,379)
Net unrealized depreciation	(90,578)	(106,471)
Total Net Assets	\$ 830,134	\$ 805,941

Edgar Filing: Solar Capital Ltd. - Form 497

Number of shares outstanding	36	,608,038	36.	,608,038
Net Asset Value Per Share	\$	22.68	\$	22.02

See notes to consolidated financial statements.

F-38

SOLAR CAPITAL LTD.

CONSOLIDATED STATEMENTS OF OPERATIONS

(in thousands, except shares)

INVESTMENT INCOME:	Three months ended March 31, 2012 (unaudited)	Three months ended March 31, 2011 (unaudited)
Interest and dividends:		
Companies more than 25% owned	\$ 1,082	\$ 695
Other interest and dividend income	35,227	31,599
Total interest and dividends	36,309	32,294
Total investment income	36,309	32,294
EXPENSES:		
Investment advisory and management fees	5,278	4,987
Performance-based incentive fee	5,275	4,788
Interest and other credit facility expenses	2,695	2,037
Administrative service fee	696	438
Other general and administrative expenses	1,009	894
Total operating expenses	14,953	13,144
Net investment income before income tax expense	21,356	19,150
Income tax expense	257	
Net investment income	21,099	19,150
REALIZED AND UNREALIZED GAIN (LOSS) ON INVESTMENTS, DERIVATIVES AND FOREIGN CURRENCIES:		
Net realized gain (loss): Investments:		
Companies more than 25% owned	11,002	
Companies less than 5% owned	(725)	2,802
Companies less than 5% owned	(723)	2,802
Net realized gain on investments	10,277	2,802
Derivatives	(944)	(4,363)
Foreign currency exchange	618	(72)
Net realized gain (loss) before income taxes	9,951	(1,633)
Income tax expense	785	
Net realized gain (loss)	9,166	(1,633)

Net change in unrealized gain:

Edgar Filing: Solar Capital Ltd. - Form 497

Investments:				
Companies more than 25% owned		(5,571)		1,625
Companies 5% to 25% owned		(2,159)		(260)
Companies less than 5% owned		26,564		30,867
Net change in unrealized gain on investments		18,834		32,232
Derivatives		(1,435)		(259)
Foreign currency exchange		(1,506)		(472)
Net change in unrealized gain		15,893		31,501
Net realized and unrealized gain on investments, derivatives and foreign				
currencies		25,059		29,868
Not increase in not assets resulting from anarotions	\$	46,158	\$	49,018
Net increase in net assets resulting from operations	Ф	40,138	Ф	49,018
Earnings per share	\$	1.26	\$	1.35

See notes to consolidated financial statements.

SOLAR CAPITAL LTD.

CONSOLIDATED STATEMENTS OF CHANGES IN NET ASSETS

(in thousands, except shares)

	Mar	Three months ended March 31, 2012 (unaudited)		Year ended December 31, 2011	
Increase (decrease) in net assets resulting from operations:					
Net investment income	\$	21,099	\$	81,904	
Net realized gain (loss)		9,166		(2,393)	
Net change in unrealized gain (loss)		15,893		(18,196)	
Net increase in net assets resulting from operations		46,158		61,315	
Dividends and distributions declared		(21,965)		(87,532)	
Capital share transactions:					
Reinvestment of dividends				5,164	
Net increase in net assets resulting from capital share transactions				5,164	
Net increase in net assets Net assets at beginning of period		24,193 805,941		(21,053) 826,994	
Net assets at end of period	\$	830,134	\$	805,941	

See notes to consolidated financial statements.

F-40

SOLAR CAPITAL LTD.

CONSOLIDATED STATEMENTS OF CASH FLOWS

(in thousands except shares)

	Three months ended March 31, 2012 (unaudited)		Three months ended March 31, 2011 (unaudited)	
Cash Flows from Operating Activities:				
Net increase in net assets from operations	\$	46,158	\$	49,018
Adjustments to reconcile net increase in net assets from operations to net cash				
provided by operating activities:				
Net realized gain from investments		(10,277)		(2,802)
Net realized (gain) loss from foreign currency exchange		(618)		72
Net change in unrealized gain on investments		(18,834)		(32,232)
Net change in unrealized loss on derivatives		1,435		259
(Increase) decrease in operating assets:				
Purchase of investment securities		(69,197)		(80,985)
Proceeds from disposition of investment securities		135,469		109,568
Increase in accrued payment-in-kind interest		(7,724)		(6,005)
Collections of payment-in-kind interest		7,094		
Interest and dividends receivable		(1,779)		(4,543)
Purchase of interest rate cap		())		(1,950)
Fee revenue receivable		431		22
Receivable for investments sold		(17,874)		4,467
Prepaid expenses and other receivables		70		(54)
Increase (decrease) in operating liabilities:				(2 1)
Payable for investments purchased		6,830		16,094
Investment advisory and management fee payable		1		95
Performance-based incentive fee payable		72		441
Interest payable		(102)		299
Due to Solar Capital Management LLC		(431)		(391)
Income taxes payable		315		(260)
Deferred fee revenue		(235)		(317)
Other accrued expenses and payables		(599)		(722)
Net Cash Provided by Operating Activities		70,205		50,074
Cash Flows from Financing Activities:				
Deferred offering costs		(106)		(193)
Deferred credit facility costs		575		565
Proceeds from borrowings on credit facilities		160,212		357,253
Repayments of borrowings on credit facilities		(232,310)		(357,253)
Not Cook Head in Financing Astinting		(71.620)		272
Net Cash Used in Financing Activities		(71,629)		372
NET INCREASE (DECREASE) IN CASH AND CASH EQUIVALENTS		(1,424)		50,446
CASH AND CASH EQUIVALENTS AT BEGINNING OF PERIOD		11,787		288,732
_				•
CASH AND CASH EQUIVALENTS AT END OF PERIOD	\$	10,363	\$	339,178

Edgar Filing: Solar Capital Ltd. - Form 497

Supplemental disclosure of cash flow information:		
Cash paid for interest	\$ 2,175	\$ 818
Cash paid for income taxes	\$ 727	\$ 257
Non-cash financing activity:		
Dividends payable	\$ 21,965	\$ 21,830

See notes to consolidated financial statements.

SOLAR CAPITAL LTD.

CONSOLIDATED SCHEDULE OF INVESTMENTS

March 31, 2012

(in thousands, except shares)

(unaudited)

				Par Amount/		Fair
Description(1)	Industry	Interest ⁽²⁾	Maturity	Shares	Cost	Value
Bank Debt/Senior						
Secured Loans - 40.45%						
Asurion						
Corporation (17)	Insurance	9.00%	5/24/2019	\$40,000	\$39,816	\$40,600
Airvana Network						
Solutions Inc.	Telecommunications	10.00%	3/25/2015	7,464	7,344	7,133
AviatorCap SII,	A 0.D.C	12.000	12/21/2014	2.571	2.520	2.560
LLC I (9)	Aerospace & Defense	12.00%	12/31/2014	3,571	3,529	3,569
AviatorCap SII, LLC II (9)	Aerospace & Defense	11.00%	12/31/2014	5,394	5,324	5,394
AviatorCap SII,	Acrospace & Defense	11.00%	12/31/2014	3,394	3,324	3,394
LLC III(9)	Aerospace & Defense	13.00%	12/31/2014	7,601	7,465	7,601
Direct Buy Inc.	ricrospace & Berense	13.00%	12/31/2011	7,001	7,105	7,001
(19)	Home, Office Furnishing & Durable Consumer Prds	12.00%	2/1/2017	25,000	24,347	4,375
DSW Group, Inc.	8 1 1 1 1 1 1 1 1 1 1 1 1 1 1 1 1 1 1 1			2,7	,-	,,,,,,,,,,,,,,,,,,,,,,,,,,,,,,,,,,,,,,,
(24)	Beverage, Food & Tobacco	15% (11% Cash & 4% PIK)(7)	2/28/2018	29,991	28,941	29,691
Fulton Holding						
Corp (18)	Retail Stores	13.57%	5/28/2016	35,000	34,203	35,000
Grakon, LLC	Machinery	12.00%	12/31/2015	9,524	7,613	9,429
Good Sam						
Enterprise, LLC	Insurance	11.50%	12/1/2016	7,000	6,534	7,210
Grocery Outlet		10.500	10456015	22.422	22.462	22.422
Inc. (17)	Grocery	10.50%	12/15/2017	33,432	32,463	33,432
Isotoner	D 10 M 1 11 C D 1 4	10.75%	1/0/2010	20,000	27.027	20.610
Corporation Interactive	Personal & Nondurable Consumer Products	10.75%	1/8/2018	39,000	37,927	38,610
Health Solutions.						
Inc. (17)(18)	Healthcare, Education & Childcare	11.50%	10/4/2016	20,013	19,588	20,013
MYI Acquiror	riculticate, Education & Clinideare	11.50%	10/ 1/2010	20,013	17,500	20,013
Corporation						
(3)(4)(8)(20)	Insurance	13% (12% Cash & 1% PIK)(7)	3/13/2017	31,578	30,993	31,578
Southern Auto				,	ŕ	
Finance						
Company (20)	Banking	13.50%	10/19/2017	25,000	24,469	24,625
Spencer Spirit						
Holdings, Inc.	Retail Stores	11.00%	5/1/2017	10,000	10,000	10,300
Transplace						
Texas, LP (17)	Cargo Transport	11.00%	4/12/2017	20,000	19,554	19,700
USAW 767 (10)	Aerospace & Defense	14.50%	12/31/2012	4,381	4,346	4,381
ViaWest Inc (17)	Personal, Food & Misc. Services	13.5% (12% Cash & 1.5% PIK)(7)	5/20/2016	40,385	39,288	39,981
Vision Holding	Healthage Education & Children	12.000	11/22/2016	25 200	24 702	25 200
Corp. (17)	Healthcare, Education & Childcare	12.00%	11/23/2016	35,300	34,792	35,300
Total Bank						
Debt/Senior Secured Loans				\$429,634	\$418,536	\$407,922

Edgar Filing: Solar Capital Ltd. - Form 497

Subordinated Debt/Corporate Notes - 52.39%						
Adams Outdoor						
Advertising	Diversified/Conglomerate Service	18.00%	12/8/2015	\$42,500	\$41,798	\$42,500
Asurion Holdco						
(22)	Insurance	11.00%(7)	3/2/2019	12,000	11,644	12,189
CIBT Solutions	Leisure, Amusement, Entertainment	13.50%	6/15/2018	36,200	35,409	35,838
Crosman						
Corporation	Leisure, Amusement, Entertainment	13% (11% Cash & 2% PIK)(7)	10/15/2016	15,219	14,822	14,913
DSW Group, Inc.	Beverage, Food & Tobacco	15% PIK	4/24/2012	129,849	129,821	110,372
Earthbound Farm						
(17)	Farming & Agriculture	14.25%	6/21/2017	58,947	57,806	57,474
Grakon Holdings						
LLC Sr	Machinery	14% PIK	12/31/2015	1,644	1,644	1,627
Grakon Holdings						
LLC Jr	Machinery	12% PIK	12/31/2015	15,572	12,802	9,343
Granite Global						
Solutions Corp.		12.50%	7/04/004 <i>6</i>	20.624	20.240	20.002
(3)(15)(20)	Insurance	13.50%	5/31/2016	30,624	30,249	29,092
Midcap Financial						
Intermediate						
Holdings, LLC	Doubing	12 000/ to 14 250/	7/0/2015	95,000	83,583	95 000
(23) ProSieben Sat.1	Banking	13.00% to 14.25%	7/9/2015	85,000	83,383	85,000
		9 4201 (4 0201 C1- 9-2 501				
Media AG (3)(6)(20)	Broadcasting & Entertainment	8.43% (4.93% Cash & 3.5% PIK)(7)	3/6/2017	22,162	20,652	15,543
Richelieu Foods,	broadcasting & Entertainment	14.25% (12% Cash & 2.25%	3/0/2017	22,102	20,032	13,343
Inc. (16)	Beverage, Food & Tobacco	14.25% (12% Cash & 2.25% PIK)(7)	5/18/2016	22,693	22,186	21,786
Rug Doctor L.P.	Beverage, Food & Tobacco	15.50% to 20.00%	3/16/2010	22,093	22,100	21,700
(17)(21)	Personal, Food & Misc. Services	(wtd. avg. 17.54%)(7)	10/31/2014	51,831	48,885	49,240
Weetabix Group	reisonal, rood & wise. Services	(with avg. 17.5476)(7)	10/31/2014	31,031	40,003	49,240
(3)(5)(20)	Beverage, Food & Tobacco	9.13% PIK	9/14/2016	17,221	19,348	14,638
Weetabix Group	Beverage, 1 ood & 1 obacco	7.13 // TIK	7/14/2010	17,221	17,570	17,030
(3)(5)(20)	Beverage, Food & Tobacco	10.29% PIK	5/3/2017	35,321	41,739	28,786
(5)(5)(20)	Develuge, 1 dou de 1 douceo	10.27 /0 1 IK	3/3/2017	33,321	71,737	20,700
m . 1						
Total						
Subordinated				\$57 <i>(</i> 793	¢==2 200	Ø530 241
Debt/Corporate				\$576,783	\$572,388	\$528,341

See notes to consolidated financial statements.

SOLAR CAPITAL LTD.

CONSOLIDATED SCHEDULE OF INVESTMENTS (continued)

March 31, 2012

(in thousands, except shares)

(unaudited)

Description ⁽¹⁾	Industry	Interest ⁽²⁾	Maturity	Par Amount/ Shares		Cost		Fair Value
Preferred Equity - 1.50%								
SODO Corp. (9)(12)	Aerospace & Defense	8.43% PIK		2,052	\$	2,052	\$	2,011
SOCAY Limited (9)(12)(20)	Aerospace & Defense	8.59% PIK		13,342		13,342		13,075
Wyle Laboratories	Aerospace & Defense	8.00%	7/17/2015	387		39		47
Total Preferred Equity					\$	15,433	\$	15,133
Common Equity / Partnership								
Interests / Warrants - 5.66%								
Ark Real Estate Partners LP (9)(10)(11)	Buildings & Real Estate			44,697,684	\$	44,698	\$	36,540
Grakon, LLC	Machinery			1,714,286		1,714		
Grakon, LLC Warrants	Machinery			3,518,001				
Great American Group Inc. (13)(20)	Personal, Food & Misc. Services			572,800		2,681		69
Great American Group Inc. (14)(20)	Personal, Food & Misc. Services			187,500		3		23
Nuveen Investments, Inc.	Finance			3,486,444		30,876		10,459
NXP Semiconductors Netherlands								
B.V.(3)(20)	Electronics			310,271		8,458		8,256
Seven West Media Limited (20)	Broadcasting & Entertainment			437,687		2,424		1,772
Total Common Equity/Partnerships								
Interests / Warrants					\$	90,854	\$	57,119
m								000 =1 =
Total Investments					\$ 1	1,097,211	\$1	,008,515

- (1) We generally acquire our investments in private transactions exempt from registration under the Securities Act of 1933, as amended (the Securities Act). Our investments are therefore generally subject to certain limitations on resale, and may be deemed to be restricted securities under the Securities Act.
- (2) A majority of the variable rate debt investments bear interest at a rate that may be determined by reference to LIBOR or EURIBOR, and which reset daily, quarterly or semi-annually. For each debt investment we have provided the current interest rate in effect as of March 31, 2012.
- (3) The following entities are domiciled outside the United States and the investments are denominated in either Euro, British Pounds, Canadian Dollars or Australian Dollars: Weetabix Group in the United Kingdom; ProSieben Sat.1 Media AG in Germany; Granite Global Solutions Corp. in Canada; and Seven Media Group Pty Limited in Australia. NXP Semiconductors Netherlands B.V. is domiciled in the Netherlands and is denominated in U.S. dollars. All other investments are domiciled in the United States.
- (4) Solar Capital Ltd. s foreign domiciled portion of MYI Aquiror Corporation is held through its wholly-owned subsidiary Solar Capital Luxembourg I S.ar.l.
- (5) Solar Capital Ltd. s investments in Weetabix Group are held through its wholly-owned subsidiary Solar Capital Luxembourg I S.a.r.l.
- (6) Solar Capital Ltd. s investment in ProSieben Sat. 1 Media AG is held through its wholly-owned subsidiary Solar Capital Luxembourg I S.a.r.l.
- (7) Coupon is payable in cash and/or in kind (PIK).
- (8) Includes an unfunded commitment of \$6,000.
- (9) Denotes a Control Investment. Control Investments are defined in the 1940 Act as investments in those companies that the Company is deemed to Control. Generally, under the Investment Company Act of 1940, as amended (the 1940 Act), the Company is deemed to Control a company in which it has invested if it owns 25% or more of the voting securities of such company or has greater than 50% representation on its board.
- (10) Denotes an Affiliate Investment. Affiliate Investments are investments in those companies that are Affiliated Companies of the Company, as defined in the 1940 Act, which are not Control Investments. The Company is deemed to be an Affiliate of a company in which it has invested if it owns 5% or more but less than 25% of the voting securities of such company.

- (11) Investments are held in taxable subsidiaries through Solar Capital Ltd Investment in Ark Real Estate Partners LP is held through SLRC ADI Corp and equity investment in Grakon LLC are held through Grakon TL Holding, Inc.
- (12) Solar Capital Ltd. s investments in SODO Corp. and SOCAY Corp. each include a one dollar investment in common shares.
- (13) Founders Shares.
- (14) Contingent Founders Shares.
- (15) Includes an unfunded commitment of \$12,054 Canadian Dollars or \$12,225 U.S. Dollars as of March 31, 2012.
- (16) Indicates an investment held by Solar Capital Ltd. through its wholly-owned subsidiary Solar Capital Funding II LLC. Such investments are pledged as collateral under the Senior Secured Loan Facility (see Note 6 to the consolidated financial statements) and are not generally available to the creditors of Solar Capital Ltd. Unless otherwise noted, as of March 31, 2012, all other investments were pledged as collateral for the Senior Secured Revolving Credit Facility and the Term Loan (see Note 6 to the consolidated financial statements).
- (17) Indicates an investment partially held by Solar Capital Ltd. through its wholly-owned subsidiary Solar Capital Funding II LLC. (See note 18 above for further explanation.) Par amounts held through Solar Capital Funding II LLC include: Asurion Corp \$14,438; Earthbound Farm \$22,913; Fulton Holding Corp. \$18,000; Grocery Outlet Inc. \$19,900; Interactive Health Solutions, Inc. \$11,662; Midcap Financial Intermediate Holdings, LLC \$23,500; Rug Doctor L.P. \$9,104; Transplace Texas, LP \$18,518; ViaWest Inc. \$15,143; and Vision Holding Corp \$17,569. Remaining par balances are held directly by Solar Capital Ltd.
- (18) Includes an unfunded commitment of \$1,250.
- (19) Investment is on non-accrual status.
- (20) Indicates assets that the Company believes do not represent qualifying assets under Section 55(a) of the Investment Company Act of 1940, as amended. Qualifying assets must represent at least 70% of the Company s total assets at the time of acquisition of any additional non-qualifying assets.
- (21) Includes PIK payable on \$12,586 of par at 4.50% PIK, \$14,572 of par at 5.25% PIK, \$15,090 of par at 8.00% PIK, and \$9,583 of par at 3.50% PIK.
- (22) Asurion Holdco has the option to pay interest in kind at L+10.25 if certain specified conditions are met.
- (23) Includes an unfunded commitment of \$10,000.
- (24) In March 2012, Solar Capital Ltd. purchased \$36,991 and participated \$7,000 to a third party with no recourse to the Company.

See notes to consolidated financial statements.

F-43

SOLAR CAPITAL LTD.

CONSOLIDATED SCHEDULE OF INVESTMENTS (continued)

March 31, 2012

(unaudited)

	Pecentage of Total Investments (at fair
Industry Classification	value) as of March 31, 2012
Beverage, Food & Tobacco	20%
Insurance	12%
Banking	11%
Personal, Food & Misc. Services	9%
Farming & Agriculture	6%
Healthcare, Education & Childcare	6%
Leisure, Amusement, Entertainment	5%
Retail Stores	4%
Diversified/Conglomerate Service	4%
Buildings & Real Estate	4%
Personal & Nondurable Consumer Products	4%
Aerospace & Defense	3%
Grocery	3%
Machinery	2%
Cargo Transport	2%
Broadcasting & Entertainment	1%
Finance	1%
Electronics	1%
Telecommunications	1%
Home, Office Furnishing & Durable Consumer Prds	1%
	100%

See notes to consolidated financial statements.

F-44

SOLAR CAPITAL LTD.

CONSOLIDATED SCHEDULE OF INVESTMENTS

December 31, 2011

(in thousands, except shares)

Description(1)	Industry	Interest(2)	Maturity	Par Amount/ Shares	Cost	Fair Value
Bank Debt/Senior Secured						,
Loans 39.46%						
Asurion Corporation (18)	Insurance	9.00%	5/24/2019	\$40,000	\$39,811	\$39,517
Airvana Network Solutions Inc.	Telecommunications	10.00%	3/25/2015	8,324	8,186	8,324
AviatorCap SII, LLC I (10)	Aerospace & Defense	12.00%	12/31/2014	3,728	3,678	3,671
AviatorCap SII, LLC II (10)	Aerospace & Defense	11.00%	12/31/2014	5,697	5,618	5,611
AviatorCap SII, LLC III(10)	Aerospace & Defense	13.00%	12/31/2014	8,856	8,696	8,724
Direct Buy Inc. (20)	Home, Office Furnishing &					
• • • •	Durable Consumer Prds	12.00%	2/1/2017	25,000	24,332	5,875
Fulton Holding Corp (18)	Retail Stores	13.74%	5/28/2016	35,000	34,155	35,000
Grakon, LLC	Machinery	12.00%	12/31/2015	9,524	7,610	9,286
Good Sam Enterprise, LLC	Insurance	11.50%	12/1/2016	7,000	6,523	6,860
Grocery Outlet Inc.	Grocery	10.50%	12/15/2017	33,600	32,599	32,592
Isotoner Corporation	Personal & Nondurable Consumer			,	·	· ·
•	Products	10.75%	1/8/2018	39,000	37,895	37,830
Interactive Health Solutions, Inc.				ĺ	·	
(18)(19)	Healthcare, Education & Childcare	11.50%	10/4/2016	20,131	19,691	19,930
MYI Acquiror Corporation	,	13% (12% Cash &		,	•	,
(3)(4)(8)(21)	Insurance	1% PIK)(7)	3/13/2017	31,500	30,899	31,500
Roundy s Supermarkets, Inc. 2nd		. , , , ,		,,,,,,,,,,,,,,,,,,,,,,,,,,,,,,,,,,,,,,,		,,,,,,,,,,,,,,,,,,,,,,,,,,,,,,,,,,,,,,,
Lien (18)	Grocery	10.00%	4/16/2016	22,000	21,685	22,069
Southern Auto Finance Company		201007-		,		,
(21)	Banking	13.50%	10/19/2017	25,000	24,453	24,437
Spencer Spirit Holdings, Inc.	Retail Stores	11.00%	5/1/2017	10,000	10,000	10,000
Transplace Texas, LP (18)	Cargo Transport	11.00%	4/12/2017	20,000	19,533	19,500
USAW 767 (10)	Aerospace & Defense	14.50%	12/31/2012	4,904	4,850	4,831
ViaWest Inc (18)	ricrospace & Bereiise	13.5% (12% Cash	12/31/2012	1,501	1,050	1,031
via viest ine (15)	Personal, Food & Misc. Services	& 1.5% PIK)(7)	5/20/2016	33,255	32,520	32,756
Vision Holding Corp. (18)	Healthcare, Education & Childcare	12.00%	11/23/2016	37,500	36,869	37,125
VPSI, Inc. (17)	Personal Transportation	12.00%	12/23/2015	16,958	16,598	16,958
(17)	1 ordenia Transportanion	12.00%	12,20,2010	10,550	10,000	10,500
Total Bank Debt/Senior						
Secured Loans				\$436,977	\$426,201	\$412,396
				. ,	,	. ,
Subandinated DabliCamanata						
Subordinated Debt/Corporate						
Notes 52.33%	D:: 6: - 1/C1	10.000/	12/9/2015	¢42.500	¢41.070	¢42.075
Adams Outdoor Advertising	Diversified/Conglomerate Service	18.00%	12/8/2015	\$42,500	\$41,878	\$42,075
AMC Entertainment Holdings,	Leisure, Amusement,	7	(112/2012	27.141	27.006	26.462
Inc.	Entertainment	5.55%PIK	6/13/2012	27,141	27,086	26,462
CIBT Solutions	Leisure, Amusement,	10.500	< 14.7.10.04.0	26.200	27.200	27.206
	Entertainment	13.50%	6/15/2018	36,200	35,389	35,386
Crosman Corporation	Leisure, Amusement,	13% (11% Cash &				
	Entertainment	2% PIK)(7)	10/15/2016	15,219	14,808	14,762
DSW Group, Inc.	Beverage, Food & Tobacco	15% PIK	4/24/2012	125,106	124,972	106,340
Earthbound Farm (18)	Farming & Agriculture	14.25%	6/21/2017	58,947	57,739	56,590
Grakon Holdings LLC Sr	Machinery	14% PIK	12/31/2015	1,588	1,588	1,469
Grakon Holdings LLC Jr	Machinery	12% PIK	12/31/2015	15,118	12,344	7,710
Granite Global Solutions Corp.						
(3)(16)(21)	Insurance	13.50%	5/31/2016	29,983	30,234	29,121
Magnolia River, LLC	Hotels, Motels, Inns and Gaming	14.00%	4/28/2014	19,064	18,664	19,064

Edgar Filing: Solar Capital Ltd. - Form 497

Midcap Financial Intermediate						
Holdings, LLC (18)	Banking	14.25%	7/9/2015	75,000	73,542	75,000
ProSieben Sat.1 Media AG		8.83%(5.3% Cash				
(3)(6)(21)	Broadcasting & Entertainment	& 3.5% PIK)(7)	3/6/2017	21,125	20,261	10,508
Richelieu Foods, Inc. (17)	Beverage, Food & Tobacco	13.75%	5/18/2016	22,500	21,972	21,150
		15.50% to 20.00%(7)				
Rug Doctor L.P. (18)(22)	Personal, Food & Misc. Services	(wtd. avg. 17.54%)	10/31/2014	51,225	48,034	47,383
Shoes For Crews, LLC (17)	Textiles & Leather	13.75%(7)	7/23/2016	15,650	15,318	15,650
Weetabix Group (3)(5)(21)	Beverage, Food & Tobacco	9.22% PIK	9/14/2016	15,986	18,589	12,469
Weetabix Group (3)(5)(21)	Beverage, Food & Tobacco	10.03%PIK	5/3/2017	34,294	41,739	25,720
Total Subordinated						
Debt/Corporate Notes				\$606,646	\$604,157	\$546,859

SOLAR CAPITAL LTD.

CONSOLIDATED SCHEDULE OF INVESTMENTS (continued)

December 31, 2011

(in thousands, except shares)

Description(1)	Industry	Interest(2)	Maturity	Par Amount/ Shares		Cost		Fair Value
Preferred Equity - 1.40%								
SODO Corp. (10)(13)	Aerospace & Defense	8.43% PIK		1,912	\$	2,009	\$	1,949
SOCAY Limited (10)(13)	Aerospace & Defense	8.59% PIK		12,357		13,059		12,668
Wyle Laboratories	Aerospace & Defense	8.00%	7/17/2015	387		39		47
Total Preferred Equity					\$	15,107	\$	14,664
Common Equity / Partnership								
Interests / Warrants - 6.81%	D 111 0 D 15			41 010 024	ф	41.010	ф	25.020
Ark Real Estate Partners LP (9)(11)(12)	Buildings & Real Estate			41,818,834	\$	41,819	\$	35,820
Grakon, LLC	Machinery			1,714,286		1,714		
Grakon, LLC Warrants	Machinery			3,518,001		2 (01		60
Great American Group Inc. (14)	Personal, Food & Misc. Services			572,800		2,681		69
Great American Group Inc. (15)	Personal, Food & Misc. Services			187,500		3		23
National Specialty Alloys, LLC(10)	Mining, Steel, Iron &			1 000 000		10.000		16,000
	Nonprecious Metals			1,000,000		10,000		16,000
Nuveen Investments, Inc.	Finance			3,486,444		30,875		7,844
NXP Semiconductors Netherlands								
B.V.(3)	Electronics			645,292		17,592		9,918
Seven West Media Limited	Broadcasting & Entertainment			437,687		2,424		1,450
Total Common Equity/Partnerships								
Interests / Warrants					\$	107,108	\$	71,124
Total Investments					\$ 1	1,152,573	\$ 1	,045,043

- (1) We generally acquire our investments in private transactions exempt from registration under the Securities Act of 1933, as amended (the Securities Act). Our investments are therefore generally subject to certain limitations on resale, and may be deemed to be restricted securities under the Securities Act.
- (2) For each debt investment we have provided the current interest rate in effect as of December 31, 2011. Variable rate debt investments generally bear interest at a rate that may be determined by reference to LIBOR or EURIBOR, and which may reset daily, quarterly or semi-annually.
- (3) The following entities are domiciled outside the United States and the investments are denominated in British Pounds, Euro, Canadian Dollars or Australian Dollars: Weetabix Group in the United Kingdom; ProSieben Sat.1 Media AG in Germany; Granite Global Solutions Corp. in Canada; and Seven West Media Group Pty Limited in Australia. NXP Semiconductors Netherlands B.V. is domiciled in the Netherlands and \$14,750 of MYI Aquiror Corporation is domiciled in the United Kingdom, but these assets are denominated in US Dollars. All other investments are domiciled in the United States.
- (4) Solar Capital Ltd. s foreign domiciled portion of MYI Aquiror Corporation is held through its wholly-owned subsidiary Solar Capital Luxembourg I S.a.r.l.
- (5) Solar Capital Ltd. s investments in Weetabix Group are held through its wholly-owned subsidiary Solar Capital Luxembourg I S.a.r.l.
- (6) Solar Capital Ltd. s investments in ProSieben Sat. 1 Media AG are held through its wholly-owned subsidiary Solar Capital Luxembourg I S.a.r.l.
- (7) Coupon is payable in cash and/or in kind (PIK).
- (8) Includes an unfunded commitment of \$6,000.
- (9) Solar Capital Ltd. has an unfunded commitment of \$2,879.
- (10) Denotes a Control Investment. Control Investments are defined in the 1940 Act as investments in those companies that the Company is deemed to Control. Generally, under the Investment Company Act of 1940, as amended (the 1940 Act), the Company is deemed to Control a company in which it has invested if it owns 25% or more of the voting securities of such company or has greater than 50% representation on its board.
- (11) Denotes an Affiliate Investment. Affiliate Investments are investments in those companies that are Affiliated Companies of the Company, as defined in the 1940 Act, which are not Control Investments. The Company is deemed to be an Affiliate of a company in which it has invested if it owns 5% or more but less than 25% of the voting securities of such company.

- (12) Solar Capital Ltd. s investment in Ark Real Estate Partners LP is held through its taxable subsidiary SLRC ADI Corp.
- (13) SODO Corp. and SOCAY Corp. own equity interests that represent a majority of the equity ownership in Aviator Cap SII, LLC and USAW 767. Solar Capital Ltd. s investments in SODO Corp. and SOCAY Corp. each include a one dollar investment in common shares.
- (14) Founders Shares.
- (15) Contingent Founders Shares.
- (16) Includes an unfunded commitment of \$15,600 Canadian Dollars or \$15,313 U.S Dollars as of December 31, 2011.
- (17) Indicates an investment held by Solar Capital Ltd. through its wholly-owned subsidiary Solar Capital Funding II LLC. Such investments are pledged as collateral under the Senior Secured Loan Facility (see Note 6 to the consolidated financial statements) and are not generally available to the creditors of Solar Capital Ltd. Unless otherwise noted, as of December 31, 2011, all other investments were pledged as collateral for the Senior Secured Revolving Credit Facility and the Term Loan (see Note 6 to the consolidated financial statements).
- (18) Indicates an investment partially held by Solar Capital Ltd. through its wholly-owned subsidiary Solar Capital Funding II LLC. (See note 17 above for further explanation.) Par amounts held through Solar Capital Funding II LLC include: Asurion \$14,224; Fulton Holding Corp. \$18,000; Interactive Health Solutions, Inc. \$10,236; Roundy s Supermarkets Inc. \$10,000; Transplace Texas, LP \$18,800; ViaWest Inc. \$15,239; Vision Holding Corp \$13,883; Earthbound \$23,500; Midcap Financial Intermediate Holdings, LLC \$23,500; and Rug Doctor L.P. \$9,515. Remaining par balances are held directly by Solar Capital Ltd.
- (19) Includes an unfunded commitment of \$1,250.
- (20) Investment is on non-accrual status.
- (21) Indicates assets that the Company believes do not represent qualifying assets under Section 55(a) of the Investment Company Act of 1940, as amended. Qualifying assets must represent at least 70% of the Company s total assets at the time of acquisition of any additional non-qualifying assets.
- (22) Includes PIK payable on \$12,466 of par at 4.50% PIK, \$14,405 of par at 5.25% PIK, \$14,839 of par at 8.00% PIK, and \$9,515 of par at 3.50% PIK. See notes to consolidated financial statements.

F-46

SOLAR CAPITAL LTD.

CONSOLIDATED SCHEDULE OF INVESTMENTS (continued)

December 31, 2011

	Percentage of Total
	Investments (at fair value) as
Industry Classification	of December 31, 2011
Beverage, Food & Tobacco	16%
Insurance	10%
Banking	10%
Personal, Food & Misc. Services	8%
Leisure, Amusement, Entertainment	7%
Healthcare, Education & Childcare	5%
Farming & Agriculture	5%
Grocery	5%
Retail Stores	4%
Diversified/Conglomerate Service	4%
Personal & Nondurable Consumer Products	4%
Aerospace & Defense	4%
Buildings & Real Estate	3%
Cargo Transport	2%
Hotels, Motels, Inns and Gaming	2%
Machinery	2%
Personal Transportation	2%
Mining, Steel, Iron & Nonprecious Metals	1%
Textiles & Leather	1%
Broadcasting & Entertainment	1%
Electronics	1%
Telecommunications	1%
Finance	1%
Home, Office Furnishing & Durable Consumer Prds	1%
	100%

See notes to consolidated financial statements.

F-47

SOLAR CAPITAL LTD.

NOTES TO CONSOLIDATED FINANCIAL STATEMENTS

March 31, 2012

(in thousands, except shares)

(unaudited)

Note 1. Organization

Solar Capital Ltd. (Solar Capital or the Company), a Maryland corporation formed in November 2007, is a closed-end, externally managed, non-diversified management investment company that has elected to be treated as a business development company (BDC) under the Investment Company Act of 1940, as amended (the 1940 Act). In addition, for tax purposes the Company has elected to be treated as a regulated investment company (RIC) under Subchapter M of the Internal Revenue Code of 1986, as amended (the Code). In February 2010, Solar Capital Ltd. completed its initial public offering.

The Company s investment objective is to generate both current income and capital appreciation through debt and equity investments. The Company invests primarily in middle-market companies in the form of mezzanine and senior secured loans, each of which may include an equity component, and, to a lesser extent, by making direct equity investments in such companies.

Note 2. Significant Accounting Policies

Basis of Presentation The accompanying consolidated financial statements have been prepared on the accrual basis of accounting in conformity with accounting principles generally accepted in the United States of America (GAAP), and include the accounts of the Company and its wholly-owned subsidiaries, Solar Capital Luxembourg I S.a.r.l., which was incorporated under the laws of the Grand Duchy of Luxembourg on April 26, 2007, and Solar Capital Funding II LLC (SC Funding), a Delaware limited liability company formed on December 8, 2010. The consolidated financial statements reflect all adjustments and reclassifications which, in the opinion of management, are necessary for the fair presentation of the results of the operations and financial condition for the years presented. All significant intercompany balances and transactions have been eliminated.

Interim financial statements are prepared in accordance with GAAP for interim financial information and pursuant to the requirements for reporting on Form 10-Q and Articles 6 or 10 of Regulation S-X. Accordingly, they do not include all of the information and notes required by GAAP for annual financial statements. In the opinion of management, all adjustments, consisting solely of normal recurring accruals considered necessary for the fair presentation of financial statements for the interim period, have been included. The current period s results of operations will not necessarily be indicative of results that ultimately may be achieved for the fiscal year ending December 31, 2012.

Investments The Company applies fair value accounting in accordance with GAAP. Securities transactions are accounted for on trade date. Securities for which market quotations are readily available on an exchange are valued at such price as of the closing price on the valuation date. The Company may also obtain quotes with respect to certain of its investments from pricing services or brokers or dealers in order to value assets. When doing so, the Company determines whether the quote obtained is sufficient according to GAAP to determine the fair value of the security. If determined adequate, the Company uses the quote obtained.

F-48

SOLAR CAPITAL LTD.

NOTES TO CONSOLIDATED FINANCIAL STATEMENTS

March 31, 2012

(in thousands, except shares)

(unaudited)

Securities for which reliable market quotations are not readily available or for which the pricing source does not provide a valuation or methodology or provides a valuation or methodology that, in the judgment of the Company s investment adviser or Board of Directors (the Board), does not represent fair value, shall each be valued as follows:

- 1) The quarterly valuation process begins with each portfolio company or investment being initially valued by the investment professionals responsible for the portfolio investment;
- 2) Preliminary valuation conclusions are then documented and discussed with senior management;
- 3) Third-party valuation firms are engaged by, or on behalf of, the Board to conduct independent appraisals and review management s preliminary valuations and make their own independent assessment, for all material assets; and
- 4) The Board discusses valuations and determines the fair value of each investment in the portfolio in good faith based on the input of our investment adviser (note 4) and, where appropriate, the respective independent valuation firms.

Valuation methods, among other measures and as applicable, may include comparisons of financial ratios of the portfolio companies that issued such private equity securities to peer companies that are public, the nature and realizable value of any collateral, the portfolio company s ability to make payments and its earnings and discounted cash flows, the markets in which the portfolio company does business, and other relevant factors.

When an external event such as a purchase transaction, public offering or subsequent equity sale occurs, the Company will consider the pricing indicated by the external event to corroborate the private equity valuation. Due to the inherent uncertainty of determining the fair value of investments that do not have a readily available market value, the fair value of the investments may differ significantly from the values that would have been used had a readily available market value existed for such investments, and the differences could be material.

Investments of sufficient credit quality purchased within 60 days of maturity are valued at cost plus accreted discount, or minus amortized premium, which approximates fair value.

Cash and Cash Equivalents Cash and cash equivalents include investments in money market accounts or investments with original maturities of three months or less.

Revenue Recognition The Company s revenue recognition policies are as follows:

Sales: Gains or losses on the sale of investments are calculated by using the specific identification method.

Interest Income: Interest income, adjusted for amortization of premium and accretion of discount, is recorded on an accrual basis. Origination, closing and/or commitment fees associated with investments in portfolio companies are accreted into interest income over the respective terms of the applicable loans. Upon the prepayment of a loan or debt security, any prepayment penalties and unamortized loan origination, closing and

commitment fees are recorded as part of interest income. The Company has loans in its portfolio that contain a payment-in-kind (PIK) provision. PIK interest is accrued at the contractual rates and added to the loan principal on the reset dates.

F-49

SOLAR CAPITAL LTD.

NOTES TO CONSOLIDATED FINANCIAL STATEMENTS

March 31, 2012

(in thousands, except shares)

(unaudited)

Dividend Income: Dividend income on preferred equity securities is recorded as dividend income on an accrual basis to the extent that such amounts are payable by the portfolio company and are expected to be collected. Dividend income on common equity securities is recorded on the record date for private portfolio companies or on the ex-dividend date for publicly traded portfolio companies.

Non-accrual: Loans are placed on non-accrual status when principal or interest payments are past due 30 days or more or when there is reasonable doubt that principal or interest will be collected. Accrued interest is generally reversed when a loan is placed on non-accrual status. Interest payments received on non-accrual loans may be recognized as income or applied to principal depending upon management s judgment. Non-accrual loans are restored to accrual status when past due principal and interest is paid and, in management s judgment, are likely to remain current

Fee Revenue Receivable Fee revenue receivable consists of premium payments owed to the Company at the maturity of certain loans. The premium payments are recorded as a receivable at the inception of the loan and are accreted into interest income over the respective terms of the applicable loans.

Deferred Fee Revenue Deferred fee revenue represents the unearned portion of premium payments owed to the Company at the maturity of certain loans.

U.S. Federal Income Taxes The Company has elected to be treated as a RIC under subchapter M of the Code and operates in a manner so as to qualify for the tax treatment applicable to RICs. In order to qualify as a RIC, among other things, the Company is required to timely distribute to its stockholders at least 90% of investment company taxable income, as defined by the Code, for each year. Depending on the level of taxable income earned in a given tax year, we may choose to carry forward taxable income in excess of current year dividend distributions into the next tax year and pay a 4% excise tax on such income, as required. To the extent that the Company determines that its estimated current year annual taxable income will be in excess of estimated current year dividend distributions, the Company accrues excise tax, if any, on estimated excess taxable income as taxable income is earned. For the three months ended March 31, 2012, \$985 was recorded for U.S. Federal excise tax. No Federal excise tax was recorded for the three months ended March 31, 2011.

Although the Company files federal and state tax returns, its major tax jurisdiction is federal. The Company s inception-to-date federal tax years remain subject to examination by the Internal Revenue Service. The Company is also subject to taxes in Luxembourg, through Solar Capital Luxembourg I S.a.r.l., a wholly-owned subsidiary. Under the laws of Luxembourg, the Company pays a corporate income tax and a municipal business tax on its subsidiary s taxable income.

The Company has formed and used certain taxable subsidiaries to be taxed as a corporation for federal income tax purposes. These taxable subsidiaries allow the Company to hold portfolio companies organized as pass-through entities and still satisfy certain RIC income requirements. The Company does not consolidate the taxable subsidiaries for income tax purposes but recognizes the results of these subsidiaries for financial reporting purposes.

The Company evaluates tax positions taken or expected to be taken in the course of preparing its financial statements to determine whether the tax positions are more-likely-than-not of being sustained by the applicable tax authority. Tax positions not deemed to meet the more-likely-than-not threshold are reversed and recorded

SOLAR CAPITAL LTD.

NOTES TO CONSOLIDATED FINANCIAL STATEMENTS

March 31, 2012

(in thousands, except shares)

(unaudited)

as a tax benefit or expense in the current year. All penalties and interest associated with income taxes are included in income tax expense. Conclusions regarding tax positions are subject to review and may be adjusted at a later date based on factors including, but not limited to, on-going analyses of tax laws, regulations and interpretations thereof. The Company did not have any uncertain tax positions that met the recognition or measurement criteria of ASC 740-10-25 nor did it have any unrecognized tax benefits as of the periods presented herein.

Capital Accounts Certain capital accounts including under (over) distributed net investment income, accumulated net realized gain or loss, net unrealized depreciation, and paid-in capital in excess of par, are adjusted, at least annually, for permanent differences between book and tax. In addition, the character of income and gains to be distributed is determined in accordance with income tax regulations that may differ from GAAP.

Dividends Dividends and distributions to common stockholders are recorded on the ex-dividend date. Quarterly dividend payments are determined by the Board and are generally based upon taxable earnings estimated by management. Net realized capital gains, if any, are distributed at least annually, although we may decide to retain such capital gains for investment. We have adopted a dividend reinvestment plan that provides for reinvestment of any distributions we declare in cash on behalf of our stockholders, unless a stockholder elects to receive cash. As a result, if our Board authorizes, and we declare, a cash dividend, then our stockholders who have not opted out of our dividend reinvestment plan will have their cash dividends automatically reinvested in additional shares of our common stock, rather than receiving the cash dividend. While we generally use newly issued shares to implement the plan (especially if our shares are trading at a premium to net asset value), we may purchase shares in the open market in connection with our obligations under the plan. In particular, if our shares are trading at a significant enough discount to net asset value and we are otherwise permitted under applicable law to purchase such shares, we intend to purchase shares in the open market in connection with our obligations under our dividend reinvestment plan.

Foreign Currency Translation The accounting records of the Company are maintained in U.S. dollars. Foreign currency amounts are translated into U.S. dollars on the following basis:

- (i) Market value of investment securities, other assets and liabilities at the current rates of exchange.
- (ii) Purchase and sales of investment securities, income and expenses at the rates of exchange prevailing on the respective date of such transactions.

The Company does not isolate that portion of realized and unrealized gains or losses on investments that result from changes in market prices of investments from those that result from fluctuations in foreign exchange rates. Net realized foreign currency gains or losses arise from sales or repayments of foreign denominated investments (recorded in realized gain/loss on investments), maturities or terminations of foreign currency derivatives (recorded in realized gain/loss on derivatives), repayments of foreign denominated liabilities and other transactional gain or loss resulting from fluctuations in foreign exchange rates on amounts received or paid (recorded in realized gain/loss on foreign exchange). Net unrealized foreign exchange gains and losses arise from valuation changes in foreign denominated assets and liabilities, resulting from changes in exchange rates, including unrealized foreign exchange gains and losses on investments (recorded in unrealized gain/loss on investments), foreign currency derivatives (recorded in unrealized gain/loss on derivatives), and all other assets and liabilities (recorded in unrealized gain/loss on foreign exchange).

F-51

SOLAR CAPITAL LTD.

NOTES TO CONSOLIDATED FINANCIAL STATEMENTS

March 31, 2012

(in thousands, except shares)

(unaudited)

The Company s investments in foreign securities may involve certain risks such as foreign exchange restrictions, expropriation, taxation or other political, social or economic risks, all of which could affect the market and/or credit risk of the investment. In addition, changes in the relationship of foreign currencies to the U.S. dollar can significantly affect the value of these investments and therefore the earnings of the Company.

Derivative Instruments and Hedging Activity The Company recognizes derivatives as either assets or liabilities at fair value on its Consolidated Statements of Assets and Liabilities with valuation changes recorded as realized or unrealized gains and losses. The Company currently does not have any formally documented hedges that qualify for hedge accounting treatment.

The Company uses foreign exchange forward contracts and/or borrowings on its multicurrency revolving credit facility to economically hedge its foreign currency risks. Changes in the values of the Company s foreign denominated assets are recorded in current earnings as realized and unrealized gains and losses (see above); likewise, realized and unrealized gains and losses from derivatives and foreign denominated debt are also recorded in current earnings. The fair value of foreign exchange forward contracts is determined by recognizing the difference between the contract exchange rate and the current market exchange rate. Fluctuations in market values of assets and liabilities denominated in the same foreign currency offset in earnings, providing a natural foreign currency hedge.

The Company uses interest rate caps to create a synthetic ceiling on its borrowing rates. An interest rate cap is a derivative in which the buyer receives payments at the end of each period in which the interest rate exceeds an agreed strike price. Interest payments on the Company s credit facilities are primarily LIBOR based. By purchasing caps on LIBOR, if LIBOR exceeds the strike price, the Company will pay a higher interest rate on its credit facilities but receive an offsetting payment from the cap counterparty on the notional amount above the strike price. Caps have an initial cost. The fair value of interest rate caps is determined using option pricing models that use readily available market inputs.

Deferred Offering Costs Offering costs consist of fees paid in relation to legal, accounting, regulatory and printing work completed in connection with offerings of the Company s common stock or debt.

Receivable for Investments Sold Receivable for investments sold represents a receivable for investments that have been sold but the proceeds have not been received.

Payable for Investments Purchased Payable for investments purchased represents a liability for investments that have been purchased but the proceeds have not been paid and any unfunded loan commitments.

Deferred Credit Facility Costs Deferred credit facility costs are amortized over the life of the related credit facility.

Use of Estimates in the Preparation of Financial Statements The preparation of consolidated financial statements in conformity with GAAP requires management to make estimates and assumptions that affect the reported amount of assets and liabilities at the date of the financial statements and the reported amounts of income and expenses during the reported period. Changes in the economic environment, financial markets and any other parameters used in determining these estimates could cause actual results to differ materially.

SOLAR CAPITAL LTD.

NOTES TO CONSOLIDATED FINANCIAL STATEMENTS

March 31, 2012

(in thousands, except shares)

(unaudited)

Subsequent Events Evaluation The Company has evaluated the need for disclosures and/or adjustments resulting from subsequent events through the date the financial statements were issued and determined that none are required, except for the following.

Subsequent to March 31, 2012, DSW Group Inc. (DSW), the Company's largest investment, completed its recapitalization. In April 2012, Solar Capital and other Holdco note holders exchanged their PIK notes for preferred and common equity of DSW. The preferred equity has a dividend rate and liquidation preference consistent with the notes. In addition, Holdco note holders received a majority of DSW's common equity, control of the board, and will have control over significant corporate actions including refinancing and exit alternatives. The Company does not believe that the valuation of the new assets would have differed materially from the valuation of the asset held at March 31, 2012, had this event occurred prior to the end of the quarter.

Note 3. Investments

Investments consisted of the following as of March 31, 2012 and December 31, 2011:

	March :	31, 2012	December 31, 2011			
	Cost	Fair Value	Cost	Fair Value		
Bank Debt/Senior Secured Loans	\$ 418,536	\$ 407,922	\$ 426,201	\$ 412,396		
Subordinated Debt/Corporate Notes	572,388	528,341	604,157	546,859		
Preferred Equity	15,433	15,133	15,107	14,664		
Common Equity/Partnership						
Interests/Warrants	90,854	57,119	107,108	71,124		
Total	\$ 1,097,211	\$ 1,008,515	\$ 1,152,573	\$ 1,045,043		

As of March 31, 2012 and December 31, 2011, the Company had one non-accrual asset with a total market value of \$4,375 and \$5,875, respectively.

Note 4. Agreements

Solar Capital has an Investment Advisory and Management Agreement with Solar Capital Partners, LLC (the Investment Adviser), under which the Investment Adviser will manage the day-to-day operations of, and provide investment advisory services to, Solar Capital. For providing these services, the Investment Adviser receives a fee from Solar Capital, consisting of two components a base management fee and an incentive fee. The base management fee is determined by taking the average value of Solar Capital s gross assets at the end of the two most recently completed calendar quarters calculated at an annual rate of 2.00%. The incentive fee has two parts, as follows: one part is calculated and payable quarterly in arrears based on Solar Capital s pre-incentive fee net investment income for the immediately preceding calendar quarter. For this purpose, pre-incentive fee net investment income means interest income, dividend income and any other income (including any other fees (other than fees for providing managerial assistance), such as commitment, origination, structuring, diligence and consulting fees or other fees that we receive from portfolio companies) accrued during the calendar quarter, minus Solar Capital s operating expenses for the quarter (including the base management fee, any expenses payable under the Administration Agreement, and any interest expense and dividends paid on

F-53

SOLAR CAPITAL LTD.

NOTES TO CONSOLIDATED FINANCIAL STATEMENTS

March 31, 2012

(in thousands, except shares)

(unaudited)

any issued and outstanding preferred stock, but excluding the incentive fee). Pre-incentive fee net investment income does not include any realized capital gains computed net of all realized capital losses and unrealized capital depreciation. Pre-incentive fee net investment income, expressed as a rate of return on the value of Solar Capital s net assets at the end of the immediately preceding calendar quarter, is compared to the hurdle rate of 1.75% per quarter (7% annualized). Our net investment income used to calculate this part of the incentive fee is also included in the amount of our gross assets used to calculate the 2% base management fee. Solar Capital pays the Investment Adviser an incentive fee with respect to Solar Capital s pre-incentive fee net investment income in each calendar quarter as follows: (1) no incentive fee in any calendar quarter in which Solar Capital s pre-incentive fee net investment income does not exceed the hurdle rate; (2) 100% of Solar Capital s pre-incentive fee net investment income with respect to that portion of such pre-incentive fee net investment income, if any, that exceeds the hurdle rate but is less than 2.1875% in any calendar quarter; and (3) 20% of the amount of Solar Capital s pre-incentive fee net investment income, if any, that exceeds 2.1875% in any calendar quarter. These calculations are appropriately pro-rated for any period of less than three months and adjusted for any share issuances or repurchases during the relevant quarter. The second part of the incentive fee is determined and payable in arrears as of the end of each calendar year (or upon termination of the Investment Advisory and Management Agreement, as of the termination date), commencing on February 12, 2007, and will equal 20% of Solar Capital s cumulative realized capital gains less cumulative realized capital losses, unrealized capital depreciation (unrealized depreciation on a gross investment-by-investment basis at the end of each calendar year) and all capital gains upon which prior performance-based capital gains incentive fee payments were previously made to the adviser. For financial statement purposes, the second part of the incentive fee is accrued based upon 20% of cumulative net realized and unrealized capital appreciation. No accrual was required for the three months ended March 31, 2012 or for the year ended December 31, 2011.

Solar Capital has also entered into an Administration Agreement with Solar Capital Management, LLC (the Administrator) under which the Administrator provides administrative services for Solar Capital. For providing these services, facilities and personnel, Solar Capital reimburses the Administrator for Solar Capital s allocable portion of overhead and other expenses incurred by the Administrator in performing its obligations under the Administration Agreement, including rent. The Administrator will also provide, on Solar Capital s behalf, managerial assistance to those portfolio companies to which Solar Capital is required to provide such assistance.

F-54

SOLAR CAPITAL LTD.

NOTES TO CONSOLIDATED FINANCIAL STATEMENTS

March 31, 2012

(in thousands, except shares)

(unaudited)

Note 5. Derivatives

The Company is exposed to interest rate risk both as a lender and a borrower. The Company s borrowing facilities and term loan bear interest at a floating rate, which means that rising interest rates would increase our cost of borrowing. To partially mitigate this risk, in 2011, the Company purchased two interest rate cap contracts, which effectively limit the interest rate payable on \$150 million of LIBOR based borrowings. The following table highlights the outstanding interest rate caps:

		Notional			Marc		, 2012 realized	Decem		31, 2011 realized	
Index Rate	Cap Rate	Amount	Expiration	Cost	Fair Value	e Dej	oreciation	Fair Value	e Dej	oreciation	Counterparty
3 Month Libor	1.0%	\$ 100,000	1/13/2014	\$ 1,950	\$ 117	\$	(1,833)	\$ 279	\$	(1,671)	Wells Fargo
3 Month Libor	1.0%	50,000	5/4/2014	988	95		(893)	190		(798)	Wells Fargo
		\$ 150,000		\$ 2,938	\$ 212	\$	(2,726)	\$ 469	\$	(2,469)	

The Company is also exposed to foreign exchange risk through its investments denominated in foreign currencies. The Company mitigates this risk through the use of foreign currency forward contracts. As an investment company, all changes in the fair value of assets, including changes caused by foreign currency fluctuation, flow through current earnings. The forward contracts serve as an economic hedge with their realized and unrealized gains and losses also recorded in current earnings. During the quarter ended March 31, 2012, we entered into 28 foreign currency forward contracts with durations of 1 month with average U.S. dollar notional amounts of \$15,774. During the year ended December 31, 2011, we entered into 80 foreign currency forward contracts with durations of 1 month with average U.S. dollar notional amounts of \$30,697.

As of March 31, 2012, there were three open forward foreign currency contracts denominated in Euro, British Pounds and Canadian Dollar, all of which terminated on April 11, 2012. As of December 31, 2011, there were two open forward foreign currency contracts denominated in Euro and British Pounds, both of which terminated on January 10, 2012. At March 31, 2012 and December 31, 2011, there was no fixed collateral held by counterparties for the open contracts and no credit-related contingent features associated with any of the open forward contracts. The contract details are as follows:

SOLD	Foreign Currency	M USD Value	arch 31, 201 Unrealiz appreciat (depreciat	ed ion	Foreign Currency	Dec	ember 31, 20 Unrealized appreciation (depreciation)	d on
EUR	16,893	\$ 22,531	\$ (4.	55) Wells Fargo	966	\$ 1,295	\$ 4	4 SunTrust Bank
GBP	20,837	33,329	(6	25) SunTrust Bank	12,989	20,307	130	SunTrust Bank
CAD	18,826	18,874	;	82 SunTrust Bank				
Total Sold		\$ 74,734	\$ (9	98)		\$ 21,602	\$ 180	0

The Company had no derivatives designated as hedging instruments at March 31, 2012 or December 31, 2011.

F-55

SOLAR CAPITAL LTD.

NOTES TO CONSOLIDATED FINANCIAL STATEMENTS

March 31, 2012

(in thousands, except shares)

(unaudited)

The following tables show the fair value and effect of the derivative instruments on the Consolidated Statements of Assets and Liabilities and the Consolidated Statements of Operations:

Fair Value of Derivative Instruments

		Derivative	e Assets	
	March 31, 2012		December 31, 2011	
		Fair	D. 1	Fair
D : .:	Balance Sheet Location	Value	Balance Sheet Location	Value
Derivatives not designated as hedging				
instruments (a)				
Foreign exchange contracts	Derivative assets	\$ 82	Derivative assets	\$ 180
Interest rate caps	Derivative assets	212	Derivative assets	469
Total derivatives not designated as hedging instruments (a)		\$ 294		\$ 649
Total derivative assets		\$ 294		\$ 649
		.		
	March 31, 2012 Balance Sheet	Fair	Liabilities December 31, 2011 Balance Sheet	Fair
Desired and desired as helder	,		December 31, 2011	Fair Value
Derivatives not designated as hedging instruments (a)	Balance Sheet	Fair	December 31, 2011 Balance Sheet	
	Balance Sheet	Fair	December 31, 2011 Balance Sheet	
instruments (a) Foreign exchange contracts	Balance Sheet Location	Fair Value	December 31, 2011 Balance Sheet Location	Value
instruments (a) Foreign exchange contracts Total derivatives not designated as hedging	Balance Sheet Location	Fair Value \$ 1,080	December 31, 2011 Balance Sheet Location	Value \$
instruments (a) Foreign exchange contracts	Balance Sheet Location	Fair Value	December 31, 2011 Balance Sheet Location	Value

⁽a) See Note 2 for additional information on the Company s purpose for entering into derivatives not designated as hedging instruments and its overall risk management strategy.

F-56

SOLAR CAPITAL LTD.

NOTES TO CONSOLIDATED FINANCIAL STATEMENTS

March 31, 2012

(in thousands, except shares)

(unaudited)

Effect of Derivative Instruments on the Consolidated Statements of Operations

Derivatives not designated as hedging instruments(a)	Location of Gain or (Loss) Recognized in Income on Derivative	Amount of Gain or Income of Three months ended March 31, 2012 (unaudited)	on Derivative Three m Marc	0
Foreign exchange contracts	Realized gain (loss): Derivatives	\$ (944)	\$	(4,363)
Foreign exchange contracts	Unrealized gain (loss): Derivatives	(1,178)		(289)
Interest rate caps	Unrealized gain (loss): Derivatives	(257)		30
Total		\$ (2,379)	\$	(4,622)

Note 6. Borrowing Facilities, Senior Unsecured Notes, and Term Loan

Senior Secured Revolving Credit Facility On January 11, 2008, Solar Capital LLC entered into a \$200 million Senior Secured Revolving Credit Facility (the \$405 Million Facility) with Citigroup Global Markets, Inc. (CGMI), various lenders, and Citibank, N.A., as administrative agent for the lenders. CGMI acted as the sole lead bookrunner and the sole lead arranger for the \$405 Million Facility.

On February 12, 2010, Solar Capital Ltd. amended and restated the \$405 Million Facility, extending the maturity to February 2013 and increasing the total commitments under the facility to \$270 million. Per the amended agreement, borrowings bear interest at a rate per annum equal to the base rate plus 3.25% or the alternate base rate plus 2.25%. The commitment fee on unused balances is 0.375%. Total commitments under the \$405 Million Facility have been increased to \$405 million as a result of the addition of three new lenders on May 12, 2010, June 23, 2010 and December 19, 2011. The \$405 Million Facility may be increased up to \$600 million with additional new lenders or the increase in commitments of current lenders. The \$405 Million Facility contains certain customary affirmative and negative covenants and events of default, including the occurrence of a change of control. In addition, the \$405 Million Facility contains certain financial covenants that among other things, requires the Company to maintain a minimum shareholder s equity and a minimum asset coverage ratio.

Term Loan On September 2, 2010, Solar Capital Ltd. entered into a fully funded \$35 million senior secured term loan (the Term Loan), which matures in September 2013, bears interest at a rate per annum equal to the base rate plus 3.25%, and has terms substantially similar to our existing revolving credit facility. The Term Loan contains certain customary affirmative and negative covenants and events of default, including the occurrence of a change of control. In addition, the Term Loan contains certain financial covenants that among other things, requires the Company to maintain a minimum shareholders—equity and a minimum asset coverage ratio.

Senior Secured Loan Facility On December 17, 2010, Solar Capital Ltd. entered into a \$100 million senior secured credit facility (the \$100 Million Facility) with Wells Fargo Securities LLC, as administrative agent. Solar Capital entered into (i) a Purchase and Sale Agreement (the Purchase and Sale Agreement) with SC

F-57

SOLAR CAPITAL LTD.

NOTES TO CONSOLIDATED FINANCIAL STATEMENTS

March 31, 2012

(in thousands, except shares)

(unaudited)

Funding, pursuant to which Solar Capital will sell to SC Funding certain loans that it has originated or acquired, or will originate or acquire (the Loans) from time to time; (ii) a Loan and Servicing Agreement (the Loan and Servicing Agreement and, together with the Purchase and Sale Agreement, the Agreements) with SC Funding as borrower; and (iii) various supporting documentation. The \$100 Million Facility is secured by all of the assets held by SC Funding. The \$100 Million Facility, among other things, matures on December 17, 2015 and bears interest based on LIBOR plus 2.75%. Under the Agreements, Solar Capital and SC Funding, as applicable, are required to comply with various covenants, reporting requirements and other customary requirements for similar credit facilities. The Purchase and Sale Agreement includes usual and customary events of default for credit facilities of this nature.

The weighted average annualized interest cost for all borrowings for the three months ended March 31, 2012 and 2011 was 3.85% and 3.58%, respectively. These costs are exclusive of commitment fees and for other prepaid expenses related to establishing the \$405 million Credit Facility, the \$100 million Credit Facility and the Term Loan (collectively the Credit Facilities.) This weighted average annualized interest cost reflects the average interest cost for all outstanding borrowings. For the three months ended March 31, 2012 and 2011, average debt outstanding was \$183,958 and \$126,318, respectively. The maximum amounts borrowed on the Credit Facilities during the three months ended March 31, 2012 and 2011 was \$236,879 and \$435,000, respectively. There was \$163,643 drawn on the Credit Facilities as of March 31, 2012 and \$236,355 as of December 31, 2011. At March 31, 2012 and December 31, 2011, the Company was in compliance with all financial and operational covenants required by the Credit Facilities.

Note 7. Fair Value

Fair value is defined as the price that would be received to sell an asset or paid to transfer a liability in an orderly transaction between market participants at the measurement date. GAAP establishes a framework for measuring fair value that includes a hierarchy used to classify the inputs used in measuring fair value. The hierarchy prioritizes the inputs to valuation techniques used to measure fair value into three levels. The level in the fair value hierarchy within which the fair value measurement falls is determined based on the lowest level input that is significant to the fair value measurement. The levels of the fair value hierarchy are as follows:

GAAP fair value measurement guidance classifies the inputs used to measure these fair values into the following hierarchy:

Level 1. Financial assets and liabilities whose values are based on unadjusted quoted prices for identical assets or liabilities in an active market that the Company has the ability to access (examples include active exchange-traded equity securities, exchange-traded derivatives, and most U.S. Government and agency securities).

Level 2. Financial assets and liabilities whose values are based on quoted prices in markets that are not active or model inputs that are observable either directly or indirectly for substantially the full term of the asset or liability. Level 2 inputs include the following:

- a) Quoted prices for similar assets or liabilities in active markets;
- Quoted prices for identical or similar assets or liabilities in non-active markets (examples include corporate and municipal bonds, which trade infrequently);

F-58

SOLAR CAPITAL LTD.

NOTES TO CONSOLIDATED FINANCIAL STATEMENTS

March 31, 2012

(in thousands, except shares)

(unaudited)

- c) Pricing models whose inputs are observable for substantially the full term of the asset or liability (examples include most over-the-counter derivatives, including foreign exchange forward contracts); and
- d) Pricing models whose inputs are derived principally from or corroborated by observable market data through correlation or other means for substantially the full term of the asset or liability.

Level 3. Financial assets and liabilities whose values are based on prices or valuation techniques that require inputs that are both unobservable and significant to the overall fair value measurement. These inputs reflect management s own assumptions about the assumptions a market participant would use in pricing the asset or liability (examples include certain of our private debt and equity investments) and long-dated or complex derivatives (including certain equity and currency derivatives).

When the inputs used to measure fair value fall within different levels of the hierarchy, the level within which the fair value measurement is categorized is based on the lowest level input that is significant to the fair value measurement in its entirety. For example, a Level 3 fair value measurement may include inputs that are observable (Levels 1 and 2) and unobservable (Level 3). Therefore gains and losses for such assets and liabilities categorized within the Level 3 table below may include changes in fair value that are attributable to both observable inputs (Levels 1 and 2) and unobservable inputs (Level 3). Further, it should be noted that the following tables do not take into consideration the effect of offsetting Levels 1 and 2 financial instruments entered into by the Company that economically hedge certain exposures to the Level 3 positions.

A review of fair value hierarchy classifications is conducted on a quarterly basis. Changes in the observability of valuation inputs may result in a reclassification for certain financial assets or liabilities. Reclassifications impacting Level 3 of the fair value hierarchy are reported as transfers in/out of the Level 3 category as of the beginning of the quarter in which the reclassifications occur.

The following table presents the balances of assets and liabilities measured at fair value on a recurring basis, as of March 31, 2012 and December 31, 2011:

Fair Value Measurements

As of March 31, 2012

	Level 1	Level 2	Level 3	Total
Assets:				
Bank Debt/Senior Secured Loans		47,810	360,112	407,922
Subordinated Debt / Corporate Notes		27,731	500,610	528,341
Preferred Equity			15,133	15,133
Common Equity / Partnership Interests / Warrants	10,120		46,999	57,119
Derivative assets - interest rate cap		212		212
Derivative assets - forward contracts		82		82
Liabilities:				
Derivative liabilities - forward contracts		1,080		1,080

F-59

SOLAR CAPITAL LTD.

NOTES TO CONSOLIDATED FINANCIAL STATEMENTS

March 31, 2012

(in thousands, except shares)

(unaudited)

Fair Value Measurements

As of December 31, 2011

	Level 1	Level 2	Level 3	Total
Assets:				
Bank Debt/Senior Secured Loans	\$	\$ 46,377	\$ 366,019	\$ 412,396
Subordinated Debt / Corporate Notes		10,508	536,351	546,859
Preferred Equity			14,664	14,664
Common Equity / Partnership Interests / Warrants	11,460		59,664	71,124
Derivative assets - interest rate cap		469		469
Derivative assets - forward contracts		180		180

The following table provides a summary of the changes in fair value of Level 3 assets and liabilities for the three months ended March 31, 2012 and the year ended December 31, 2011, as well as the portion of gains or losses included in income attributable to unrealized gains or losses related to those assets and liabilities still held at March 31, 2012 and December 31, 2011:

Fair Value Measurements Using Level 3 Inputs

As of March 31, 2012

	Bank Debt/ Senior Secured Loans	Subordinated Debt/ Corporate Notes	Preferred Equity	Common Equity/ Partnership Interests/ Warrants
Fair value, January 1, 2012	\$ 366.019	\$ 536,351	\$ 14.664	\$ 59,664